

Biol. Rev. (2010), **85**, pp. 55–110. doi:10.1111/j.1469-185X.2009.00094.x

The origin and early evolution of dinosaurs

Max C. Langer^{1*}, Martin D. Ezcurra², Jonathas S. Bittencourt¹ and Fernando E. Novas^{2,3}

(Received 28 November 2008; revised 09 July 2009; accepted 14 July 2009)

ABSTRACT

The oldest unequivocal records of Dinosauria were unearthed from Late Triassic rocks (approximately 230 Ma) accumulated over extensional rift basins in southwestern Pangea. The better known of these are Herrerasaurus ischigualastensis, Pisanosaurus mertii, Eoraptor lunensis, and Panphagia protos from the Ischigualasto Formation, Argentina, and Staurikosaurus pricei and Saturnalia tupiniquim from the Santa Maria Formation, Brazil. No uncontroversial dinosaur body fossils are known from older strata, but the Middle Triassic origin of the lineage may be inferred from both the footprint record and its sister-group relation to Ladinian basal dinosauromorphs. These include the typical Marasuchus lilloensis, more basal forms such as Lagerpeton and Dromomeron, as well as silesaurids: a possibly monophyletic group composed of Mid-Late Triassic forms that may represent immediate sister taxa to dinosaurs. The first phylogenetic definition to fit the current understanding of Dinosauria as a node-based taxon solely composed of mutually exclusive Saurischia and Ornithischia was given as "all descendants of the most recent common ancestor of birds and Triceratops". Recent cladistic analyses of early dinosaurs agree that Pisanosaurus mertii is a basal ornithischian; that Herrerasaurus ischigualastensis and Staurikosaurus pricei belong in a monophyletic Herrerasauridae; that herrerasaurids, Eoraptor lunensis, and Guaibasaurus candelariensis are saurischians; that Saurischia includes two main groups, Sauropodomorpha and Theropoda; and that Saturnalia tupiniquim is a basal member of the sauropodomorph lineage. On the contrary, several aspects of basal dinosaur phylogeny remain controversial, including the position of herrerasaurids, E. lunensis, and G. candelariensis as basal theropods or basal saurischians, and the affinity and/or validity of more fragmentary taxa such as Agnosphitys cromhallensis, Alwalkeria maleriensis, Chindesaurus bryansmalli, Saltopus elginensis, and Spondylosoma absconditum. The identification of dinosaur apomorphies is jeopardized by the incompleteness of skeletal remains attributed to most basal dinosauromorphs, the skulls and forelimbs of which are particularly poorly known. Nonetheless, Dinosauria can be diagnosed by a suite of derived traits, most of which are related to the anatomy of the pelvic girdle and limb. Some of these are connected to the acquisition of a fully erect bipedal gait, which has been traditionally suggested to represent a key adaptation that allowed, or even promoted, dinosaur radiation during Late Triassic times. Yet, contrary to the classical "competitive" models, dinosaurs did not gradually replace other terrestrial tetrapods over the Late Triassic. In fact, the radiation of the group comprises at least three landmark moments, separated by controversial (Carnian-Norian, Triassic-Jurassic) extinction events. These are mainly characterized by early diversification in Carnian times, a Norian increase in diversity and (especially) abundance, and the occupation of new niches from the Early Jurassic onwards. Dinosaurs arose from fully bipedal ancestors, the diet of which may have been carnivorous or omnivorous. Whereas the oldest dinosaurs were geographically restricted to south Pangea, including rare ornithischians and more abundant basal members of the saurischian lineage, the group achieved a nearly global distribution by the latest Triassic, especially with the radiation of saurischian groups such as "prosauropods" and coelophysoids.

Key words: Dinosauria, Dinosauromorpha, Triassic, phylogeny, evolution, biogeography, Herrerasauria.

¹ Departamento de Biologia, FFCLRP, Universidade de São Paulo; Av. Bandeirantes 3900, Ribeirão Preto-SP, Brazil

²Laboratorio de Anatomia Comparada y Evolución de los Vertebrados, Museo Argentino de Ciencias Naturales "Bernardino Rivadavia", Avda. Angel Gallardo 470, Cdad. de Buenos Aires, Argentina

³ CONICET (Consejo Nacional de Investigaciones Científicas y Técnicas); Avda. Rivadavia 1917 - Cdad. de Buenos Aires, Argentina

^{*} Address for correspondence: Departamento de Biologia, Faculdade de Filosofia, Ciências e Letras de Ribeirão Preto, Universidade de São Paulo; Av. Bandeirantes 3900, 14040-901, Ribeirão Preto-SP, Brazil (Tel: +55 16 3602 3844; Fax: +55 16 3602 4886; E-mail: mclanger@ffclrp.usp.br)

CONTENTS

I.	Introduction	56
	(1) Historical background on early dinosaurs	56
	(2) The dinosauromorph radiation	
II.	Phylogeny and Systematics	59
	(1) What makes a dinosaur?	60
	(2) Phylogenetic definitions: naming early dinosaurs	65
III.	Dinosaur "Trail Blazers" in Space, Time, and Evolutionary Context	67
	(1) The oldest dinosaurs and the rocks that contain them	67
	(2) The evolutionary tree of early dinosaurs	71
	(3) Geographical distribution of basal dinosaurs	75
IV.	Ecology of the Dinosaur Radiation	77
	(1) The Triassic scene	77
	(2) Lucky break?	78
	(3) Of legs and teeth: insights on the palaeobiology of early dinosaurs	82
V.	Outcomes of a Radiation	84
	(1) Early ornithischian evolution	84
	(2) Early sauropodomorph evolution	87
	(3) Early theropod evolution	90
VI.	Conclusions	93
VII.	Acknowledgements	94
	Appendix 1. Institutional Abbreviations	94
IX.	References	94

I. INTRODUCTION

Dinosaurs originated in the Triassic period, and the Late Triassic represents the first 30 of the 165 million years of their "non-avian" history on Earth. Yet, of the 500-700 "well established" dinosaur genera (Wang & Dodson, 2006; Olshevsky, 2007), only about 30 (approximately 5%) were excavated from Triassic rocks, and the diversity/diversification of the group is mainly concentrated in the Jurassic (Rauhut, 2005b; Lloyd et al., 2008) and/or Cretaceous (Wang & Dodson, 2006) periods. This is especially the case if one accepts the inference of Wang & Dodson (2006) that the Late Triassic represents the best sampled subperiod of the entire Mesozoic in terms of documented dinosaur diversity. Indeed, dinosaurs are rare in most Triassic fossil assemblages in which they occur, although by the end of the period they were already dominant members of various palaeocommunities.

Triassic dinosaurs were mostly bipedal, and not exceptionally large. The basal-most forms were probably omnivorous, but predatory and probably herbivorous dinosaurs also occurred during Late Triassic times. This includes *Herrerasaurus ischigualastensis*, a top predator up to 4 m long (Novas, 1997a), and *Riojasaurus incertus*, a plant-eater of about three tons (Seebacher, 2001). In taxonomic terms, most Triassic dinosaurs are regarded as members of one of the three major lineages of the group: Theropoda, Sauropodomorpha, and Ornithischia. Yet, despite representing well-known taxa, other Triassic dinosaurs have a debated phylogenetic position. This is particularly the case of the herrerasaurs, which were placed basal to the Ornithischia-Saurischia dichotomy,

nested within Theropoda, or regarded as non-eusaurischan saurischians.

Appealing inferences on dinosaur palaeobiology can be drawn from eggs and nestlings (Bonaparte & Vince, 1979; Moratalla & Powell, 1994), monospecific assemblages (Coombs, 1990; Schwartz & Gillette, 1994), visual-display-related morphological features (Vickaryous & Ryan, 1997), and "stomach contents" (Novas, 1997a; Nesbitt et al., 2006) of Triassic dinosaurs. Yet, the most debated aspect of early dinosaur macroevolution corresponds to their first radiation, and various scenarios were invoked to explain the rise of the clade in a time interval during which most terrestrial tetrapods suffered important diversity losses. In fact, by Late Triassic times, dinosaurs arose and took their first steps along the evolutionary road, and the investigation of their obscure origins is crucial for the understanding of dinosaur interrelationships and palaeobiology as a whole.

(1) Historical background on early dinosaurs

Research on early dinosaurs can be said to have started with the work of the German palaeontologist Friedrich von Huene, and his descriptions of *Saltopus elginensis* Huene, 1910 (Fig. 1A), and *Spondylosoma absconditum* Huene, 1942. These two forms have completely different provenances, coming respectively from the Elgin area, in Northern Scotland, and Rio Grande do Sul, in South Brazil, but share curious similarities. Both were regarded as saurischian dinosaurs by Huene (1910, 1942) and were found in deposits considered the oldest dinosaur-bearing rocks known at the time. Huene (1932, 1942) identified various other putative Triassic dinosaurs as equivalent in age to either *Saltopus* or *Spondylosoma*, but most of these were shown to have doubtful

dinosaur affinities (Galton, 1985b; Benton, 1986b; Galton & Walker, 1996; Benton et al., 2000; Rauhut & Hungerbühler, 2000; Parker et al., 2005; Nesbitt, Irmis & Parker, 2007). Notable exceptions are *Thecodontosaurus antiquus* (Benton et al., 2000) and the material Cope (1889) originally assigned to Coelophysis bauri (Nesbitt et al., 2007), but these came from strata currently considered younger (Benton et al., 2000; Langer, 2005b; Nesbitt et al., 2007). Indeed, the older age of both the "Stagonolepis-beds" of Elgin (Huene, 1908) and the "Rio do Rasto" [sic] beds at Chiniquá (Huene & Stahlecker, 1931) was corroborated by recent work. The Lossiemouth Sandstone Formation has been dated as Carnian (Benton & Walker, 1985), whereas the *Dinodontosaurus* Assemblage-Zone of the Santa Maria Formation is considered of Ladinian age (Langer et al., 2007c); or early-middle Carnian, following recent modifications on the Late Triassic time-scale (Muttoni et al., 2004) and the corrections on the radiometric dating of the Ischigualasto Formation (Furin et al., 2006).

Although the ages of the Lossiemouth Sandstone and Santa Maria formations were more securely established, the dinosaur affinities of Saltopus elginensis and Spondylosoma absconditum are still debated (Rauhut & Hungerbühler, 2000: Galton, 2000; Langer, 2004). This is in part due to the poor preservation of the specimens, which do not allow a comprehensive assessment of their morphological features. Therefore, it was not until Reig (1963) placed Herrerasaurus ischigualastensis (Fig. 1B) and Ischisaurus cattoi within Saurischia that unequivocal early dinosaurs were known to science. The described specimens were collected in 1961 from deposits of the Ischigualasto Formation, San Juan province, northwestern Argentina, which have yielded remains attributable to dinosaurs since the late 1950s (Reig, 1963). With the discovery, in 1962, of the ornithischian Pisanosaurus mertii Casamiquela, 1967 (Fig. 1C), in that same stratigraphic unit, the presence of both main dinosaur lineages (i.e. Ornithischia and Saurischia), in the Triassic of South America was confirmed. Another important "early dinosaur" study of the time was the description of Staurikosaurus pricei Colbert, 1970 (Fig. 1D). Its type and only specimen, discovered in

1936 in the Santa Maria beds of South Brazil, was the first consensual early dinosaur to be collected.

While the 1980s were quiet times regarding the study of early dinosaurs, mainly witnessing the description of incomplete specimens (Galton, 1985b, 1986; Novas, 1986; Chatterjee, 1987; Murry & Long, 1989), the early nineties came with new and exciting discoveries. These include the unearthing, also from the Ischigualasto Formation, of a new basal dinosaur still to be fully described, Eoraptor lunensis (Sereno et al., 1993; Sereno, 2007b), and of further material of Herrerasaurus ischigualastensis (Sereno & Novas, 1992, 1993; Novas, 1993; Sereno, 1993). In the late nineties, a new series of discoveries in Rio Grande do Sul, South Brazil, enlarged the knowledge of early dinosaur diversity. The then basalmost member of the sauropodomorph lineage, Saturnalia tupiniquim (Langer et al., 1999; Langer, França & Gabriel, 2007b; Langer, 2003), was unearthed from the Hyperodapedon Assemblage-Zone of the Santa Maria Formation, whereas the overlying Caturrita Formation yielded the saurischian Guaibasaurus candelariensis (Bonaparte, Ferigolo & Ribeiro, 1999; Bonaparte et al., 2007). Since the beginning of this century, some putative basal dinosaurs have been described (Fraser et al., 2002; Ferigolo & Langer, 2007; Nesbitt et al., 2007; Nesbitt & Chatterjee, 2008; Martinez & Alcober, 2009; Ezcurra, 2008), while the validity of others was evaluated in the light of new evidence (Remes & Rauhut, 2005; Yates, 2007b). More importantly, different evolutionary scenarios were proposed based on independent cladistic analyses, e.g. Langer & Benton (2006), Ezcurra (2006), Sereno (2007b), Irmis et al. (2007a), which attempted to sum up information in order to understand better the interrelationships of early dinosaurs.

(2) The dinosauromorph radiation

For most of the last century, it was accepted that dinosaurs arose from "thecodont" precursors, either as a monophyletic group or, more frequently (Fig. 2), in the form of independent lineages (Huene, 1956; Colbert, 1964; Charig,

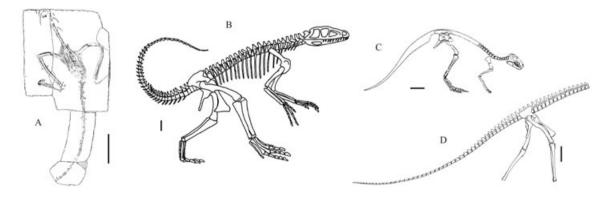


Fig. 1. Early images depicting some of the oldest putative dinosaurs. (A) Drawing of the slabs containing *Saltopus elginensis*, from Huene (1910). (B) Skeletal reconstruction of *Herrerasaurus ischigualastensis* as mounted in 1965 for exhibition at the Universidad Nacional de Tucumán, from Bonaparte (1997). (C) Skeletal reconstruction of *Pisanosaurus mertii*, from Bonaparte (1997). (D) Skeletal reconstruction of *Staurikosaurus pricei*, from Colbert (1970). Scale bars: A = 5 cm; B-D = 10 cm.

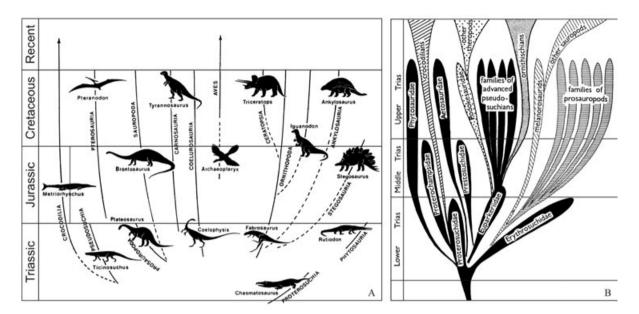


Fig. 2. Schemes of archosaur evolution depicting a polyphyletic Dinosauria. (A) Modified from Krebs (1974). (B) After Thulborn (1975).

Attridge & Crompton, 1965; Romer, 1966). "Thecodonts". as composed of non-crown-group archosaurs, and basal members of both the bird and crocodile lines, are currently regarded as a paraphyletic group (Currie & Padian, 1997b; Benton, 2004). In his seminal paper on dinosaur phylogeny, Gauthier (1986) applied the name Ornithosuchia Huene, 1908, to designate a group composed of dinosaurs, pterosaurs (including Scleromochlus), ornithosuchids, Euparkeria (questionably), and "Lagosuchus", a small archosaur from the Middle Triassic of Argentina (Romer, 1971; Bonaparte, 1975; Sereno & Arcucci, 1994). That clade was supposed to group all archosaurs that share a closer affinity to birds (within Dinosauria) than to crocodiles, which were placed in its sister group Pseudosuchia (Parrish, 1997; Senter, 2005). More recent work, however, excluded both Euparkeria (Benton & Clark, 1988; Sereno, 1991a; Juul, 1994; Benton, 2004) and ornithosuchids (Sereno, 1991a; Juul, 1994; Benton, 2004) from Ornithosuchia, restricting the inclusivity, and perhaps worthiness (Taylor, 2007) of the name. Indeed, alternative names were later proposed for the bird line of Archosauria, e.g. Avemetatarsalia Benton, 1999; Panaves Gauthier & De Queiroz, 2001. The inclusivity of this group could be even more reduced considering the labile position of pterosaurs, sometimes regarded as basal archosaurs (Bennett, 1996) or even outside Archosauria (Peters, 2000; Sobral & Langer, 2008). In this scenario, the non-dinosaur members of the bird-lineage of Archosauria would only include Scleromochlus taylori (a putative sister taxon to Pterosauria) from the Late Triassic of Elgin (Sereno, 1991a; Benton, 1999) and the so-called basal dinosauromorphs.

The name Dinosauromorpha was coined by Benton (1985) to include dinosaurs, birds, and ornithosuchids, but redefined by Sereno (1991a) to its current understanding, which excludes ornithosuchids. The basal (non-dinosaurian)

members of the group (Romer, 1971, 1972a, b; Arcucci, 1987) were for a long time known only from the Middle Triassic Chañares Formation of Argentina (Rogers et al., 2001). These small, gracile forms were grouped within "Pseudosuchia", but were soon recognized to have some bearing on the origin of dinosaurs (Romer, 1972a, b), which became evident with the works of Bonaparte (1975), Sereno & Arcucci (1993, 1994), and Novas (1996). Those authors identified typical dinosaur hind-limb traits on these taxa, including a distally tapering fibula, an anterior ascending process in the astragalus, a reduced calcaneum, a longer metatarsus with reduced outer elements, and a straight metatarsal V with reduced articulation area on the outer surface of the lateral distal tarsal (see also Irmis et al., 2007a; Brusatte et al., 2009). The taxonomy of the Chañares dinosauromorphs has always been subject to some debate (Bonaparte, 1975, 1995; Sereno & Arcucci, 1994; Arcucci, 1987, 1998, 2005), and five names entered the literature: Lagerpeton chanarensis Romer, 1971; Lagosuchus talampayensis Romer, 1971 (nomen dubium; Sereno & Arcucci, 1994); Marasuchus lilloensis (Romer, 1972b, gen. Sereno & Arcucci, 1994); Lewisuchus admixtus Romer, 1972a (Arcucci, 1997); and Pseudolagosuchus major Arcucci, 1987.

Recent discoveries (Fraser et al., 2002; Dzik, 2003; Irmis et al., 2007a; Ferigolo & Langer, 2007) and interpretations (Novas & Ezcurra, 2005; Ezcurra, 2006; Nesbitt et al., 2007) suggest that basal dinosauromorphs were both more diverse in terms of anatomy and inferred habits, and more widely spread chronologically and geographically. Dromomeron romeri and D. gregorii (Irmis et al., 2007a; Nesbitt et al., 2009) were recognized in the Norian of western North America, which also yielded Eucoelophysis baldwini. The latter taxon, first described as a theropod dinosaur (Sullivan & Lucas, 1999), was reassigned to a non-dinosaur dinosauriform position,

as either the sister taxon to Dinosauria (Ezcurra, 2006) or forming a group with Silesaurus opolensis (Irmis et al., 2007a). The latter form, collected in Carnian deposits of Poland (Dzik, 2003; Dzik & Sulej, 2007), provided the greatest breakthrough in the recent study of dinosaur origins. Its long fore limbs suggest that the animal was at least facultatively quadrupedal, while the edentulous front tip of its lower jaw apparently bore a corneous beak. This atypical set of traits revealed an unsuspected morphological diversity, hinting at how incomplete was, and certainly still is, our knowledge of the early stages of dinosauromorph evolution. In addition, the record of Silesaurus obolensis extended the range of basal dinosauriforms into the Late Triassic of Europe, a possibility only hinted at before on the basis of controversial British taxa such as Saltopus elginensis (Rauhut & Hungerbühler, 2000) and Agnosphitys cromhallensis (Fraser et al., 2002). Further, since the description of *Silesaurus opolensis*, newly and previously described Norian forms have been considered closely related to the taxon. This is the case for Sacisaurus agudoensis Ferigolo & Langer, 2007, from the Caturrita Formation of South Brazil, and a set of North American specimens (Nesbitt et al., 2007), including material assigned to an unnamed Silesaurus-like form from the Petrified Forest Member, Chinle Formation, of New Mexico, and part of the original material of Technosaurus smalli Chatterjee, 1984, from the Bull Canyon Formation, Texas (Irmis et al., 2007b). The latter taxon has been previously assigned to Ornithischia (Weishampel & Witmer, 1990; Sereno, 1991b; Hunt & Lucas, 1994), while Sacisaurus agudoensis might provide evidence that even Silesaurus opolensis represents a basal member of that dinosaur clade (Ferigolo & Langer, 2007).

The more complete non-dinosaurian dinosaurormorphs form a series of outgroups to Dinosauria, and they give clues about the origin of the clade (Ezcurra, 2006; Langer & Benton, 2006; Yates, 2007a; Irmis et al., 2007a; Brusatte et al., 2009). The long-held hypothesis of a more basal position for Lagerpeton chanarensis (Novas, 1992b; Sereno & Arcucci, 1993) was confirmed by independent studies (Irmis et al., 2007a; Brusatte et al., 2009), which allocated the genus Dromomeron as its sister taxon (Fig. 3A). Both Lagerpeton and Dromomeron lack several apomorphic features of Dinosauriformes such as a reduced medial lamina on the pubis, an antitrochanter expanding into the ilium, a lesser trochanter on the proximal femur, and a distal tibia bearing a lateral groove and a squared distal articulation (Irmis et al., 2007a; Brusatte et al., 2009). Within Dinosauriformes, most studies (Novas, 1992b, 1996; Ezcurra, 2006; Irmis et al., 2007a; Brusatte et al., 2009) place Marasuchus lilloensis as the basalmost member of the clade (Fig. 3A). More derived forms include Pseudolagosuchus major (Novas, 1992b, 1996) and its possible senior synonym Lewisuchus admixtus (Arcucci, 1998, 2005). Along with the identification of further dinosauriforms of equivalent grade (Dzik, 2003; Ezcurra, 2006), two alternative phylogenetic scenarios were proposed (Fig. 3A). Irmis et al. (2007a) suggested that Eucoelophysis and Silesaurus form the sister clade to Dinosauria, which may also include Pseudolagosuchus according to Nesbitt et al. (2007, p. 214).

Ezcurra (2006), on the other hand, placed all these taxa in a fully pectinated grade, where *Pseudolagosuchus*, *Silesaurus*, and *Eucoelophysis*, are respectively closer to Dinosauria. A somewhat intermediate view was adopted by Brusatte *et al.* (2009), in which *Pseudolagosuchus* has a basal position, and *Lewisuchus* forms, with other taxa, a more restricted sister clade to dinosaurs (Fig. 3A). In any case, all or some of these forms share with dinosaurs a number of apomorphic traits absent in *Marasuchus*, e.g. longer pubic shaft; femur with angular greater trochanter, "spike-like" lesser trochanter, and prominent trochanteric shelf; distal tibia with laterally expanded outer malleolus; astragalus with pyramid-shaped anterior ascending process; and sigmoidal metatarsal IV with deeper distal articular surface (Novas, 1996; Irmis *et al.*, 2007a; Brusatte *et al.*, 2009).

Regardless of their status as a clade or "grade", these more derived basal dinosauromorphs fill a gap (between Marasuchus lilloensis and dinosaurs) in archosaur evolution. More importantly, they fill that gap with the unsuspected diversity of forms that have been informally called "silesaurids". This group may just include Silesaurus, and forms such as Sacisaurus and Technosaurus, which share with the Polish taxon dental/jaw features possibly related to a more herbivorous diet (Ferigolo & Langer, 2007; Irmis et al., 2007b), but it could also encompass Lewisuchus, Pseudolagosuchus, and Eucoelophysis. Although the basis for this assignment lies on shared traits of the postcranium, there is no positive evidence that any of these forms was a facultative/full quadruped as Silesaurus. Yet, "herbivorous" teeth have been tentatively referred to Eucoelophysis (Irmis et al., 2007a). The record of "silesaurids" and of the species of *Dromomeron* suggests that an extensive radiation of non-dinosaurian dinosauromorphs preceded the Late Triassic dinosaur diversification, and that parallel to the first radiation of dinosaurs, that grade continued to flourish after the Ladinian (Irmis et al., 2007a), extending their range into the northern part of west Pangea (Fig. 3B).

II. PHYLOGENY AND SYSTEMATICS

The name Dinosauria was erected by Owen (1842) to include three large terrestrial forms which he believed to compose a distinct group of extinct reptiles (Torrens, 1992; Padian, 1997a). In the following years, a sound concept of Dinosauria was established by the proposition of several classification schemes (Cope, 1866; Huxley, 1870; Marsh, 1882; Seeley, 1888). At that time, major taxa such as Sauropoda and Theropoda (Marsh, 1878, 1881), as well as Saurischia and Ornithischia (Seeley, 1888) were proposed. These names gained acceptance in the 20th Century (Huene, 1932; Romer, 1956) and still represent the major dinosaur subdivisions as currently understood (Fig. 4). However, for most of the last century these different dinosaur groups, and even some of their subgroups, were believed to have had independent origins (Fig. 2) from "thecodont" precursors (Huene, 1914, 1956; Colbert, 1964; Charig et al., 1965; Romer, 1966; Reig, 1970; Krebs, 1974; Thulborn, 1975;

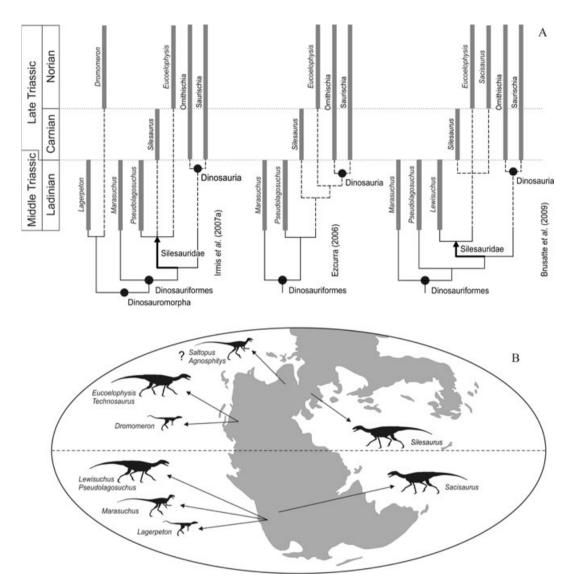


Fig. 3. Time-calibrated phylogenies and distribution of non-dinosaur Dinosauromorpha. (A) Recently proposed phylogenetic hypotheses; dotted lines indicate ghost lineages; names applied as in Table 1. Position of *Pseudolagosuchus* in the phylogeny of Irmis et al. (2007a) inferred from Nesbitt et al. (2007). (B) Geographic occurrence of taxa on a Late Triassic map redrawn from Blakey (2006). Black silhouettes adapted from various sources.

Cruickshank, 1975, 1979). The monophyly of Dinosauria was suggested by Bakker & Galton (1974) and Bonaparte (1975, 1976), firmly established by various pioneering cladistic works (Paul, 1984; Gauthier & Padian, 1985; Cooper, 1985; Brinkman & Sues, 1987), especially that of Gauthier (1986), and represents a consensual hypothesis nowadays (Novas, 1989; 1996; Sereno *et al.*, 1993; Sereno, 1999; Langer & Benton, 2006; Irmis *et al.*, 2007a).

(1) What makes a dinosaur?

Even if the monophyly of Dinosauria is consensually accepted, the issue of which morphological traits characterize the group continues to be debated (Novas, 1996; Langer & Benton, 2006; Sereno, 2007b). Several putative dinosaur

apomorphies were proposed in a variety of studies dealing with the phylogeny of the group, which frequently diverge upon the distribution of these same characters. This is epitomized by the continuing quarrel over one of the diagnostic features mentioned by Owen (1842) in the original proposition of the name: the number of vertebrae that compose the dinosaur sacrum. In the following text, most recent reviews of early dinosaur phylogeny (Novas, 1996; Sereno, 1999, 2007a; Fraser et al., 2002; Benton, 2004; Langer & Benton, 2006; Ezcurra, 2006; Yates, 2007a, b; Irmis et al., 2007a; Brusatte et al., 2008a) are compared and evaluated, in a search for the set of traits that typically characterize the group. Obviously, a key point to set the diagnosis of Dinosauria is to determine whether some of the so-called basal dinosauromorphs actually belong to the

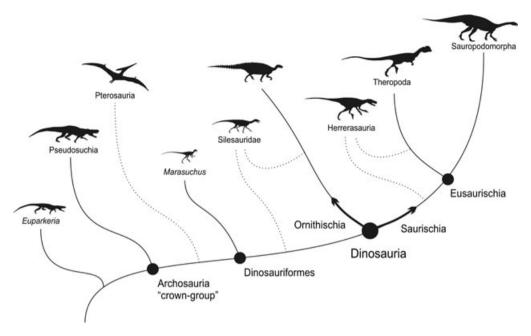


Fig. 4. Generalized phylogeny depicting the position of Dinosauria and its main groups within Archosauria. Dotted lines indicate major contentious placement of taxa; arrows indicate stem-based taxa; black circles indicate node-based taxa; names applied as in Table 1; black silhouettes adapted from various sources.

group. As reviewed by Langer & Benton (2006, pp. 316-317), various putative dinosaur apomorphies are seen in *Silesaurus opolensis*. These might represent true dinosaur apomorphies if the taxon is considered to represent a basal ornithischian (Ferigolo & Langer, 2007). Yet, current orthodoxy points towards the basal, non-dinosaurian position of *Silesaurus*, and this hypothesis of relationships represents the template based on which the unique dinosaur traits are discussed below.

Novas (1996) and Sereno (1999) respectively listed 17 and 18 characters as diagnostic for Dinosauria, while a modified version of one of their characters (presence of three or more sacral vertebrae) is the sole dinosaur apomorphy proposed by Fraser et al. (2002). Langer & Benton (2006) critically assessed these characters, questioning the apomorphic status of several of them. Features related to the cranial anatomy (Sereno & Novas, 1993) are particularly problematic because most basal dinosaurs and, especially, basal dinosauromorphs lack good skull material. Indeed, traits such as the lack of the postfrontal bone, although typically absent in non-dinosaur archosaurs and present in dinosaurs (see Irmis et al., 2007a, char. 14), can not be considered an unambiguous dinosaur apomorphy (Langer & Benton, 2006) given its equivocal occurrence in most forms placed at the very origin of the group. The same applies to other putative apomorphies of the dinosaur skull, such as the dorsal overlap of the transverse flange of the pterygoid by the ectopterygoid, and the lateral exposure of the quadrate head (Langer & Benton, 2006); see also Brusatte et al. (2008a, chars 10, 14, 38, 40, 67). The status of other putative apomorphies of the dinosaur skull is dependent on the position of Silesaurus opolensis, the cranial material of which is reasonably complete (Dzik, 2003; Dzik & Sulej, 2007). If not considered a dinosaur, some of its cranial traits, e.g. frontal participating in the supratemporal fossa, are dismissed as dinosaur apomorphies. Yet, if its less consensual position as a basal ornithischian is accepted, these same traits continue potentially to represent dinosaur synapomorphies. On the contrary, plesiomorphic traits in the skull of Silesaurus such as a large post-temporal fenestra supports its non-dinosaurian affinity, and helps to define a reduced foramen-sized aperture (Fig. 5B) as apomorphic for dinosaurs (Irmis et al., 2007a, char. 21). Other cranial features (Langer & Benton, 2006, char. 12; Ezcurra, 2006, chars 4, 20; Yates, 2007a, chars 26, 29; Irmis et al., 2007a, chars 2, 25) suggested to represent possible dinosaur apomorphies, pending the criteria used for character optimization, have an erratic distribution among basal dinosaurs, and should not be considered a priori diagnostic traits of the group. A likely dinosaur apomorphy, related to the axial skeleton (Fig. 5C), is the presence of epipophyses on the cranial cervical vertebrae (Novas, 1996; Langer & Benton, 2006; Yates, 2007a; contra Ezcurra, 2006). This feature was previously considered a saurischian apomorphy, but more recently was recorded in basal ornithischians (Novas, 1996; Langer & Benton, 2006; Butler, Smith & Norman, 2007). Other putative apomorphies of the dinosaur vertebral column listed by Yates (2007a, chars 129, 142) have an inconsistent distribution, and should not be *a priori* considered as such.

As mentioned earlier, the increase in the number of vertebrae that forms the dinosaur sacrum (from two to more than two) continues to be listed as an apomorphy of the group (Novas, 1996; Sereno, 1999; Fraser *et al.*, 2002; Ezcurra, 2006). Recently, as discussed by Langer & Benton (2006), two main strategies of coding characters related to this transformation have been employed; but see Novas

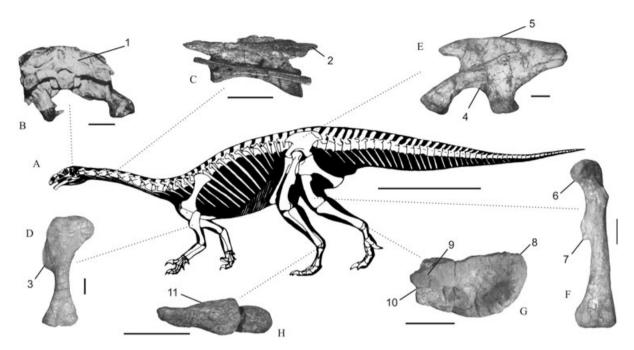


Fig. 5. The dinosaur *Plateosaurus engelhardti.* (A) Skeletal reconstruction (from Yates, 2003a), with indications of the better known apomorphic traits of Dinosauria. (B) Occipital view of the skull (from Galton, 1985a) indicating (1) a foramen-sized post-temporal fenestra. (C) Lateral view of a cervical vertebra, indicating (2) the presence of epipophyses. (D) Caudal view of the left humerus, indicating (3) a long deltopectoral crest. (E) Lateral view of the left ilium, indicating (4) an open acetabulum and (5) an arched dorsal margin. (F) Cranial view of the left femur, indicating (6) a femoral head inturned and distinctly offset from the shaft and (7) an asymmetrical forth trochanter. (G) Proximal view of the left astragalus, indicating (8) an acute anteromedial corner, (9) a broader ascending process, and (10) a reduced fibular articulation. (H) Cranial view of the distal tarsals, indicating (11) a proximally flat lateral distal tarsal. All figured material refers to the mounted skeletons (GPIT I and III) of the "Sauriersaal" at Institut für Geologie und Paläontologie, Tübingen (Weishampel & Westphal, 1986), except: B = SMNS 12949. Scale bars: A = 1 m; B-E, G-H = 5 cm; F = 10 cm.

(1996) for a combined approach. Some (Fraser et al., 2002; Rauhut, 2003; Ezcurra, 2006; Irmis et al., 2007a) adopted a topographic criterion, simply considering the number of sacral vertebrae, while others (Sereno et al., 1993, Sereno, 1999; Langer, 2004; Langer & Benton, 2006, Yates, 2007a) attempted to recognize whether trunk or caudal elements have been incorporated into the sacrum. Evidence for a two-vertebrae sacrum within basal dinosaurs is limited, and restricted to incomplete specimens (Langer & Benton, 2006; Yates, 2007a; Sereno, 2007b). On the contrary, the sacrum of Silesaurus is clearly composed of three sacral vertebrae (Dzik & Sulej, 2007). Accordingly, based on the current evidence, and considering Silesaurus as closely related but outside Dinosauria, the statement that dinosaurs are apomorphic in having a sacrum composed of more than two vertebrae is misleading. A more detailed approach that attempts to recognize trunk or tail additions to the sacrum may provide further information. In a few basal dinosaurs, i.e. Saturnalia tupiniquim, Herrerasaurus ischigualastensis, Staurikosaurus pricei, Guaibasaurus candelarienesis, and Eoraptor lunensis, the two primordial sacral vertebrae are readily recognized based on their much larger rib articulations. Other vertebrae may be incorporated into the sacrum from either the trunk (Herrerasaurus, Eoraptor) or the caudal (Staurikosaurus, Saturnalia) series, but none has a conspicuous sacral rib,

compared to the primordial elements. Such a robust third element is known in Silesaurus opolensis, and we agree with Dzik & Sulej (2007) that it is borne by a trunk vertebra added to the sacrum. Among the major dinosaur groups, all theropods and ornithischians have trunk vertebrae added to the sacrum, as is also the case in sauropodomorphs, except for *Plateosaurus* (Yates, 2003c) and, possibly, *Thecodontosaurus* (Yates, 2007a). Accordingly, even if a trunk vertebra added to the sacrum is seen in most basal dinosaurs, the presence of this character in Silesaurus dismisses its apomorphic status for the group. On the other hand, the incorporation of a caudal vertebra to the dinosaur sacrum seems more restricted, absent in various basal forms (i.e. Herrerasaurus, Eoraptor) and most basal sauropodomorphs (Yates, 2007a). Indeed, the presence of caudosacral vertebrae is also not accepted as a dinosaur apomorphy. It is evident that we are dealing with a highly homoplastic character, possibly affected by frame shift phenomena (Galton & Upchurch, 2000). It is also of misleading codification if one considers the ambiguous condition of vertebrae that bore small transverse processes/ribs that attach to the ilium and/or other sacral transverse processes/ribs; compare Herrerasaurus in Novas (1993) and Sereno (2007b). The increase in the number of sacral vertebrae is, generally speaking, surely a typical dinosaur trait. Yet, until more information, possibly derived

from better preserved specimens of key taxa, is available, the number of sacral vertebrae, and also the incorporation of either trunk or caudal elements in the sacrum cannot be unambiguously defined as dinosaur apomorphies. Besides, Langer & Benton (2006) considered a dorsally expanded cranial margin of the first primordial sacral rib as apomorphic for dinosaurs. Similarly, this condition was also recognized in *Silesaurus* (ZPAL Ab III/404/3), and can not be considered a dinosaur apomorphy in the phylogenetic framework adopted here.

Few characters of the pectoral girdle and limb have been considered apomorphic for dinosaurs. This may indicate that these parts of the dinosaur skeleton are not very modified relative to the basic archosaur condition. Yet, it may also reflect the lack of knowledge regarding these anatomical elements, especially the forearm and hand, in the outgroups to Dinosauria. This is particularly the case with the characters related to the reduction of the outer digits of the dinosaur manus (Gauthier & Padian, 1985; Novas, 1996; Sereno, 1999). Indeed, dinosaur digit IV is always subequal to or shorter than metatarsal III and never possesses more than three phalanges, none of which is an ungual (Langer & Benton, 2006). In addition, almost no dinosaur is known to possess more than two phalanges in manual digit V. On the contrary, manual digits IV and V of other archosauromorphs are elongated elements with three or more phalanges. More recently, Butler et al. (2007) claimed that an enlarged grasping manus (with elongated pre-ungual phalanges, prominent dorsal extensor pits and proximal intercondylar processes), previously considered typical of *Her*rerasaurus ischigualastensis and theropods (Sereno et al., 1993; Sereno, 1999), may also be apomorphic for dinosaurs, due to its occurrence in basal ornithischians (*Eocursor parvus* and heterodontosaurids). However, the manus is unknown in non-dinosaur dinosauromorphs, and it is ambiguous at which point of basal dinosauromorph evolution these modifications occurred. Likewise, although no sternal plates have been recognized in basal dinosauromorphs, this may simply represent a preservation bias (Padian, 1997b), and their occurrence as paired ossifications (Sereno, 1999) can not be regarded as a trustworthy dinosaur apomorphy.

In fact, the single feature of the pectoral skeleton accepted by most previous studies as apomorphic for Dinosauria appears to be a long deltopectoral crest (Fig. 5D), which extends for more than 30-35% of the humeral length. Besides, as noted by several authors (Yates, 2007a; Irmis et al., 2007a; Brusatte et al., 2008a), contrasting with that of pseudosuchians and Silesaurus opolensis, the deltopectoral crest of dinosaurs is subrectangular, rather than subtriangular or rounded. Yet, although lacking its proximal margin, the deltopectoral crest of Marasuchus lilloensis (PVL 3871) seems of the subrectangular type (Bonaparte, 1975), implying a more inclusive distribution for that trait. Likewise, a shorter forearm relative to the humerus can not be accepted a priori as a dinosaur apomorphy (Irmis et al., 2007a), given that a plesiomorphic longer forearm is retained in Herrerasaurus ischigualastensis and Eoraptor lunensis (Langer et al., 2007b).

Most novel traits of the early dinosaur skeleton are seen in the pelvic girdle and limb. These were often related to the acquisition of an improved bipedal gait (Bakker & Galton, 1974), as typical of most basal members of the group. Further, some authors, e.g. Bakker (1971) and Charig (1972, 1984), have suggested that these traits represent key features that allowed, or even promoted, dinosaur radiation in Late Triassic times, while most other archosaurs were in decline. Regardless of their evolutionary consequences (see Sections IV.2,3), it is true that the dinosaur pelvic girdle and limb bear various apomorphic traits. Indeed, about half of the features presented by Novas (1996) and Sereno (1999) as diagnostic for dinosaurs are related to those elements (exclusive of the sacrum), and similar ratios are seen in other recent works: four out of 11 in Langer & Benton (2006): seven out of 11 in Ezcurra (2006); eigth out of 15 in Yates (2007a); and 10 out of 14 in Irmis *et al.* (2007a). Obviously, the fact that these anatomical parts are relatively well known in basal dinosauromorphs facilitates the recognition of dinosaur apomorphies.

Regarding the pelvic girdle, a perforated acetabulum (Bakker & Galton, 1974; Novas, 1996; Ezcurra, 2006; Yates, 2007a), better described as a straight to concave ventral acetabular margin of the ilium (Langer & Benton, 2006; Irmis et al., 2007a; Brusatte et al., 2008a), stands in most recent revisions as a valid synapomorphy of Saurischia plus Ornithischia (Fig. 5E), but that is not the case of a brevis fossa/shelf in the iliac postacetabular ala (Novas, 1996; Sereno, 1999; Fraser et al., 2002; Benton, 2004; Yates, 2007a). Whereas a shelf is also present in Marasuchus (Fraser et al., 2002; Langer & Benton, 2006; but see Novas, 1996), a fossa is not only seen in some basal dinosauriforms (e.g. Silesaurus), but is also lacking in herrerasaurids (Novas, 1992b, 1993, 1996; Langer & Benton, 2006). More recently, Ezcurra (2006) proposed a straight to convex dorsal margin of the ilium (Fig. 5E) as a dinosaur apomorphy. Indeed, basal dinosaurs lack a dorsally excavated ilium, which seems to be typical of basal dinosauromorphs (Sereno & Arcucci, 1993, 1994), although not well preserved in some (e.g. Silesaurus; ZPAL AbIII/361). On the contrary, other recently proposed apomorphies of the dinosaur ilium are either highly homoplastic ("long preacetabular process"; Yates, 2007a) or define a more inclusive clade ("acetabular antitrochanter present"; Irmis et al., 2007a), i.e. Dinosauriformes (see Sereno & Arcucci, 1994). Irmis et al. (2007a) also suggested that a transversely compressed distal pubis is a dinosaur apomorphy, reversed in sauropodomorphs, but the definition and distribution of this feature is not so straightforward, as extensively discussed by Langer & Benton (2006, p. 338).

Irmis et al. (2007a, char. 73) newly proposed that the pubic process of the dinosaur ischium is apomorphic, because "separated from the ilial peduncle". In fact, the surface connecting the iliac and pubic articulations of the ischium is simply excavated in many basal dinosaurs, especially theropods (Coelophysis rhodesiensis, QVM QG 1; Lilienstemus lilienstemi, MB R 2175) and ornithischians (Scelidosaurus harrisoni, BMNH1111; Scutellosaurus lawleri, UCMP 130580;

Butler et al., 2007). On the contrary, in forms such as Marasuchus lilloensis (PVL 3870) and Silesaurus opolensis (ZPAL AbIII 1228, 404/1) that excavation does not reach the medial-most margin of the ischium, so that a medially displaced sheet of bone remains, filling the space between pubic process and iliac peduncle. This condition is reminiscent of more basal archosaurs, in which the ischium contributes significantly to the composition of the medial wall of a non-perforated acetabulum. Herrerasaurus ischigualastensis (PVL 2566) retains a much reduced medial sheet of bone, so that the acetabular surface of the ischium can be considered fully excavated, i.e. bearing the dinosaur apomorphy as defined by Irmis et al. (2007a). On the contrary, the condition among sauropodomorphs is variable (Yates, 2003c); e.g. in Saturnalia tupiniquim (MCP 3846-PV), although an extensive antitrochanter disrupts the clear observation of the character (but see Liliensternus liliensterni, MBR 2175), the medial sheet of bone occupies the space between that structure and the pubic articulation. Accordingly, the status of the character defined by Irmis et al. (2007a) awaits further investigation. Other previously proposed apomorphies of the dinosaur ischium include the presence of a reduced medioventral lamina (Novas, 1996; Langer & Benton, 2006) and a proximal dorsolateral sulcus (Yates, 2007a). Yet, both features are clearly present in Silesaurus (ZPAL AbIII 361, 404/1), so that their status as apomorphic for dinosaurs depends on the contentious position of that taxon.

The femur is possibly the most scrutinized bone in the study of early dinosaurs, with more than ten different characters found as apomorphic for the group in the phylogenies revised here. An inturned and subrectangular femoral head, that is distinctly set from the shaft, has been considered among the typical traits of dinosaurs by Bakker & Galton (1974) and Gauthier (1986). Yet, this general state was poorly dismembered into distinct and well-defined phylogenetic characters, in order to evaluate the apomorphic condition of each. Sereno (1999) defined an angular "greater trochanter" (i.e. nearly straight angle between the proximal articulation and the long axis of the shaft) as a dinosaur apomorphy, but that trait was also recognized in basal dinosauromorphs (e.g. Pseudolagosuchus major, PULR 53; Ezcurra, 2006). This structures a subrectangular femoral head, if the latter is distinctly offset from the shaft, as diagnostic of dinosaurs (Ezcurra, 2006, char. 231; Irmis et al., 2007a, char. 81; Brusatte et al., 2008a, char. 132). That condition appears along with an inturned femoral head (Fig. 5F), which can be also considered a dinosaur apomorphy.

Irmis et al. (2007a) claim that the femoral head of dinosaurs apomorphically bears a ligament sulcus and an asymmetrical fossa articularis antitrochanterica, but these traits have also been recorded in other basal dinosauromorphs (Novas, 1996; Ezcurra, 2006). Likewise, the apomorphic condition of a reduced medial tuberosity (Novas, 1996; Sereno, 1999) and a prominent lesser trochanter (Novas, 1996) have been dismissed by most recent studies (Langer & Benton, 2006; Ezcurra, 2006; Irmis et al., 2007a). Other features of the femoral head were considered apomorphic reversals of

Dinosauria (Ezcurra, 2006, char. 232; Irmis et al., 2007a, char. 85; Brusatte et al., 2008a, char. 135), but depend on character optimization. Besides, although reversed in theropods, the presence of an asymmetrical fourth trochanter (Fig. 5F) appears as a valid dinosaur apomorphy in most recent reviews (Langer & Benton, 2006; Ezcurra, 2006; Irmis et al., 2007a), and has been recently recorded also in Guaibasaurus candelariensis (Bonaparte et al., 2007; contra Langer & Benton, 2006) and Chindesaurus bryansmalli (GR 226; contra Yates, 2007a).

Previously defined tibial traits such as the presence of a cnemial crest (Novas, 1996; Sereno, 1999) and a transversely expanded distal articulation (Novas, 1996; Benton, 2004) are no longer believed to represent dinosaur apomorphies, given their erratic distribution among basal dinosaurs and dinosauromorphs (Langer & Benton, 2006; Ezcurra, 2006; Irmis et al., 2007a; Brusatte et al., 2008a). Similarly, because also seen in Silesaurus, a descending process of the tibia that caudally overlaps the ascending process of the astragalus is also not regarded apomorphic for dinosaurs. According to Yates (2007a), a sub-quadratic distal tibia and a thinner fibula may represent dinosaur apomorphies, because the reverse condition is seen in Silesaurus. Yet, the record of the dinosaur condition in Marasuchus lilloensis jeopardizes that assumption. Accordingly, no unambiguous apomorphy is currently referred to the dinosaur pelvic epipodium. In addition, Ezcurra (2006) considered, under DELTRAN optimization, a tibia subequal to the femur as apomorphic for dinosaurs. Although the contrary was described for Silesaurus opolensis (Dzik, 2003), a longer tibia is not only typical of basal dinosauromorphs (Sereno & Arcucci, 1993; 1994; Pesudolagosuchus major, PVL 4629), but was also retained in basal ornithischians (Santa Luca, 1980; Butler et al., 2007). Indeed, among basal dinosaurs, only saurischians consistently bear a subequal or longer femur; but see Staurikosaurus pricei (Colbert, 1970).

The tarsal joint has also been the source of several anatomical traits believed to characterize dinosaurs. Yet, this is not the case of an astragalar ascending process and a lateral articulation between the calcaneum and the astragalar anterolateral process (Sereno, 1999), which were recently identified in other basal Dinosauromorpha (Novas, 1996; Langer & Benton, 2006; Brusatte et al., 2008a). Yet, a reduced fibular articulation (Langer & Benton, 2006; Brusatte et al., 2008a), a broader ascending process (Yates, 2007a, char. 314), and an acute anteromedial corner (Irmis et al., 2007a) apparently stand as apomorphies of the dinosaur astragalus (Fig. 5G). On the contrary, some putative apomorphies of the dinosaur calcaneum, such as a concave fibular articulation (Novas, 1996) and a rudimentary medial process (Sereno, 1999) have an erratic distribution among basal dinosauromorphs, and can not be unambiguously considered as such (Langer & Benton, 2006; Ezcurra, 2006; Irmis et al., 2007a; Brusatte et al., 2008a). On the other hand, as far as the condition in the outgroups to Dinosauria can be accessed, a proximally flat lateral distal tarsal (Novas, 1996; Langer & Benton, 2006; Brusatte et al., 2008a) stands as a unique trait of the group (Fig. 5H). The single apomorphy of the dinosaur metatarsus proposed in the discussed studies of early dinosaur phylogeny is the so-called "sigmoid" metatarsal IV (Sereno, 1999), a condition given by the lateral displacement of the distal part of the bone (Novas, 1996; Brusatte *et al.*, 2008a). This condition is, however, also seen in some basal dinosauromorphs (Novas, 1996; Ezcurra, 2006), and disregarded as a dinosaur apomorphy.

(2) Phylogenetic definitions: naming early dinosaurs

With the advent of Phylogenetic Nomenclature (De Queiroz & Gauthier, 1990, 1992, 1994), systematists acquired an unprecedented tool to define taxon names in explicit phylogenetic context, setting their composition according to given hypotheses. A drawback of this revolution was the inflation of phylogenetic definitions for various names (Benton, 2000), as readily recognized in a brief inspection of Paul Sereno's webpage *TaxonSearch*. Indeed, when dealing with these names, authors currently have to state which of the available definitions is adopted to translate them into the phylogenetic nomenclature system. The priority issue is expected to be settled with the publication of the "companion volume" of the PhyloCode (Cantino & De Queiroz, 2007). Yet, before this volume is published and, more importantly, accepted by the scientific community as the "Systema Naturae" of phylogenetic definitions, these will no doubt continue to proliferate in an unordered way. In the following paragraphs, the phylogenetic definitions pertinent to the discussion of dinosaur origins are treated in historical order and, in an attempt to emulate the "Principle of Priority" (ICZN, 1999), those first proposed, with small modifications added if absolutely required, are listed in Table 1 and employed throughout the text.

Because Jacques Gauthier was involved in the study of archosaurs, including dinosaurs, he presented some phylogenetic definitions for related groups (Gauthier & Padian, 1985; Gauthier, 1986) even before the publication of the paper that set the theoretical foundation of Phylogenetic Nomenclature (De Queiroz & Gauthier, 1990). Gauthier & Padian (1985) provided a phylogenetic definition for Ornithosuchia, while Gauthier (1986) explicitly defined Saurischia and Theropoda. Problematic aspects of these definitions include the use of supraspecific and/or informal specifiers (e.g. birds, archosaurs, crocodiles, dinosaurs, sauropodomorphs, Ornithischia) and their choice based on the phylogenetic orthodoxy of the time. Instead, we believe that, for the sake of precision, newly proposed phylogenetic definitions should use minimal groups as specifiers, and for historical coherence rely, as much as possible, on taxa mentioned in the original definition of the names. In any case, because first published, those definitions are adopted here for the names in question (Table 1). Alternative phylogenetic definitions for Saurischia (Padian & May, 1993; Padian, 1997d; Sereno, 1998; Holtz & Osmólska, 2004; Langer, 2004) just replace specifiers, either because these are more specific (Padian, 1997d; Sereno, 1998) or are quoted in the original proposition of the name (Langer, 2004). Yet, based

on current phylogenetic hypotheses, these circumscribe the same set of taxa as Saurischia sensu Gauthier (1986). Similarly, alternative specifiers in later definitions of Theropoda are more specific (Currie, 1997) and either more highly nested (Sereno, 1998) or first named (Padian, Hutchinson & Holtz, 1999; Holtz & Osmólska, 2004). Again, their use does not change the inclusivity of the group as defined by Gauthier (1986).

Further phylogenetic definitions pertinent to the discussed groups were proposed by Sereno (1991a), Novas (1992b), and Padian & May (1993). Sereno (1991a) gave nodebased definitions for Ornithodira Gauthier, 1986, and Dinosauromorpha Benton, 1985. These had to be slightly modified (Table 1) to fit the logical basis of Phylogenetic Nomenclature and the updated taxonomy of Sereno & Arcucci (1994), but substitute definitions (Benton, 2004) are redundant. Especially problematic are the stembased definitions of Dinosauromorpha (Sereno, 1991a, 2005; Benton, 2004) that use pterosaurs as the external specifier, given the uncertain phylogenetic position of these reptiles. In their current understanding, Ornithodira and Dinosauromorpha differ only by the inclusion of Scleromochlus taylori and possibly pterosaurs in the former. The least inclusive Dinosauriformes was node-based defined when first named by Novas (1992b). This was modified (Table 1) to fit the taxonomy of Sereno & Arcucci (1994), but equally requires no substitute definitions (Benton, 2004).

Apart from the equivocal list of taxa presented by Gauthier (1986, p. 44; see Padian, 1997a), Novas (1992b) provided the first phylogenetic definition of Dinosauria as "the common ancestor of Herrerasauridae and Saurischia + Ornithischia, and all of its descendants". This is in agreement with the taxonomic orthodoxy of the time (Gauthier, 1986; Brinkman & Sues, 1987; Benton, 1990; but see Gauthier et al., 1989), according to which: (1) saurischians plus ornithischians form a clade, contrary to the traditional view that these arose independently from "the codont" precursors; (2) herrerasaurids, conventionally regarded as saurischian dinosaurs (Reig, 1963; Colbert, 1970), are basal to that clade. Indeed, in order to keep herrerasaurids as dinosaurs, Novas (1992b) used the former as an internal specifier of the latter. By contrast, Padian & May (1993) explicitly restricted the use of Dinosauria to the clade composed of Saurischia and Ornithischia, exclusive of "Herrerasaurus and its allies". Despite the "priority" of Novas (1992b), the latter concept gained almost unconditional acceptance since (e.g. Sereno, 1998, 2005; Fraser et al., 2002) and is employed here (Table 1). In any case, these alternate definitions only circumscribe different groups if herrerasaurids are placed outside the Saurischia + Ornithischia dichotomy, a hypothesis not supported by most recent studies (see below). Other authors (Holtz in Padian, 1997a; Olshevsky, 2000; Clarke, 2004) attempted phylogenetically to define Dinosauria using taxa included in the original proposition of the name. In this case, the best option may be using all names mentioned by Owen (1842) in a node-based fashion, and to define Dinosauria as "the most recent common

Table 1. Phylogenetic definition of names relevant in the context of early dinosaur evolution.

Name	Phylogenetic definition
ORNITHODIRA Gauthier, 1986	"Pterosauria, <i>Scleromochlus</i> , Dinosauromorpha (including birds), and all descendants of their most recent common ancestor" modified from Sereno (1991a), node-based
DINOSAUROMORPHA Benton, 1985	"Lagerpeton chanarensis, Marasuchus lilloensis, Pseudolagosuchus major, Dinosauria (inc. Aves), and all descendants of their most recent common ancestor" modified from Sereno (1991a); node-based
DINOSAURIFORMES Novas, 1992b	"The most recent common ancestor of <i>Marasuchus lilloensis</i> , Dinosauria, and all taxa stemming from it" modified from Novas (1992b); node-based
SILESAURIDAE new name	"All archosaurs closer to Silesaurus opolensis, than to Heterodontosaurus tucki and Marasuchus lilloensis"; stem-based
DINOSAURIA Owen, 1842	"All descendants of the most recent common ancestor of birds and <i>Triceratops</i> " Padian & May (1993); node-based
ORNITHISCHIA Seeley, 1888	"Dinosaurs closer to <i>Triceratops</i> than to birds" Padian & May (1993); stem-based
GENASAURIA Sereno, 1986	"Thyreophora and Cerapoda and all descendants of their common ancestor" Currie & Padian (1997a); node-based
NEORNITHISCHIA Cooper, 1985	"All genasaurs closer to <i>Triceratops</i> than to <i>Ankylosaurus</i> " Sereno (1998); stem-based
THYREOPHORA Nopcsa, 1915	"All genasaurs closer to Ankylosaurus than to Triceratops" Sereno (1998); stem-based
SAURISCHIA Seeley, 1888	"Birds and all dinosaurs that are closer to birds than they are to Ornithischia" Gauthier (1986); stem-based
HERRERASAURIA Galton, 1985b	"All dinosaurs that share a more recent common ancestor with <i>Herrerasaurus</i> than with <i>Liliensternus</i> and <i>Plateosaurus</i> " Langer (2004); stem-based
HERRERASAURIDAE Benedetto, 1973	"Herrerasaurus, Staurikosaurus, their most recent common ancestor, plus all its descendants" modified from Novas (1992b); node-based
EUSAURISCHIA Padian et al. 1999	"The least inclusive group of Saurischia, containing <i>Cetiosaurus</i> and Neornithes" Langer (2004); node-based
SAUROPODOMORPHA Huene, 1932	"The clade including the most recent common ancestor of Prosauropoda and Sauropoda and all of its descendants" Salgado <i>et al.</i> (1997); node-based
MASSOPODA Yates, 2007a	"The most inclusive clade containing Saltasaurus loricatus but not Plateosaurus engelhardti" Yates (2007a); stem-based
SAUROPODIFORMES Sereno, 2005	"The least inclusive clade containing Mussaurus patagonicus Bonaparte & Vince, 1979, and Saltasaurus Ioricatus Bonaparte & Powell, 1980" Sereno (2005); node-based
SAUROPODA Marsh, 1878	"The most recent common ancestor of <i>Vulcanodon karibaensis</i> and Eusauropoda and all of its descendants" Salgado <i>et al.</i> (1997); node-based
THEROPODA Marsh, 1881	"Birds and all saurischians that are closer to birds than they are to sauropodomorphs" Gauthier (1986); stem-based
NEOTHEROPODA Bakker, 1986	"Coelophysis, Neornithes, their most recent common ancestor and all descendants" Sereno (1998); node-based
COELOPHYSOIDEA Nopcsa, 1928	"All ceratosaurs closer to <i>Coelophysis</i> than to <i>Carnotaurus</i> " Sereno (1998); stem-based
AEROSTRA Paul, 2002	"Ceratosaurus nasicomis, Allosaurus fragilis and all the descendants of their most recent common ancestor" modified from Ezcurra & Cuny (2007); node-based

ancestor of *Megalosaurus*, *Iguanodon*, and *Hylaeosaurus*, and all its descendants". Again, according to the current phylogenetic hypotheses, this definition circumscribes the same set of taxa as that of Padian & May (1993).

Novas (1992b) also proposed a node-based definition for Herrerasauridae, "emended" by Novas (1997a). Yet, both definitions are incomplete and a modified version of them is employed here (Table 1). There is no good reason to replace that definition with a stem-based Herrerasauridae (Sereno, 1998; Benton, 2004), especially because this is equivalent to Herrerasauria (see below). Further, Padian & May (1993)

provided a stem-based definition for Ornithischia, in a fashion that matches its mutual exclusivity in relation to Saurischia sensu Gauthier (1986). Subsequent definitions use more specific (Sereno, 1998) and also more "traditional" (Weishampel, 2004; Norman, Witmer & Weishampel, 2004a) specifiers, but are equally inclusive based on current phylogenies. Although the use of taxa mentioned in the proposal of Saurischia (e.g. Allosaurus, Camarasaurus) and Ornithischia (e.g. Stegosaurus, Iguanodon) may have been more desirable, all the previous definitions successfully translate Seeley's (1888) dichotomous understanding of Dinosauria

into the Phylogenetic Nomenclature system. Likewise, it could also be argued that the use of apomorphy-based definitions for Saurischia and Ornithischia better represents that original proposition, given that the groups were defined on a character basis, i.e. opisthopubic and propubic pelves. Yet, this is problematic because only the ornithischian pelvic construction is apomorphic, whereas saurischians retain the general morphology seen in more basal archosaurs.

Salgado, Coria & Calvo (1997) first proposed a phylogenetic definition for Sauropodomorpha (Table 1). Their node-based definition preceded that (stem-based) given by Upchurch (1997b) by a couple of months, but both suffer from using Sauropoda and Prosauropoda as internal specifiers. Subsequent proposals attempt to replace those taxa by more specific, and deeply nested specifiers in either a node- (Sereno, 1998) or stem- (Galton & Upchurch, 2004; Sereno, 2007a) based fashion. Although lower rank specifiers are desirable, the same level of precision can be achieved using higher taxa that are, in turn, defined with direct reference (or by typification) to those minimal groups. Moreover, the adequacy of an either stem- or node-based Sauropodomorpha (Upchurch, Barrett & Galton, 2007) is minor in face of the primacy of the definition provided by Salgado et al. (1997).

More recently, Langer (2004) defined a stem-based Herrerasauria Galton, 1985b, and a node-based Eusaurischia Padian, Hutchinson & Holtz, 1999. The former group is potentially equivalent to Herrerasauridae sensu Sereno (1998), but the node-based original definition of Herrerasauridae is employed here. In that context, Herrerasauria (Table 1) can allocate dinosaurs closely related to, but outside the clade composed of Herrerasaurus plus Staurikosaurus. Eusaurischia, on the other hand, was first proposed to designate the clade composed of Sauropomorpha plus Theropoda (Padian et al., 1999). This is as inclusive as the stem-based Saurischia under certain phylogenetic schemes (Novas, 1996; Sereno, 1999), but excludes basal forms such as *Eoraptor* and herrerasaurs in alternative frameworks (Langer, 2004; Ezcurra, 2006) and remains a potentially useful name (Table 1). Finally, Silesauridae is here defined as a stem-based taxon that includes all archosaurs closer to Silesaurus opolensis than to Marasuchus lilloensis and Heterodontosaurus tucki. The latter form was chosen to represent Dinosauria because of its completeness (Santa Luca, 1980) and basal position within Ornithischia (Butler et al., 2007), a group to which Silesaurus has been tentatively related (Ferigolo & Langer, 2007).

III. DINOSAUR "TRAIL BLAZERS" IN SPACE, TIME, AND EVOLUTIONARY CONTEXT

(1) The oldest dinosaurs and the rocks that contain them

For most of the last century, except in a few important cases (Huene, 1926; Colbert, 1989; Sereno & Novas, 1992; Sereno et al., 1993), the knowledge of Triassic dinosaurs was

based on incomplete and/or fragmentary skeletal remains. In the last decade, however, various studies (e.g. Rauhut & Hungerbühler, 2000; Langer, 2004; Parker et al., 2005; Ezcurra, 2006; Nesbitt et al., 2007) revised those early records, questioning the dinosaur affinity of several of them. On the other hand, the discovery of a variety of more complete basal dinosaurs (e.g. Langer et al., 1999; Bonaparte et al., 1999, 2007; Yates & Kitching, 2003; Butler et al., 2007; Pol & Powell, 2007a, b; Martinez & Alcober, 2009; Ezcurra, 2008), allowed a more reliable picture to emerge. As detailed below, this accounts for the possible, but poorly supported Middle Triassic origin of the group, its first radiation during the Carnian, and the full establishment of the main dinosaur groups from the Norian onwards.

Usually, the oldest dinosaurs (Galton, 2000; Langer, 2004) are considered as coming from the Ischigualastian beds (Langer, 2005a) of northwestern Argentina and south Brazil (Fig. 6). These respectively include the Ischigualasto Sequence, Ischigualasto-Ischichuca depocenter, Bermejo Basin (Stipanicic & Marsicano, 2002; Currie et al., 2009), and the Santa Maria Supersequence, Paraná Basin (Zerfass et al., 2003), the continental sedimentation of which filled extensional rift basins related to the Gondwanides orogenesis (Zerfass et al., 2004). Early works dated the Ischigualasto and Santa Maria formations as Middle Triassic (Romer, 1960, 1962; Reig, 1961, 1963), but a Late Triassic age, first proposed by Bonaparte (1966), has been supported by most recent biostratigraphic studies (Ochev & Shishkin, 1989; Lucas, 1998; Langer, 2005a, b). This was corroborated by the radiometric dating of the 'Herr Toba' bentonite (Fig. 6C), at the base of the Ischigualasto Formation (Rogers et al., 1993), that provided a 40 Ar/ 39 Ar age of 227 \pm 0.3 Mya. Yet, following the discrepancy between U-Pb and ⁴⁰Ar/³⁹Ar dates (Schoene et al., 2006) and other comparative parameters, Furin et al. (2006) recalculated a date of 230.3-231.4 \pm 0.3 Mya. This corresponds to the late Ladinian in most timescales (Ross, Baud & Manning, 1994; Remane et al., 2000; Ogg, 2004; Ogg, Ogg & Gradstein, 2008), but recent works (Muttoni et al., 2001, 2004; Gallet et al., 2003; Kent, Muttoni & Brack, 2006; Kozur & Weems, 2007) assigned older ages for the Carnian boundaries. In that context, and considering the sedimentation rate of comparable rift basins (Rogers et al., 1993; Currie et al., 2009), the dinosaur-rich sites of the lower third of the Ischigualasto Formation can be placed in the latest Carnian. Yet, the middle third of that stratigraphic unit, that also yielded dinosaur remains, may rest within the middle Norian. This was recently corroborated by the dating of another bentonite, from above the middle sector of the Ischigualasto Formation (Currie et al., 2009), which provided a 40 Ar/ 39 Ar age of 217.0 \pm 1.7 Ma (Shipman, 2004), recalculated as $219.4-220.4 \pm 1.7$ Mya (M. Ezcurra, personal observations).

Ischigualastian dinosaurs (Fig. 6C) include Herrerasaurus ischigualastensis, along with its possible synonyms Ischisaurus cattoi and Frenguellisaurus ischigualastensis (Novas, 1993), Eoraptor lunensis (Sereno et al., 1993), and Panphagia protos (Martinez & Alcober, 2009), from the lower third of the Ischigualasto

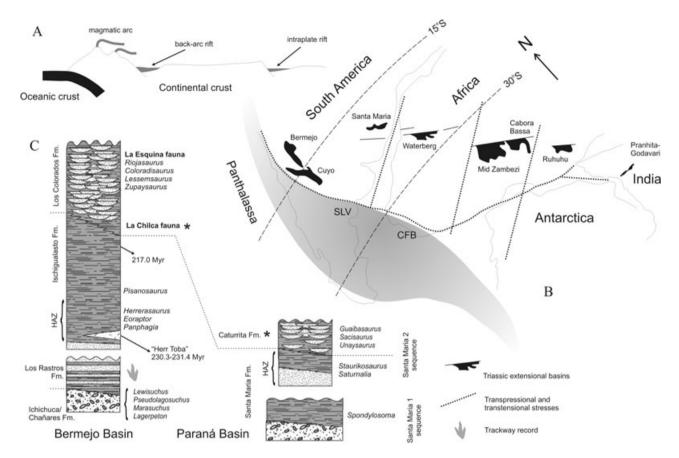


Fig. 6. Tectonic and sedimentary settings of southwestern Pangea during the Middle and Late Triassic, with emphasis on the South American dinosaur-bearing sequences (Zerfass et al., 2004; Veevers, 2005). (A) Idealized east-west cross section from Santa Maria intraplate rift to the Cuyo back-arc rift and Gondwanides orogen. (B) Palaeogeographic reconstruction; note that the extensional basins are perpendicular to the transtensional stresses. Abbreviations as follows: SLV, Sierra de la Ventana; CFB, Cape Fold Belt. Gondwanides orogen in grey. (C) Stratigraphic charts of the Bermejo and Paraná Basins, depicting the dinosauromorph/putative dinosaur record. Fm., Formation; HAZ, Hyperodapedon Acme Zone according to Langer et al. (2007c); Mys, million years before recent. Asterisks indicate possibly coeval faunas in which the dicynodont Jachaleria occurs.

Formation, and *Pisanosaurus mertii* (Bonaparte, 1976) from the middle third of that stratigraphic unit (Rogers et al., 1993), as well as Staurikosaurus pricei (Colbert, 1970) and Saturnalia tupiniquim (Langer et al., 1999) from the Hyperodapedon Assemblage-Zone of the Santa Maria Formation (Langer et al., 2007b). More recently, the discoveries of two new herrerasaurids (Martinez & Alcober, 2007; Ezcurra & Novas, 2008), a Saturnalia-like animal (Ezcurra & Novas, 2008; Ezcurra, 2008), and a probable basal theropod (Martinez, Sereno & Alcober, 2008) have been announced from the Ischigualasto Formation. Outside South America, dinosaurs of similar age are much less conspicuous (Fig. 7). These mainly include fragmentary remains from Gondwanan areas such as the possible record of Saturnalia in the Pebbly Arkose Formation (Cabora Bassa Basin), lower Zambezi Valley, Zimbabwe (Raath, 1996; Langer et al., 1999), and part of the specimens attributed to Alwalkeria maleriensis, from the Lower Maleri Formation (Pranhita-Godavari Basin), in central Peninsular India (Chatterjee, 1987; Remes & Rauhut, 2005). The record of dinosaurs in other coeval deposits

such as the Timesgadiouine Formation (Argana Basin), in Morocco (Jalil, 1996, Gauffre, 1993), and the Isalo II beds (Morondava Basin), in Madagascar (Flynn et al., 1999), has been dismissed (Jalil & Knol, 2002; Flynn et al., 2008). According to Langer (2005b) the Ischigualastian can be traced into northern Pangea to encompass the Lossiemouth Sandstone Formation, in northern Scotland. Yet, the only putative dinosaur from those strata, Saltopus elginensis, has doubtful affinities to the group (Rauhut & Hungerbühler, 2000; Langer, 2004).

All dinosaur osteological records from pre-Ischigualstian strata have been questioned, including *Spondylosoma absconditum* (Galton, 2000; Langer *et al.*, 2007c), from the Santa Maria 1 sequence in south Brazil (Fig. 6C). Further occurrences of the group in strata of equivalent age, mainly based on fragmentary European specimens (Huene, 1932), have also been dismissed (Benton, 1986b; Norman, 1990; Galton & Walker, 1996; Rauhut & Hungerbühler, 2000). On the other hand, suggestions that dinosaurs were already present in Middle Triassic times are backed up by two lines

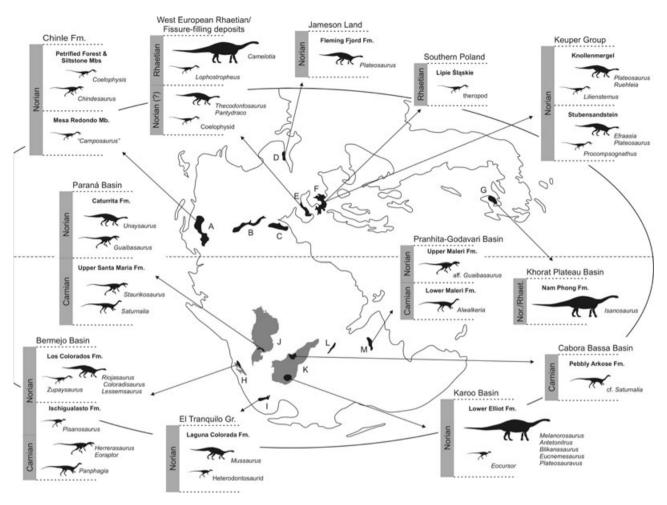


Fig. 7. Distribution of the main tetrapod-bearing deposits of Late Triassic age and their dinosaur record. (A) Chinle Formation and Dockum Group, western USA; (B) Newark Supergroup, North American Atlantic coast; (C) Argana Basin, Morocco; (D) Jameson Land, Greenland; (E) Fissure-filling and Rhaetian deposits, northwestern Europe; (F) Germanic Basin, Central Europe; (G) Khorat Plateau, Thailand; (H) Bermejo Basin, Argentina; (I) El Tranquilo Group, Argentina; (J) Paraná Basin, Brazil; (K) Karoo basins, south-central Africa; (L) Morondava Basin, Madagascar; (M) Pranhita-Godavari Basin, India. Late Triassic map redrawn from Blakey (2006). Generalized black silhouettes (not at the same scale) adapted from various sources. Fm., Formation; Mb., Member; Mbs, members.

of evidence: trackways and the stratigraphic calibration of phylogenetic hypotheses. Indeed, if silesaurids are accepted as an inclusive sister taxon to Dinosauria (Nesbitt et al., 2007, p. 214; Brusatte et al., 2008a; contra Ezcurra, 2006), encompassing Middle Triassic forms such as Pseudolagosuchus and Lewisuchus, then the dinosaur stem (although not necessarily dinosaurs) minimally arose at the same time, i.e. the Ladinian Stage. This is supported by evidence extrapolated from the palaeoichnological record. Tracks suggest the presence of dinosauromorphs in the Middle Triassic of France (Lockley & Meyer, 2000), Italy (Avanzini, 2002), and Germany (Haubold & Klein, 2002). Some German tracks may correspond to dinosaurs, as is also the case for Middle Triassic footprints from various stratigraphic units in Argentina (Melchor & De Valais, 2006; Marsicano, Domnanovich & Mancuso, 2007), including the Los Rastros Formation (Fig. 6C). Although these may also represent basal dinosauriforms, the already diversified and somewhat advanced fauna of saurischians found in the superposed Ischigualasto Formation, provides some basis to infer a Middle Triassic origin of dinosaurs.

In the scheme proposed by Langer (2005b), some tetrapod assemblages of the Newark Supergroup (Olsen, Schlische & Gore, 1989), in the North American Atlantic coast (Fig. 7), albeit slightly younger than those of the Ischigualasto and Santa Maria formations, may correspond to the Late Ischigualastian. These include the faunas of the Wolfville (Fundy Basin, Nova Scotia) and Pekin (Deep River Basin, North Carolina) formations, the ornithischian records of which (Galton, 1983b; Hunt & Lucas, 1994) were considered unsubstantiated by Irmis et al. (2007b). In any case, during post-Ischigualastian times, dinosaurs became more abundant and widespread. Some of these taxa have been known for over a century (Meyer, 1837; Cope, 1889), but the diversity of Norian dinosaurs (Fig. 8) was greatly enhanced by

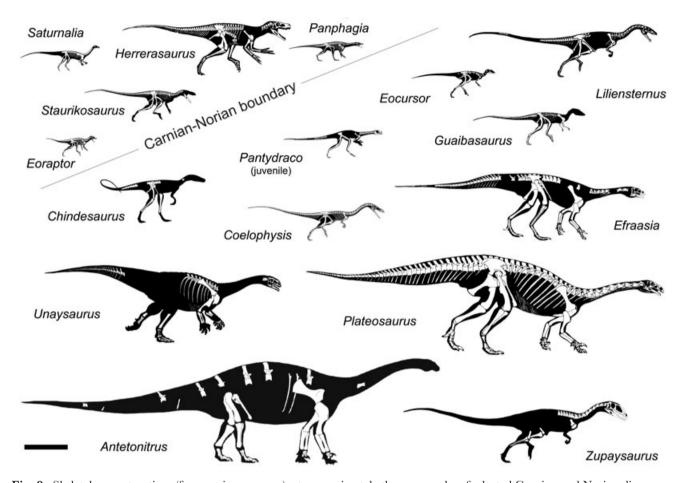


Fig. 8. Skeletal reconstructions (from various sources), at approximately the same scale, of selected Carnian and Norian dinosaurs, partially depicting the Late Triassic diversity of the group. Scale bar (lower left) = 1 m.

last-decade discoveries, especially from South America and South Africa, as outlined below.

Post-Ischigualastian dinosaur faunas in South America include those of the Los Colorados, Laguna Colorada, and Caturrita formations (Langer, 2005a). The latter stratigraphic unit, in south Brazil (Fig. 6C), has yielded the saurischian Guaibasaurus candelariensis (Bonaparte et al., 1999, 2007), as well as the "prosauropod" Unaysaurus tolentinoi (Leal et al., 2004). "Prosauropods" are well known in the La Esquina fauna of the Los Colorados Formation (Bonaparte, 1972). That stratigraphic unit covers the Ischigualasto Formation in northwestern Argentina (Fig. 6C), and includes Riojasaurus incertus (Bonaparte & Plumares, 1995), Coloradisaurus brevis (Bonaparte, 1978), and Lessemsaurus sauropoides (Pol & Powell, 2007a), along with theropods (Bonaparte, 1972) such as Zupaysaurus rougieri (Arcucci & Coria, 2003; Ezcurra & Novas, 2007a). In Patagonia, the Laguna Colorada Formation (El Tranquilo Group) has yielded the "prosauropod" Mussaurus patagonicus (Bonaparte & Vince, 1979; Pol & Powel, 2007b) as well as a heterodontosaurid ornithischian (Baez & Marsicano, 2001). Other dinosaur-bearing gondwanan deposits of similar age (Fig. 7) include the Lower Elliot Formation (Stormberg Group, Karoo Basin), in South Africa

(Knoll, 2005), and the Upper Maleri Formation, in peninsular India. The latter, along with the overlying Lower Dharmaram Formation, has yielded a diversified, but still undescribed fauna of basal saurischians (Kutty & Sengupta, 1989; Novas et al., 2006), which may include a Guaibasaurus-like form (Kutty et al., 2007). Basal sauropodomorphs are also well known in the Lower Elliot Formation, where Melanorosaurus readi, Antetonitrus ingenipes, Blikanasaurus cromptoni, Eucnemesaurus fortis, Plateosauravus cullingworthi, and a yet unnamed form (Yates, 2003a, 2007a, b, 2008; Yates & Kitching, 2003) were recorded along with the ornithischian Eocursor parvus (Butler et al., 2007) and possible theropod teeth (Ray & Chinsamy, 2002).

In North Pangea, various Norian faunas of Europe and North America yielded dinosaur records (Fig. 7). These include the rich prosauropod fauna of the German Keuper, where *Efraasia minor* occurs in the Middle Stubensandstein (Löwenstein Formation) of Baden-Württemberg, along with *Procompsognathus triassicus* and other possible theropods (Hungerbühler, 1998; Rauhut & Hungerbühler, 2000; Yates, 2003a). Specimens/species attributed to *Plateosaurus* are much more widespread both geographically and stratigraphically (Yates, 2003c; Moser, 2003; Weishampel *et al.*, 2004),

also occurring in the overlying Knollenmergel (Trossingen Formation, and related stratigraphic units) of Baden-Württemberg, Bavaria, Lower Saxony, and Saxony-Anhalt, as well as in putative coeval faunas from France, Switzerland, and Greenland (Jenkins et al., 1994; Galton & Upchurch, 2004). In addition, the Thuringian Knollenmergel has yielded the "prosauropod" Ruehleia bedheimensis and the theropod Liliensternus liliensterni (Rauhut & Hungerbühler, 2000; Galton, 2001). The "lower" fissure-filling deposits of the British Isles (southwest England and south Wales) are also frequently regarded as Norian in age (Fraser, 1994; Benton & Spencer, 1995), although they might well spread into the late Carnian and/or Rhaetian (Benton et al., 2000). Among these, the Pant-y-ffynnon site, in south Wales, is better known for its dinosaur fauna, which includes the basal sauropodomorph Pantydraco caducus (Kermack, 1984; Yates, 2003b; Galton, Yates & Kermack, 2007) and a small theropod possibly related to Coelophysis/Syntarsus (Rauhut & Hungerbühler, 2000). P. caducus was previously assigned to the genus *Thecodontosaurus*, the type species of which (T. antiquus) is also known from various other putatively coeval fissure-filling deposits (Benton & Spencer, 1995; Benton et al., 2000). In addition, the Cromhall Quary, in Avon, has yielded the specimens assigned to Agnosphitys cromhallensis, the dinosaur affinity of which is controversial (Fraser et al., 2002; Langer, 2004; Yates, 2007a). Perhaps, the youngest dinosaurbearing deposits of the European Triassic are the Rhaetian beds of Normandy (northern France), Somerset-Avon (southwest England), Mid-Glamorgan (south Wales), and Belgium. These include the indeterminate theropod "Zanclodon" cambrensis (Rauhut & Hungerbühler, 2000; Galton, 2005a), the coelophysoid Lophostropheus airelensis (Ezcurra & Cuny, 2007), sauropodomorphs like Camelotia borealis (Storrs, 1994; see also Godefroit & Knoll, 2003), and the very unlikely record of a stegosaur (Galton, 2005a; Irmis et al., 2007b). In addition, a possible theropod has been recovered recently from the Rhaetian beds of Lipie Ślaskie, Poland (Dzik, Sulej & Niedźwiedzki, 2008). Isolated "dinosaur" teeth, mainly assigned to Ornithischia, have also been reported extensively from Norian-Rhaetian European strata (Weishampel et al., 2004), none of which was recently confirmed (Butler, Porro & Heckert, 2006; Irmis et al., 2007b). The "Eurasian" record of Norian-Raethian dinosaurs (Fig. 7) is completed by the basal sauropodomorphs of the Nam Phong Formation, Thailand, that include Isanosaurus attavipachi (Buffetaut et al., 1995, 2000).

The record of Triassic dinosaurs in western USA was recently reviewed by Nesbitt *et al.* (2007; see also Parker *et al.*, 2005; Ezcurra, 2006; Nesbitt & Chatterjee, 2008). No compelling evidence of either sauropodomorphs or ornithischians was found, and only coelophysoids were positively identified, along with putative basal saurischians (herrerasaurs) and basal theropods (Fig. 7). Given that the Santa Rosa Formation 'theropod' (Heckert, Lucas & Sullivan, 2000) was considered an indeterminate archosaur (Nesbitt *et al.*, 2007), the oldest dinosaur from western USA, and possibly the oldest known neotheropod so far

is "Camposaurus arizonensis", an indeterminate coelophysoid from the Placerias Quarry (Bluewater Creek Member, base of the Chinle Formation), northern Arizona (Hunt et al., 1998). Younger records of coelophysoids include Coelophysis bauri (Colbert, 1989; Colbert et al., 1992; ICZN, 1996; Spielmann et al., 2007), the material described by Cope (1889) and Padian (1986), as well as other specimens (Ezcurra, 2006; Irmis et al., 2007a; Spielmann et al., 2007), along with some of those attributed to Gojirasaurus quayi (Carpenter, 1997; Nesbitt et al., 2007). All these come from Norian deposits referred to the Chinle Formation (Petrified Forest Member and "siltstone member"), in central New Mexico and Arizona, and the Bull Canyon Formation (Dockum Group), in east New Mexico and west Texas (Nesbitt et al., 2007). Among non-theropod dinosaurs, whereas Caseosaurus crosbyensis (Hunt et al., 1998) was regarded as an indeterminate dinosauriform (Nesbitt et al., 2007), putative herrerasaurs occur in the Petrified Forest Member (Chindesaurus bryansmalli) in Arizona, as well as in the Bull Canyon Formation, which also yielded a putative basal theropod (Nesbitt et al., 2007; Nesbitt & Chatterjee, 2008). In terms of age, except for those of the Placerias Quarry, all reliable dinosaur occurrences in the Triassic of western North America are considered younger than the Blue Mesa Member of the Chinle Formation, in Arizona (Nesbitt et al., 2007), which has been radiometrically dated as 219.2 ± 0.7 Myr (Irmis & Mundil, 2008).

In conclusion, although a Middle Triassic (Ladinian) origin of dinosaurs might be hypothesized, the oldest definitive records of the group date from about 230 million years ago. This corresponds to the Carnian stage of the Late Triassic. Radiometric dating of different levels of the Ischigualasto Formation, Argentina (Rogers *et al.*, 1993; Shipman, 2004) suggests that after about 20 million years, i.e. within the latest Triassic, a more diverse (Fig. 8), and specially more abundant and widespread dinosaur fauna was already present (Benton, 1983a; Ezcurra & Novas, 2008), as represented by the Los Colorados Formation and correlated assemblages from other parts of the world (Fig. 7).

(2) The evolutionary tree of early dinosaurs

"Early dinosaurs" are broadly understood here as all putative representatives of the group collected from Ischigualastian strata, as well as younger dinosaurs, the position of which within Ornithischia, Theropoda, or Sauropodomorpha, is yet to be firmly established (Table 2). These include reasonably well-known forms such as Herrerasaurus ischigualastensis, Pisanosaurus mertii, Staurikosaurus pricei, Eoraptor lunensis, Saturna*lia tupiniquim*, and *Panphagia protos*, as well as more fragmentary taxa (Huene, 1910, 1942; Chatterjee, 1987; Long & Murry, 1995; Bonaparte et al., 1999; Fraser et al., 2002; Langer, 2004; Nesbitt et al., 2007). Pisanosaurus has always been considered an ornithischian dinosaur (Thulborn, 1971; Galton, 1972; Bonaparte, 1976), while Herrerasaurus and Staurikosaurus were assigned into the base of Saurischia by pre-cladistic works (Reig, 1963; Benedetto, 1973; Galton, 1977), although more specific affinities to either sauropodomorphs (Reig, 1970; Colbert, 1970; Van Heerden, 1978) or theropods

Table 2. Taxonomic assignment of "early dinosaurs", as recently given by different authors.

Taxon	Proposed affinity
Agnosphitys cromhallensis	Non-dinosaur; Fraser et al. (2002)
	Dinosauria (partim); nomen dubium; Langer (2004)
	Basal Theropoda; Yates (2007a)
	Basal Sauropodomorpha (Guaibasauridae); Ezcurra (2008)
Aliwalia rex	Eucnemesaurus fortis; Yates (2007a)
Alwalkeria maleriensis	Basal Saurischia (partin); Remes & Rauhut (2005)
Caseosaurus crosbyensis	Dinosauriformes Nesbitt et al. (2007)
Chindesaurus bryansmalli	Herrerasauridae Irmis <i>et al.</i> (2007a)
	Basal Theropoda; Yates (2007a)
	Basal Saurischia (partin); Nesbitt et al. (2007)
Eoraptor lunensis	Basal Theropoda; Sereno (1999); Ezcurra (2006)
	Basal Saurischia; Langer (2004); Yates (2005)
Guaibasaurus candelariensis	Basal Saurischia (Guaibasauridae); Bonaparte et al. (2007)
	Basal Theropoda; Yates (2007a), Langer et al. (2007a)
	Basal Sauropodomorpha; Ezcurra (2008)
Herrerasauridae	Basal Theropoda; Novas (1996); Sereno (1999)
	Non-dinosaur; Fraser et al. (2002)
	Basal Saurischia, Langer (2004); Yates (2005); Ezcurra (2006)
Herrerasaurus ischigualastensis	Herrerasauridae Novas (1992b)
Panphagia protos	Sauropodomorpha Martinez & Alcober (2009)
Pisanosaurus mertii	Ornithischia Sereno (1999); Butler et al. (2007)
Saltopus elginensis	Dinosauriformes Rauhut & Hungerb ühler (2000); Langer (2004)
Saturnalia tupiniquim	Stem-Sauropodomorpha; Langer & Benton (2006)
1 1	Basal Saurischia (Guaibasauridae); Bonaparte et al. (2007)
Sacisaurus agudoensis	cf. Ornithischia; Ferigolo & Langer (2007)
	Non-dinosaur; Brusatte et al. (2008a)
Silesaurus opolensis	cf. Ornithischia; Ferigolo & Langer (2007)
	Non-dinosaur; Langer & Benton (2006)
Spondylosoma absconditum	Non-dinosaur; Galton (2000)
	cf. Herrerasauridae; Langer (2004)
Staurikosaurus pricei	Herrerasauridae Novas (1992b)
Teyuwasu barberenai	Dinosauria (partim); nomen dubium; Langer (2004)

(Galton, 1973; Bakker & Galton, 1974) were also claimed. On the contrary, early cladistic studies (Fig. 9) depicted *Staurikosaurus* and *Herrerasaurus* basal to the Ornithischia+Saurischia dichotomy (Gauthier, 1986; Brinkman & Sues, 1987; Benton, 1990; Novas, 1992b), thus outside Dinosauria on its emerging monophyletic understanding (Gauthier *et al.*, 1989), whereas contemporaneous studies never questioned the ornithischian affinity of *Pisanosaurus* (Novas, 1989; Sereno, 1991b). These investigations set the basis to future research on basal dinosaur phylogeny, accepting the group as a monophyletic entity solely composed of Ornithischia and Saurischia, the latter including equally monophyletic Sauropodomorpha and Theropoda. Besides, Novas (1992b) placed *Herrerasaurus* and *Staurikosaurus* into a monophyletic Herrerasauridae, a hypothesis almost never contested since.

During the early nineties, new discoveries from the Ischigualasto Formation, including almost complete skeletons of *Herrerasaurus ischigualastensis* (Sereno & Novas, 1992, 1993; Novas, 1993, Sereno, 1993) and the first record of *Eoraptor lunensis* (Sereno *et al.*, 1993), were announced along with a new hypothesis of basal dinosaur relationships. This was advocated based on independent numerical analyses performed by Sereno *et al.* (1993; see also Sereno, 1999)

and Novas (1996) that found nearly identical results (Fig. 9). The Herrerasauridae was depicted as the sister-taxon of Neotheropoda, while *Eoraptor* was considered the basal-most theropod. Apomorphic traits supporting the theropod affinity of Eoraptor and Herrerasauridae were given as including caudally curved tooth crowns not expanded at the base, a broad axial intercentrum, elongated humerus and manus, deep extensor pits on the distal end of metacarpals I-III, and narrow metacarpal IV, as well as by typical predatory adaptations shared by herrerasaurids and theropods (Fig. 10), e.g. intramandibular joint, craniomandibular joint at about the same level as the tooth rows, and manual digits II and III with elongated penultimate phalanges and strongly curved unguals with enlarged flexor tubercles (Langer & Benton, 2006; Sereno, 2007b; but see Butler et al., 2007). More recently, Chindesaurus bryansmalli was described as a herrerasaurid (Long & Murry, 1995; Novas, 1997a; Sereno, 1999), a phylogenetic hypothesis accepted by most authors up to the late nineties. However, the suggestions that Chindesaurus forms a clade with either Herrerasaurus (Novas, 1997a) or *Staurikosaurus* (Sereno, 1999) were not supported by recent studies (Langer, 2004; Nesbitt et al. 2007; Bittencourt

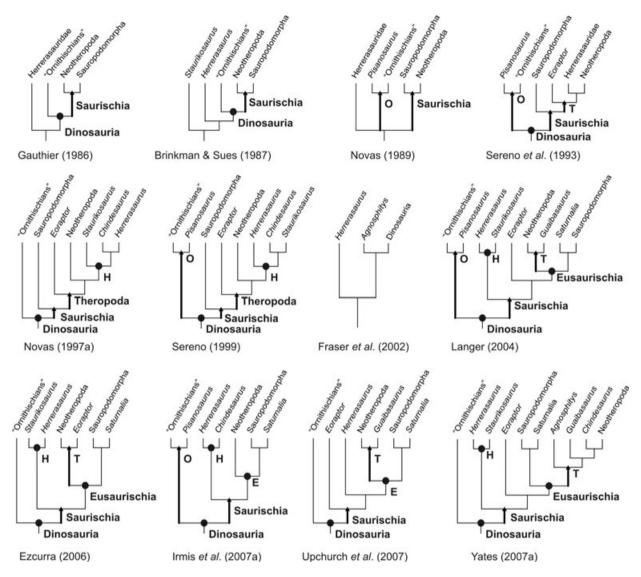


Fig. 9. Main alternative phylogenetic hypotheses depicting the interrelationships of "early dinosaurs", modified from the cited sources. Arrows indicate stem-based taxa and black circles node-based taxa. Names applied as in Table 1, not as in the referred publications. Abbreviations as follows: O, Ornithischia; T, Theropoda; H, Herrerasauridae; E, Eusaurischia.

& Kellner, 2009), which place the North American taxon basal to the more "typical" herrerasaurids.

Around the turning of the 20th Century, the description of new basal dinosauriforms such as *Saturnalia tupiniquim* and *Agnosphitys cromhallensis*, led to the proposal of novel phylogenetic hypotheses of basal dinosaur relationships (Fig. 9). Langer *et al.* (1999) described *Saturnalia* as the basal-most sauropodomorph, within alternative phylogenetic arrangements depicting *Herrerasaurus* and *Staurikosaurus* as either saurischians basal to the Theropoda+Sauropodomorpha dichotomy, or as a monophyletic sister taxon to Dinosauria. Fraser *et al.* (2002) described *Agnosphitys* as the sister taxon to Dinosauria, favouring a position of *Herrerasaurus* outside that clade, but these results were not replicated by any quantitative analyses performed since then.

In a comprehensive analysis of basal theropod phylogeny, Rauhut (2003) recovered *Eoraptor lunensis* and herrerasaurids as basal theropods, as first proposed by Sereno & Novas (1992). However, most subsequent studies, including some focused on basal theropods (Yates, 2005; Smith et al., 2007), contradicted that hypothesis of basal dinosaur relationships. Yates (2003b) conducted a cladistic study of basal sauropodomorphs, and found a new phylogenetic arrangement among saurischians where herrerasaurids were considered the sister group of all other components of the clade, termed Eusaurischia by Padian et al. (1999). Yates (2003b) also found Saturnalia tupiniquim as the most basal sauropodomorph, as previously claimed by Langer et al. (1999) and mainly accepted since. New comprehensive analyses by Langer (2004; see also Langer & Benton, 2006) independently came to similar results (Fig. 9). These corroborated

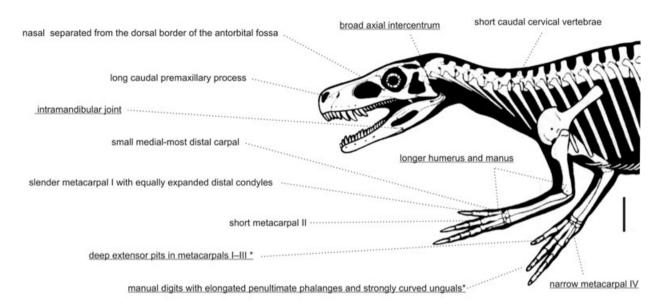


Fig. 10. Selected anatomical features of *Herrerasaurus ischigualastensis*, depicting a combination of apomorphic traits shared with Neotheropoda (underlined) and plesiomorphic states relative to the Eusaurischia condition (non underlined). Asterisks indicate traits also seen in basal ornithischians according to Butler *et al.* (2007). Skeletal reconstruction based on Sereno (1993). Scale bar = 10 cm.

the position of herrerasaurids as basal saurischians, adding *Eoraptor lunensis* as the sister taxon to Eusaurischia, and *Guaibasaurus candelariensis* as a basal theropod. Indeed, several eusaurischian apomorphies are lacking in herrerasaurids (Fig. 10) and/or *Eoraptor*, as exemplified by a short caudoventral premaxillary process, a nasal that possesses a caudolateral process and forms part of the dorsal border of the antorbital fossa, caudal cervical vertebrae longer than cranial trunk vertebrae, a large medial-most distal carpal, a stout metacarpal I with lateral distal condyle distally expanded, a long metacarpal II relative to metacarpal III, and an expanded distal end of the ischium (Langer & Benton, 2006).

Subsequent studies broadly agree with the above scenario (Irmis et al., 2007a; Nesbitt & Chatterjee, 2008; Martinez & Alcober, 2009), but differ in minor details (Fig. 9). In a study focused on the non-dinosaurian affinity of the putative coelophysoid Eucoelophysis baldwini (Sullivan & Lucas, 1999), Ezcurra (2006) placed herrerasaurids as non-theropod saurischians, but *Eoraptor* as a basal theropod, sister taxon of Neotheropoda. In a study of basal sauropodomorph phylogeny, Upchurch et al. (2007) placed both Herrerasauridae and Eoraptor as non-theropod saurischians, but considered the former group as the sister taxon of Eusaurischia. Yates (2007a, b) expanded his previous studies, adding Agnosphitys cromhallensis, Guaibasaurus candelariensis, Chindesaurus bryansmalli, and Eoraptor lunensis to an analysis of basal sauropodomorphs. The former three taxa were found as basal theropods, with Guaibasaurus as the sister taxon of a clade including Chindesaurus plus Neotheropoda, and Agnosphitys as the most basal theropod. Yet, the theropod affinity of *Chindesaurus* was challenged by Irmis et al. (2007a), who supported its more traditional relation to *Herrerasaurus*, both lying basal to the sauropodomorph/theropod dichotomy, as also suggested

by Langer (2004) and Nesbitt et al. (2009). More recently, the diversity of basal members of the sauropodomorph lineage was increased by the discovery of Panphagia protos (Martinez & Alcober, 2009) and the undescribed sister-taxon of Saturnalia tupiniquim (PVSJ 845; Ezcurra, 2008), both from the Ischigualasto Formation, of Argentina. Further, Ezcurra (2008) also included Agnosphitys and Guaibasaurus in that dinosaur lineage. Indeed, Bonaparte et al. (2007) has already proposed a close relation between Guaibasaurus and Saturnalia, forming Guaibasauridae at the base of Saurischia. However, Langer (2004) suggested the theropod, possibly coelophysoid, affinity of Guaibasaurus (see also Upchurch et al., 2007; Langer, Bittencourt & Schultz, 2007a; Bittencourt, 2008).

Several putative basal dinosaurs were never included in numerical phylogenetic analyses, and their affinities are open to scrutiny. Langer (2004) offered a comprehensive summary of these records, but this has to be updated with new information available since. Remes & Rauhut (2005) reassessed the affinity of Alwalkeria maleriensis, first described as a basal theropod (Chatterjee, 1987; Norman, 1990), but later regarded as a dinosaur of uncertain (Novas, 1989, 1997a) or eusaurischian (Langer, 2004) affinities. Those authors found that the holotype represents a chimera, including pseudosuchian and possible prolacertiform material, but also saurischian specimens. Aliwalia rex Galton, 1985b, on the other hand, previously regarded as a herrerasaurid (Galton, 1985b; Paul, 1988) or a dinosaur of dubious affinities (Sues, 1990; Galton & Van Heerden, 1998; Langer, 2004) was shown to represent a junior synonym of Eucnemesaurus fortis, therefore a basal sauropodomorph (Yates, 2007a). Nesbitt et al. (2007) recently reviewed the status of the isolated ilium previously assigned to Chindesaurus bryansmalli (Long & Murry, 1995), which constitutes the holotype of Caseosaurus

crosbyensis (Hunt et al., 1998) and considered the material undiagnostic above Dinosauriformes. Other putative early dinosaurs such as Saltopus elginensis, Spondylosoma absconditum, and Teyuwasu barberenai, have not been studied recently. Indeed, their uncertain affinities as proposed by Langer (2004) are provisionally accepted here (Table 2).

In conclusion, recent cladistic analyses of basal dinosaur relationships agree in various aspects, which are accepted by most of the authors mentioned above: (1) dinosaurs represent a monophyletic group exclusive of forms such as Lagerpeton chanarensis, Marasuchus lilloensis, Pseudolagosuchus major, and Silesaurus opolensis; (2) Dinosauria is composed of two main lineages, Saurischia and Ornithischia; (3) Pisanosaurus mertii is a basal ornithischian; (4) Herrerasaurus ischigualastensis and Staurikosaurus pricei belong into a monophyletic Herrerasauridae; (5) Eoraptor lunensis, Guaibasaurus candelariensis, and herrerasaurids are saurischians; (6) Saurischia includes two main groups, Theropoda and Sauropodomorpha; and (7) Saturnalia tupiniquim and Panphagia protos are basal members of the sauropodomorph lineage.

On the contrary, several aspects of basal dinosaur phylogeny remain controversial. These include the position of herrerasaurids, Eoraptor lunensis, and Guaibasaurus candelariensis as basal theropods or basal saurischians, and the affinity and/or validity of various more fragmentary taxa such as Agnosphitys cromhallensis, Alwalkeria maleriensis, Chindesaurus bryansmalli, Saltopus elginensis, Spondylosoma absconditum, and Teyuwasu barberenai. Other equally incomplete forms have been more thoughtfully studied, but while the affinities of Aliwalia rex are better understood, Caseosaurus crosbvensis continues to be problematic. In a reappraisal of the methodologies employed in recent analyses of basal dinosaur relationships, Sereno (2007b) highlighted that the lack of consensus regarding the same phylogenetic problematics is mainly due to differences in character/character-state choice and codification among authors. Indeed, it seems that more comprehensive studies, discussing these methodological issues, are necessary to achieve a better understanding of the phylogenetic relationships of basal dinosaurs. This is, in turn, essential to recognize the patterns leading to their early radiation and success during post-Triassic times.

(3) Geographical distribution of basal dinosaurs

The earliest records of dinosauromorphs and dinosauriforms based on body fossils, and also most of the trustworthy records of the earliest dinosaurs come from southern South America, especially Argentina (e.g. Bonaparte, 1975; Sereno & Novas, 1992; Sereno & Arcucci, 1993, 1994; Novas, 1992b, 1996; Langer et al., 1999; Galton, 2000; Rogers et al., 2001; Langer, 2004; Ferigolo & Langer, 2007; Martinez & Alcober, 2009). However, relatively few sites representative of terrestrial ecosystems of that time are known (Hammer, Collinson & Ryan, 1990; Lucas, 1998; Rogers et al., 2001; Weishampel et al., 2004) and no biogeographic hypothesis concerning the area of origin of the dinosaurian clades can be robustly tested (Parker et al., 2005). Nonetheless, whereas almost all south-Pangean tetrapod-bearing deposits

of Carnian age (Langer, 2005b) bear undisputed, even if inconspicuous dinosaur records, the north-Pangean scenario is rather different, with no dinosaur positively identified in coeval tetrapod assemblages. Accordingly, an admittedly tentative scenario can be drawn, hinting at a southern Pangean origin of dinosaurs.

Obviously, any biogeographical picture of dinosaur origins has to be backed up by the current phylogenetic hypotheses depicting the relationships of the basal members of the group and its sister taxa. Accordingly, recent finds of basal dinosauromorphs in Europe (Fraser et al., 2002; Dzik, 2003) and North America (Ezcurra, 2006; Irmis et al., 2007a; Nesbitt & Chatterjee, 2008) came with new phylogenetic proposals, and indicate that those animals had a broader geographical and chronostratigraphic distribution than previously thought. Hypotheses that support an inclusive clade of basal dinosauriformes (i.e. Silesauridae) as the sister taxon to Dinosauria (Nesbitt et al., 2007; Brusatte et al., 2008a) face the problem of a Ladinian ghost-lineage of "stemdinosaurs" (Fig. 3A), but are roughly in agreement with the southern origin scenario. Spondylosoma absconditum, from south Brazil, could fill that temporal gap, but its atypical morphology and uncertain affinity (Langer, 2004) prevent further scrutiny. The alternative pectinate topology (Ezcurra, 2006) overcomes the ghost-lineage problem, but suggests that north Pangean taxa represent the immediate outgroups to Dinosauria (Fig. 3A), jeopardizing the "out of south Pangea" model of dinosauromorph/dinosauriform/dinosaur radi-The record of Ladinian-Carnian "dinosauriform/dinosaur" footprints in various parts of the world (Melchor & De Valais, 2006; Thulborn, 2006; Marsicano et al., 2007) also hints at a broader distribution of these basal forms.

Late Triassic dinosaur records as a whole include body fossils from Europe, North and South America, India, Africa, and East Asia (Weishampel et al., 2004), as well as putative tracks from Australia (Thulborn, 2000, 2006). This is congruent with the geographic configuration of the time (Fig. 7), when the Pangea Supercontinent and the lack of extensive oceanic barriers would favour biotic expansion (Shubin & Sues, 1991). Indeed, several non-dinosaur tetrapod clades also achieved a widespread distribution during the Late Triassic and Early Jurassic (Benton, 1993), but it is important to note that no dinosaur clade had a truly global distribution during Late Triassic times, especially in the Carnian Stage (Nesbitt et al., 2007), even if only the areas with tetrapod-bearing sites are considered. The biogeographic patterns of early dinosaur radiation are, in fact, better analyzed having the proposed subdivisions of the group as a template.

The osteological record of Triassic ornithischians (Fig. 7) is restricted to three Norian forms: the South African *Eocursor parvus* (Butler *et al.*, 2007), an unnamed heterodontosaurid from Patagonia (Baez & Marsicano, 2001), and *Pisanosaurus mertii*, from northwestern Argentina (Casamiquela, 1967; Bonaparte, 1976), the latter of which may come from significantly older deposits. Various other remains, mostly isolated

teeth, from either Europe (Godefroit & Cuny, 1997; Godefroit & Knoll, 2003) or North America (Chatterjee, 1984; Hunt, 1989; Hunt & Lucas, 1994; Heckert, 2002, 2004) had been assigned to the group. Along with footprints from North America, Europe, and southern Africa, these may hint at a broader Norian-Rhaetian geographical distribution of ornithischians. Yet, neither the isolated teeth nor the footprints can be unequivocally assigned to the group (Parker et al., 2005; Butler et al., 2006; Irmis et al., 2007b). Accordingly, as discussed by Irmis et al. (2007b), ornithischians do not seem to have been very diverse or abundant through the Triassic, and certain hypotheses of relationship (Sereno, 1991b, 1999; Xu et al., 2006) imply large gaps in their fossil record. On the contrary, the usually accepted basal position of *Pisanosaurus* is in accordance with its older age, as is the possible basal position of heterodontosaurids (Butler, Upchurch & Norman, 2008) and Eocursor (Butler et al., 2007) in relation to other ornithischians. The suggested heterodontosaurid affinity of *Pisanosaurus* (Bonaparte, 1976; Galton, 1986; Crompton & Attridge, 1986; Butler et al., 2008) implies a minimal ghost-lineage for Genasauria sensu Butler et al. (2008), but is also in general agreement with a south Pangean origin of ornithischians. Indeed, Laurasian occurrences of the group can not be confirmed before the Early Jurassic (Irmis et al., 2007b), when basal thyreophorans occur in North America, Europe, and Asia (Norman, Witmer & Weishampel, 2004a; Irmis & Knoll, 2008). A different picture emerges with the tentative placement of Sacisaurus agudoensis and especially Silesaurus opolensis as the most basal ornithischians (Ferigolo & Langer, 2007), but this hypothesis is still to be backed up by numerical phylogenetic analyses. In any case, the poorly documented early history of ornithischians prevents any accurate biogeographic approach. According to Irmis et al. (2007b), possible explanations for their rarity in Late Triassic rocks (e.g. sample bias, differential environmental occupation, systematic imprecision) are inconclusive.

Triassic saurischians have a much broader geographic distribution (Rauhut & Hungerbühler, 2000; Langer, 2004; Nesbitt et al., 2007). Indeed, basal members of the group, and putative members of the theropod and sauropodomorph lineages occur as body fossils in various Carnian beds known from south Pangea (South America, southern Africa, and India) as well as in Norian-Rhaetian deposits of all continents except Australia and Antarctica (Fig. 7). However, most records of "basal saurischians" are, in fact, records of saurischians of uncertain affinities, and only Eoraptor lunensis and herrerasaurs have been, under certain phylogenetic hypotheses, positively placed basal to Eusaurischia. Well-known herrerasaurids are restricted to the South American Carnian (Langer, 2004; Bittencourt & Kellner, 2009), including Herrerasaurus ischigualastensis and Staurikosaurus pricei. The clade remains unidentified in the relatively well-known post-Ischigualastian deposits of that continent, hinting at its restricted stratigraphic distribution. Yet, herrerasaurids have been identified in Norian beds of western USA (Long & Murry, 1995; Hunt et al., 1998; Irmis et al., 2007a; Nesbitt & Chatterjee, 2008), which would

represent the younger records of the group. In addition, given that the affinity of *Chindesaurus bryansmalli* to either of the South American herrerasaurids has been questioned (Langer, 2004; Bittencourt & Kellner, 2009), that North American herrerasaur would most probably represent the remnant of a lineage parallel to the typical members of the group, and not a more derived outcome of that radiation. On the contrary, the latter seems to be the case for the specimen described by Nesbitt & Chatterjee (2008), which bears herrerasaurid apomorphies.

If herrerasaurids and/or *Eoraptor lunensis* are treated as theropods, the group would fit the "out of South Pangea" radiation pattern, with a well-known record of basal forms in the Carnian of South America. In the alternative arrangement (Langer, 2004), the oldest theropod, i.e. the coelophysoid "Camposaurus arizonensis" (Nesbitt et al., 2007), would not only come from North America, but also from Norian-age deposits. If not filled by herrerasaurids and/or Eoraptor this stratigraphic gap in theropod distribution is unexpected, given the occurrence of basal members of the sauropodomorph lineage in the Carnian (Langer et al., 1999; Ezcurra, 2008; Martinez & Alcober, 2009), and the abundance of both saurischian groups later in the Triassic (Tykoski & Rowe, 2004; Galton & Upchurch, 2004). Indeed, mainly represented by coelophysoids (but see Nesbitt & Chatterjee, 2008), theropods become abundant during Norian-Rhaetian times (Fig. 7), with body fossils recorded in North America (Jenkins et al., 1994; Nesbitt et al., 2007), Europe (Rauhut & Hungerbühler, 2000; Ezcurra & Cuny, 2007), Argentina (Arcucci & Coria, 2003; Ezcurra & Novas, 2007a), India (F. E. Novas, personal observations), and perhaps South Africa (Ray & Chimsamy, 2002). The possible theropod affinity (Yates, 2007a, b) of controversial Norian taxa from Europe (Agnosphitys cromhallensis), North America (Chindesaurus bryansmalli), Brazil (Guaibasaurus candelariensis), and India (aff. Guaibasaurus) does not significantly change this distribution pattern. In comparison to the more abundant sauropodomorphs, osteological records of theropods are lacking in Norian-Rhaetian deposits from southwest Asia (Nam Phong Formation), suggesting that Pangean far-east was first reached by the herbivorous/omnivorous branch of Saurischia. Yet, this fossil assemblage is imperfectly known (Buffetaut et al., 2000), and the absence of theropods might simply represent a circumstantial sample bias. The scarcity of theropod body fossils of Late Triassic age in southern Africa is somewhat filled by ichnological evidence (Ellenberger, 1974; Olsen & Galton, 1984; Raath et al., 1990), and also inferred from their well-known Early Jurassic record (Raath, 1969; Bristowe & Raath, 2004; Yates, 2005). Possible theropod footprints are also known form Norian-Rhaetian deposits of other parts of the world (Gatesy et al., 1999; Haubold & Klein, 2002; Demathieu & Demathieu, 2004; Thulborn, 2006), but several of them have been questioned (King & Benton, 1996; Marsicano et al., 2007; Lucas, 2007; Nesbitt et al., 2007), given their possible assignment to non-dinosaurian dinosauromorphs. In any case, the overall record leads to a scenario of low abundance of Carnian theropods, followed

by a significant Norian radiation, when the group occupied most parts of Pangea.

Sauropodomorphs are surely the most abundant dinosaur group of Triassic times. Basal members of the lineage, i.e. Saturnalia tupiniquim and its allies, come from Ischigualastian beds of South America (Langer et al., 1999; Da Rosa et al., 2006; Ezcurra, 2008; Martinez & Alcober, 2009), and possibly southern Africa (Raath, 1996). This record could be enhanced by the "prosauropods" of the Lower Maleri Formation referred to by Kutty & Sengupta (1989), but these have not been mentioned in more recent studies (Kutty et al., 2007), which refer the Upper Maleri "prosauropods" to aff. Guaibasaurus. Assuming the above identifications as correct, a southern radiation of "Saturnalia-like" forms may have preceded the Norian diversification of true sauropodomorphs. The basal-most members of that group, Pantydraco caducus and Thecodontosaurus antiquus (Yates, 2007a, b), come from fissure-filling deposits of England and Wales of alleged Carnian age, but this occurrence better fits the much broader distribution of later sauropodomorphs (Fig. 7). Indeed, the Norian-Rhaetian record of the group excludes only Antarctica, Australia, and continental North America (Vickers-Rich et al., 1999; Galton & Upchurch, 2004; Nesbitt et al., 2007). The former two areas, however, lack well-sampled tetrapod faunas of that age, and the absence of sauropodomorphs could represent a sampling bias. Indeed, the group can be said to have had a nearly global Norian distribution, but this was not uniform through time and space. Most of the basal, non-Plateosauria (sensu Yates, 2007a) taxa were recorded in Europe (Yates, 2003b,c; Galton & Upchurch, 2004; Galton, 2007), while more derived forms are widespread (Yates, 2007a, b; Galton & Upchurch, 2004; Leal et al., 2004; Pol & Powell, 2007a). In this context, the lack of sauropodomorphs in the Norian of continental North America (Nesbitt et al., 2007), though not in Greenland (Jenkins et al., 1994), is intriguing. Indeed, this seems to represent a true biogeographic pattern, given the abundance of wellsampled tetrapod-bearing deposits of that age in the region. The occurrence of the latest basal dinosauromorphs (Irmis et al., 2007a) and probable herrerasaurs (Nesbitt & Chatterjee, 2008) in those faunas may also result from the causes that drove this pattern. As for basal sauropods, previous studies suggested that their distribution was initially restricted to southeastern Asia, expanding throughout Pangea by the Late Triassic-Early Jurassic (Gillette, 2003). Yet, recent phylogenetic hypotheses (Yates, 2007a, b; Smith & Pol, 2007; Upchurch et al., 2007) have positioned south Pangean forms like Antetonitrus ingenipes, Blikanasaurus cromptoni, Lessemsaurus sauropoides, and Melanorosaurus readi, close to, or at the base of Sauropoda. This suggests a wider distribution of early members of the group, a pattern that seems to fit better the footprint record (Wilson, 2005). In any case, most Triassic ichnological evidence of sauropodomorphs was considered poorly substantiated (Lockley et al., 1994; Rainforth, 2002, 2003).

IV. ECOLOGY OF THE DINOSAUR RADIATION

(1) The Triassic scene

During the Triassic, following the Late Permian maximum coalescence of Pangea, most continental areas remained forming a single landmass (Scotese, 2002; Golonka, 2002; Blakey, 2006). Towards the end of the period, major rift zones started to develop, especially along the Atlantic margins of North America and North Africa, accounting for the separation between Laurasia and Gondwana (LeTourneau & Olsen, 2003; Golonka, 2007). Besides, the climate experienced a trend towards higher instability compared to Paleozoic settings (Holser & Magaritz, 1987; Kent & Muttoni, 2003). The Triassic palaeoclimate was reviewed in various landmark publications (Tucker & Benton, 1982; Hallam, 1985; Parrish, 1993; Crowley, 1994; Golonka & Ford, 2000), which suggest a warm period, when polar ice caps were absent (Frakes, Francis & Syktus, 1992). Further, a latitudinal zonation seems to have been present, with an arid equatorial/tropical belt, a seasonally humid temperate zone, and mainly humid higher latitudes (Hallam, 1985; but see Fraser, 2006). In the second half of the period, a highly seasonal (monsoonal) humid climate prevailed over various parts of the supercontinent (Parrish, 1993). Triassic biotas reflect the transitional nature of the time interval (Anderson & Anderson, 1993; Fraser, 2006), particularly when terrestrial tetrapod faunas are considered. The period starts with the impoverished remaining diversity of the end-Permian mass extinction (Benton, 2003), ending up with an essentially modern fauna, that includes the first representatives of the chelonian, lepidosaur, crocodilian, avian (in the form of dinosaurs), and mammal lineages.

Part of the Triassic tetrapod diversity was inherited from the Permian, when dicynodonts and limnarchian temnospondyls reached their climax (King, 1988; Milner, 1993). These groups experienced a later diversification within the Triassic, along with the first radiation of lineages of latest Permian origin, like procolophonoids (Spencer & Benton, 2000), "protorosaurs" (Dilkes, 1998), archosaurs (Gower & Sennikov, 2000), and cynodonts (Botha, Abdala & Smith, 2007). These tetrapod groups diversified through the Early Triassic, composing the core of the Middle Triassic predinosaur terrestrial palaeocomunities; the "Kannemeyeroid epoch" of Ochev & Shishkin (1989). An example of such faunas is known from the Chañares Formation, Argentina (Bonaparte, 1982; Rogers et al., 2001) that is dominated by herbivorous cynodonts (Massetognathus) and dicynodonts (*Dinodontosaurus*), along with predatory cynodonts (*Chiniquodon*) and archosaurs (proterochampsids and "rauisuchians"). Nearly coeval faunas were recorded in Brazil, Russia, and Southern Africa, further including a variety of limnarchians, procolophonids, and rhynchosaurs (Ochev & Shishkin, 1989; Lucas, 1998; Abdala & Ribeiro, 2003). In addition, as previously discussed, the Chañares fauna also includes the highest diversity of basal dinosauromorphs (Romer, 1971, 1972a, b; Bonaparte, 1975; Sereno & Arcucci, 1993, 1994).

The oldest known dinosaurs are recorded in a particular faunal context, in which rhynchosaurs, especially the genus Hyperodapedon, became dominant primary consumers of various terrestrial faunas worldwide (Romer, 1962; Benton, 1983b). These were recorded in the Hyperodapedon Assemblage-Zone of the Santa Maria Formation (Fig. 11A), the lower part of the Ischigualasto Formation, the Lossiemouth Sandstone Formation, and the Lower Maleri Formation (Langer, 2005b). Apart from rhynchosaurs and the first dinosaurs, these faunas collectively encompass limnarchian temnospondyls (Marsicano, 1999; Sengupta, 2003), various archosaurs such as proterochampsids (Price, 1946; Sill, 1967), "rauisuchians" (Huene, 1942; Alcober, 2000), poposauroids (Alcober & Parrish, 1997), aetosaurs (Heckert & Lucas, 2002), phytosaurs (Chatterjee, 1978), crocodylomorphs (Bonaparte, 1982; Ezcurra, Lecuona & Irmis, 2008), and ornithosuchids (Benton & Walker, 1985), carnivorous (Martinez, May & Forster, 1996; Bonaparte & Barberena, 2001; Abadala & Gianinni, 2002) and herbivorous (Bonaparte, 1962; Chatterjee, 1982; Hopson, 1985) cynodonts; as well as dicynodonts (Cox, 1965). A similar faunal content was recorded in putatively coeval faunas that lack rhynchosaurs and dinosaurs such as that of Krasiejów, Poland (Dzik & Sulej, 2007), and the base of the Irohalene Member (Timesgadiouine Formation, Argana Basin), Morocco (Jalil, 1996). In fact, apart from the appearance of some archosaur groups, and the dominance of rhynchosaurs, the oldest dinosaur-bearing terrestrial faunas are not significantly different from those of Middle Triassic age.

Dinosaurs remain inconspicuous in vounger faunas of Norian age, as seen at the base of the Los Colorados Formation (Caselli, Marsicano & Arcucci, 2001) and the Caturrita Formation (Langer et al., 2007b), in South America, and in some possibly coeval North American fossil assemblages (Langer, 2005b), i.e. Sanfordian faunas of the Newark Supergroup; Camp Springs Member, Dockum Group; and Popo Agie Formation (Huber, Lucas & Hunt, 1993; Lucas, 1998). These faunas include metoposaurids, procolophonids, sphenodontians, Hyperodapedon, dicynodonts, traversodontid and mammal-like cynodonts, as well as various pseudosuchians (aetosaurs, phytosaurs, poposauroids, and possible "rauisuchids"). Later Norian deposits include a greater number of dinosaur records, within a slightly dissimilar faunal context; the "Prosauropod" Empire of Benton (1983a). As recorded from the top of the Los Colorados Formation, the fauna of La Esquina (Bonaparte, 1982; Caselli et al., 2001) includes some of the oldest turtles, along with crocodyliforms, "remaining" pseudosuchian lineages (aetosaurs, ornithosuchids, "rauisuchians"), and mammallike cynodonts (Fig. 11B). Putatively coeval faunas of other parts of the world, especially South Africa (Anderson, Anderson & Cruickshank, 1998), Europe (Benton, 1994a), and North America (Long & Murry, 1995), further include various temnospondyls and phytosaurs, inconspicuous dicynodonts (Dzik et al., 2008), the latest traversodontids (Hopson, 1984), as well as the first mammals (Lucas & Luo, 1993).

(2) Lucky break?

Palaeoecological aspects of the early radiation of dinosaurs and its correlation to Late Triassic extinctions and corresponding biotic/environmental changes have been addressed by various classical and more recent studies (Colbert, 1958; Benton, 1983a; Charig, 1984; Olsen et al., 2002; Tanner, Lucas & Chapman, 2004; Brusatte et al., 2008a, b). Focus has been given to two inferred mass extinction events, at the Carnian-Norian and Triassic-Jurassic boundaries, and two alternative scenarios for the rise of the dinosaurs, the so-called "competitive" and "opportunistic" models. Studies from the mid-late 20th Century postulated that the replacement of various tetrapod groups, notably pseudosuchians and therapsids, by dinosaurs was a long-term affair driven by competition during the Late Triassic (Cox, 1967; Charig, 1980; Bonaparte, 1982). Its outcome would have been the dominance of dinosaurs over terrestrial ecosystems from Norian/Jurassic onwards, thanks to their "superiority" relative to the outcompeted contemporary tetrapods, pushed to extinction. Usually, the improved locomotory capability of the fully erect, bipedal early dinosaurs was considered the most notable advantage of the group (Charig, 1972, 1984), but their inferred advanced physiology has also been mentioned (Bakker, 1971). From the 1980s onwards, Benton (1983a, 1984, 1991) advocated an alternative model, based on which the Triassic radiation of dinosaurs was faster, opportunistically occupying adaptive zones emptied by the extinction of rhynchosaurs, therapsids (dicynodonts and some cynodonts), and pseudosuchians (phytosaurs, aetosaurs, rauisuchians). More recently, Brusatte et al. (2008a) demonstrated that Norian pseudosuchians occupyied more morphospace and showed similar rates of character evolution compared to dinosauromorphs/ dinosaurs. Indeed, this dismisses the classical "competitive" model, based on which those archosaurs were gradually replaced by dinosaurs. Yet, the scenario seems to be more complex in terms of patterns and timing of biotic turnovers, as discussed below.

Of the two proposed Late Triassic extinction events (Benton, 1986a, 1997), the end-Triassic is much better documented in the literature than the end-Carnian, which is often contested as minor or non-existent (Olsen & Sues, 1986; Olsen, Shubin & Anders, 1987; Hallam, 1990; Fraser & Sues, 1994; Hunt et al., 2002). Classical studies reveal the final demise of conodonts and a severe reduction in the diversity of sponges, scleractinian corals, molluscs (ammonoids, gastropods, and bivalves), and brachiopods in the sea (Hallam, 1981; Raup & Sepkoski, 1982; Sepkoski, 1982, 1990), along with extinctions of insects (Benton, 1989) and tetrapods on land (Olsen & Sues, 1986; Benton, 1994b). Causes proposed for the end-Triassic mass extinction range from sea level change (Hallam, 1990), to the impact of one or more extraterrestrial bolides (Olsen et al., 2002) and the establishment of the Central Atlantic Magmatic Province (Marzoli et al., 1999). The latter two might have led to an increase in the levels of atmospheric CO_2 , and so "greenhouse" warming (McElwain, Beerling & Woodward,




Fig. 11. Reconstruction of two dinosaur-bearing fossil assemblages of the South American Late Triassic. (A) Alemoa fauna (Santa Maria Formation), Carnian of south Brazil, depicting from left to right the aetosaur Aetosauroides sp.; the rhynchosaur Hyperodapedon mariensis; the stem-sauropodomorph Saturnalia tupiniquim (group on background); the cynodont Prozoostrodon brasiliensis (in front), and the herrerasaurid Staurikosaurus pricei. (B) La Esquina fauna (Los Colorados Formation), Norian of northwestern Argentina, depicting on the left (from back to front), a group of the sauropodomorph Riojasaurus incertus; the "rauisuchid" Fasolasuchus tenax, and the cynodont Chaliminia musteloides; on the right (from back to front), the crocodyliform Hemiprotosuchus leali, and the basal theropod Zupaysaurus rougieri subduing the ornithosuchid Riojasuchus tenuiceps. Drawings by Jorge Blanco.

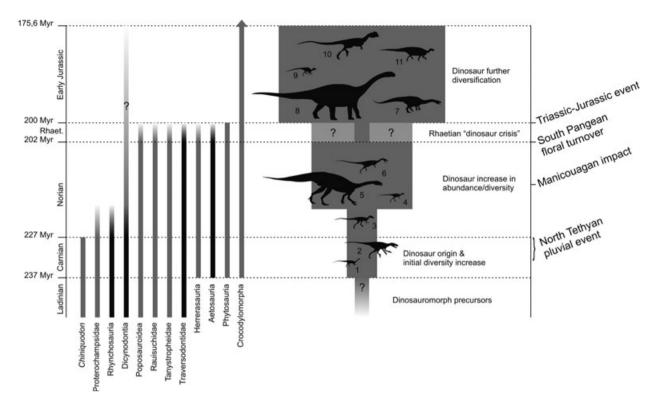


Fig. 12. Distribution of medium to large sized terrestrial amniotes along the Late Triassic and Early Jurassic and the rise of dinosaurs. Timeline from Gallet et al. (2003). Distribution of carnivorous (grey columns) and herbivorous/omnivorous (black columns) tetrapods modified from Benton (1994a), according to Dilkes (1998), Abdala & Giannini (2002), Abdala & Ribeiro (2003), Thulborn & Turner (2003), Lucas & Tanner (2005), Langer et al. (2007c), and Brusatte et al. (2008a). 1, Saturnalia tupiniquim; 2, Herrerasaurus ischigualastensis; 3, Guaibasaurus candelariensis; 4, Eocursor parvus; 5, Plateosaurus engelhardti; 6, Liliensternus liliensterni; 7, Massospondylus carinatus; 8, Vulcanodon karibaensis; 9, Heterodontosaurus tucki; 10, Dilophosaurus wetherilli; 11, Scelidosaurus harrisoni. Silhouettes (roughly at the same scale) adapted from various sources. Mys, million years before recent; Rhaet., Rhaetian.

1999). Yet, Tanner *et al.* (2004; see also Bambach, Knoll & Wang, 2004) compiled evidence to reject what they call "the myth of a catastrophic extinction at the Triassic-Jurassic boundary". Indeed, as already hinted by some (Benton, 1994b; Cuny, 1995; Ezcurra & Cuny, 2007), although various well-known Triassic amniote groups have no Jurassic record, some might have gone extinct before the Triassic upper boundary (Fig. 12).

The pioneering studies of Benton (1983a, 1986a, 1989, 1994b), which first challenged the long-term "competitive" model of dinosaur radiation, also advocated that the main turnover of terrestrial faunas occurred at the Carnian-Norian, rather than at the Triassic-Jurassic boundary. This would have been characterized by the extinction of various tetrapod groups, connected to climatic/floral changes (Tucker & Benton, 1982). Problems related to that model include: (1) new data suggest the survival, at least until the initial stages of the Norian, of taxa believed to have gone extinct at the end of the Carnian (Fig. 12); (2) lack of synchronicity between the climatic/ floral changes of north and south Pangea. Indeed, dicynodonts occur in Norian faunas of South (Langer et al., 2007c) and North America (Long & Murry, 1995), in the latest Triassic of Poland (Dzik et al., 2008), and perhaps in much younger

assemblages as well (Thulborn & Turner, 2003). In addition, the Caturrita Formation, of south Brazil, has yielded the latest (Norian) remains of proterochampsid archosaurs and rhynchosaurs (Langer et al., 2007c), while lagerpetonids and herrerasaurids were recorded in the Norian of USA (Irmis et al., 2007a; Nesbitt & Chatterjee, 2008; Nesbitt et al., 2009). The diversity of chiniquodontid cynodonts, on the other hand, has been reduced to a single genus of Anisian-Carnian distribution in South America and southern Africa (Abdala & Giannini, 2002; Abdala & Smith, 2009). Accordingly, its absence in Norian strata does not represent the demise of a well-established lineage, as is also the case of single-genus "families" such as Pisanosauridae and Scleromochlidae (Benton, 1994b). On the other hand, it is important to stress that rhynchosaurs and dicynodonts get less common in Triassic faunas after the Carnian. This abundance shift, rather than their extinction, could indeed provide some evidence for a biological crisis at the Carnian-Norian boundary. In the marine realm, classical studies suggested that invertebrate extinctions were not conspicuous at the end of the Carnian (Simms & Ruffell, 1990), only few groups suffering a moderate loss of diversity (Schäfer & Fois, 1987; Smith, 1988). Yet, more recent data on the so-called Reingraben Turnover suggest that a major

restructuring of marine ecosystems occurred at the Carnian-Norian boundary (Hornung & Brandner, 2005; Stanley, 2006; Hornung, Krystyn & Brandner, 2007b).

Despite Cornet & Olsen's (1990) statement against significant floristic changes across the Carnian-Norian boundary, this is assumed in a climate-driven fashion by the biotic substitution model of Benton (1983a). Most authors agree on the occurrence of a monsoonal humid phase (Fig. 12), minimally affecting the northern Tethyan realm during the mid-late Carnian (Simms, Ruffel & Johnson, 1994; Hornung et al., 2007a). Yet, although a humid phase was also recorded in the Late Triassic of other parts of the world, it seems to have lasted until later within the period in those areas. Prochnow et al. (2006) suggest that approximately during the deposition of the Petrified Forest Member of the Chinle Formation, presently considered of Norian age (Nesbitt et al., 2007), western North America was experiencing a period of increasing humidity. Similarly, the Santa Maria Supersequence, in south Brazil, shows the progressive replacement of an ephemeral anastomosed fluvial-lacustrine system by a perennial braided fluvial system throughout the Carnian and Norian (Holz & Scherer, 2000; Zerfass et al., 2003), whereas the Norian upper third of the Ischigualasto Formation bears evidence of a humidity peak, based on plant taphonomy and the occurrence of argilitic palaeosols (Colombi & Parrish, 2008). Besides, Dicroidiumfloras occur through the entire sequence, as is also the case in other parts of south Pangea (White, 1990; Anderson & Anderson, 1993), while bennettitaleans and conifers only dominate after the Norian (Fig. 12).

What seems to occur during the Norian is a rise in the abundance of dinosaurs (Fig. 12). These are inconspicuous in Carnian faunas, representing about 5% of tetrapod fossils collected in the Hyperodapedon Assemblage-Zone of the Santa Maria Formation (Azevedo, Schultz & Barberena, 1990; Langer et al., 2007c) and the lower third of the Ischigualasto Formation (Bonaparte, 1982; Rogers et al., 1993). Carnivorous dinosaurs were proportionally more abundant, representing nearly 40% of all terrestrial meateaters, and half of the medium- to large-sized predators of the latter assemblage (Rogers et al., 1993). By contrast, dinosaurs represent from 25 to 60% of the terrestrial tetrapods of classical Norian faunas (Benton, 1983a), notably in South Africa (Kitching & Raath, 1984), Argentina (Bonaparte, 1982), and Europe (Benton, 1994a). This is better documented for saurischians, especially with the notable radiation of "prosauropods". However, dinosaurs are still minor components of possibly older Norian faunas such as that of the Caturrita Formation (Langer et al., 2007c), where they represent about 15% of the known diversity. Although the total number of dinosaurs registered in the Norian is at least three times higher than in the Carnian, Ezcurra & Novas (2008) emphasize that dinosaur diversity in the Ischigualasto Formation surpasses that of most Norian stratigraphic units (Fig. 7). This may imply that their radiation in the latter stage resulted in a more abundant and disparate (Brusatte et al., 2008b), but not necessarily more diverse, dinosaur

fauna, leaving the greater total diversity of Norian dinosaurs to be explained based on the existence of more tetrapod-bearing sites of that age. Yet, various main dinosaur groups appear to have originated and/or radiated during the Norian, as is the case for heterodontosaurids, coelophysoids, and "prosauropods".

Moreover, as discussed by Novas (1997b; contra Benton, 1983a), the Late Triassic dinosaur rise did not occur in an empty ecospace. Instead, dinosaurs radiated during the Ischigualastian despite the high diversity and abundance of other tetrapods. Especially in the case of carnivores, it is difficult to deny a degree of overlap in the use of food resources by sympatric species of similar size (Glen & Dickman, 2008); whereas modern analogues suggest that feeding niche overlap is less significant among herbivores (Plumptre, 1996; Begon, Harper & Townsend, 1996, p. 778). In this context, it is possible to envisage strictly herbivorous Triassic dinosaurs, which were not many (see Section IV.3), using plant resources not previously exploited in full. Yet, counterevidence is given by the non-overlap of the rhynchosaur bearing Norian assemblages with younger faunas of that age (Fig. 12), in which dinosaurs are more abundant (Langer, 2005a). In this context, the Norian radiation of herbivorous dinosaurs could be linked to ecological release, given the extinction of rhynchosaurs (see also Brusatte et al., 2008b). The corollary, as suggested by Novas (1997b), is that competitive pressure of nondinosaur herbivores may account for the low abundance of herbivorous dinosaurs in the Carnian.

Whatever the physical causes of the end-Triassic event, direct "extermination" is unlikely to have been the only agent of the extinctions. Instead, the exacerbation of biotic interactions (including competition) in a changing environment probably also played a major role. In that context, the already abundant and diverse dinosaurs may have had the key adaptations to succeed and expand, within the shifting environment that drove various other tetrapods towards extinction. This is the second explanation offered by Brusatte et al. (2008a) accounting for the extinction of pseudosuchians, and not dinosaurs, at the Triassic-Jurassic boundary. It implies a circumstantial "superiority" of dinosaurs, while historical burden enforces the reference to a fully erect gait (Charig, 1972) and/or advanced physiology (Bakker, 1971; Ward, 2006) within the set of dinosaur "advantages". This explanation is preferred here, given that the first is based on "chance" (Brusatte et al., 2008a), which just reflects cases "when our knowledge does not suffice for prediction" (Popper, 1959). In fact, as acknowledged by Popper (1959): we may not infer from the fact that an event is chance-like that its elements are 'due to chance'. This is because "chance" and lack of knowledge produce the same signatures, and can not be set apart in practice. In our understanding, opportunistic and competitive scenarios of dinosaurs rise are not mutually exclusive, and competition may have played an important role in that radiation episode. Not as a long-term affair, but triggered by the physical events ultimately linked to the end-Triassic extinction.

Although the Early Jurassic total diversity of dinosaur genera is not significantly higher than the Late Triassic (Wang & Dodson, 2006), it is usually accepted that another pulse of dinosaur radiation followed the Triassic-Jurassic extinction (Olsen et al., 2002). This is better measured by the origin of certain lineages and exploitation of new ecological roles (Fig. 12). Among saurischians, large carnivores (Ezcurra & Novas, 2007a) and large quadruped herbivores (Yates & Kitching, 2003) were already known in the latest Triassic. In fact, the record of *Zupaysaurus* (Ezcurra & Novas, 2007a), and studies of Brusatte et al. (2008b), falsifies the hypothesis of theropod size increase due to ecological release after the Triassic-Jurassic boundary (Olsen et al., 2002; Lucas & Tanner, 2005). Yet the Early Jurassic saw the radiation of the Dilophosaurus-clade (Smith et al., 2007) and further acquisition of typical graviportal traits among sauropods (Barrett & Upchurch, 2007). The radiation of ornithischians was more notable, with heterodontosaurids attaining their diversity peak and the origin of both neornithischians and thyreophorans (Butler et al., 2007). The latter represents the debut of quadrupedal armoured forms, within a morphospace previously unoccupied by dinosaurs.

In conclusion, the radiation of dinosaurs comprises at least three landmark moments (Fig. 12), mainly characterized by early diversification (Carnian); increase in diversity and, especially, abundance (Norian); and occupation of new niches (Early Jurassic). As previously mentioned, the Carnian diversification did not occur in an empty ecospace, but despite the abundance and diversity of contemporary tetrapods. The Norian increase in dominance might be connected to climatic/ floristic changes and to the extinction of herbivorous forms such as rhynchosaurs, but the timing of these events needs further investigation. The subtle Jurassic diversification, on the other hand, seems to have occurred in the aftermath of an extinction event (Brusatte et al., 2008a). Indeed, this might be an example of opportunistic radiation into released ecospace (Benton, 1983a; Olsen et al., 2002; but see Brusatte et al., 2008b). Obviously, this does not fit the notion that the "end-Triassic" tetrapod extinctions were scattered over the end of the period (Tanner et al., 2004). Indeed, the lack of various tetrapod groups in Rhaetian beds and the less than expected dinosaur diversity increase in the Early Jurassic seem to justify this latter scenario, but the "diversity loss" of dinosaurs and other tetrapods during the Rhaetian is likely to be due to sampling bias (Ezcurra & Cuny, 2007). In any case, post-Triassic tetrapod biodiversity can not be understood as the outcome of a single event, but seems modeled by long-term coexistence of different groups during the Late Triassic. Punctual events of environmental change may have enhanced interaction among lineages, leading to the extinction of some terrestrial forms. This was probably topped by a final historical contingency at the Triassic-Jurassic boundary, when dinosaur circumstantial "superiority" set the frame for the next 135 million years of archosaur evolution.

(3) Of legs and teeth: insights on the palaeobiology of early dinosaurs

Non-crown-group archosaurs were all quadrupedal and carnivorans (Charig, 1972; Parrish, 1986; Brusatte et al., 2008a). This general pattern was retained in basal members of the crocodile-line (Bonaparte, 1984; Sereno, 1991a), although recent discoveries of bipedal (Nesbitt, 2007) and herbivorous/omnivorous (Parker et al., 2005) pseudosuchians notably amplified the disparity of these archosaurs. The basalmost dinosaurs, instead, were all bipedal, but it is not clear if this was also the case for more basal dinosauromorphs, and several instances of reversion to full or facultative quadrupedalism are known within the group (Padian, 1997c). The feeding habit of basal dinosaurs is even more difficult to assess. Basal dinosauromorphs have a rather unspecialized dentition, but typical carnivores and herbivores occur early in dinosaur evolution (Barrett, 2000).

As seen in the previous section, bipedalism is often considered a key dinosaur feature that, along with a fully erect posture, favoured the radiation of the group during Late Triassic times. Yet, supporters of a polyphyletic origin of dinosaurs suggested that some quadrupedal lineages, particularly sauropods (Charig et al., 1965), have never had bipedal ancestors, evolving directly from quadrupedal basal archosaurs (Fig. 2). The general acceptance of dinosaur monophyly, and the identification of its sister taxa within gracile, and presumably bipedal Middle Triassic archosaurs (Gauthier, 1986) settled the new orthodoxy of originally bipedal dinosaurs, which was in turn challenged by more recent data. This includes the discovery of a potentially quadrupedal basal dinosauromorph (Dzik, 2003), and new ichnological (Haubold & Klein, 2002) and biomechanical (Fechner, 2006) interpretations that hint at higher degrees of quadrupedalism among dinosaur precursors. It is consensual that herrerasaurs, basal theropods, and basal ornithischians were fully bipedal (Carrano, 2000; Butler et al., 2007), but the condition among sauropodomorphs is less clear (Cooper, 1981; Barrett & Upchurch, 2007). In any case, only if all evidence in favour of basal dinosauromorph/dinosaur quadrupedalism is accepted, and optimized on a favourable phylogenetic framework (Fig. 13) does a quadrupedal/facultative bipedal origin of dinosaurs emerge as parsimoniously as a fully bipedal origin. Otherwise, the latter hypothesis is always favoured if herrerasaurs are regarded as basal saurischians (Yates, 2003b; Langer, 2004; Ezcurra, 2006; Irmis et al., 2007a). In fact, a fully quadrupedal dinosaur origin is consistently ruled out, given that basal members of the sauropodomorph lineage, even if capable of walking on all fours, must have relied on bipedalism for higher speed locomotion (Christian & Preuschoft, 1996; Upchurch, 1997a; Langer, 2003). Actually, this may be the case also of Silesaurus opolensis, the unusual slender fore limbs of which may not have endured the same amount of stress as the hind limbs did (see Fariña, 1995). Evidently, more detailed biomechanical studies of basal dinosauromorphs are needed to recognize if dinosaurs originated from facultative or fully bipedal ancestors. At the moment, this is hampered by the scarce material

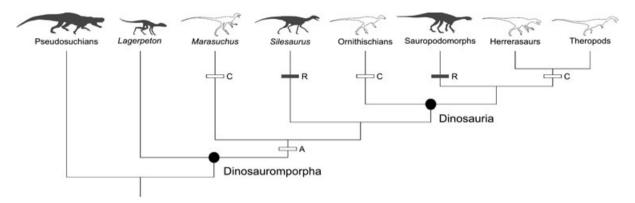


Fig. 13. Single hypothesis of basal dinosaur/dinosauromorph relationships in which the recognition of *Lagerpeton*, *Silesaurus*, and sauropodomorphs as quadrupedal/facultative bipedal (grey silhouettes) allows an equally parsimonious reconstruction of this gait, relative to a fully bipedal gait (white silhouettes), as ancestral to Dinosauria. White rectangles represent acquisition of bipedalism on either a quadrupedal/facultative bipedal (C = convergences) or fully bipedal (A = apomorphy) scenario of dinosaur origins. Grey rectangles (R = reversions) represent acquisition of facultative bipedalism/quadrupedalism on a fully bipedal scenario of dinosaur origins. Silhouettes adapted from various sources.

assigned to most of these forms, specially regarding their fore limb anatomy.

Classical scenarios of dinosaur dietary evolution (Charig et al., 1965) depict independent origins of the major groups from carnivorous "thecodonts". In fact, also in the cladistic paradigm, typical "carnivorous teeth", i.e. pointed, caudally curved, labiolingually flattened, unexpanded at the base, and with finely serrated/denticulate keels, are usually accepted as plesiomorphic for dinosaurs (Gauthier, 1986; Langer & Benton, 2006, but see Barrett, 2000). Indeed, although more conical in likely piscivorous forms (Sill, 1967; Hungerbühler, 2000), teeth of basal archosaurs (Ewer, 1965; Gower, 2003) and pseudosuchians (Walker, 1964; Gower, 1999; Nesbitt, 2003) mainly fit into that pattern. Triassic exceptions are pseudosuchians that bear modified dentitions towards omnivory/herbivory/scavenging (Walker, 1961; Parker et al., 2005). Given that known basal dinosauromorph teeth are all labiolingually flattened, there is a good case that the above described pattern is indeed ancestral to the group as a whole. Dinosaur dentitions are, however, more heterogeneous.

Until recently, the dentition of non-dinosaur dinosauromorphs was inferred from the rather fragmentary toothbearing bones referred to Lewisuchus admixtus (Romer, 1972a) and Marasuchus lilloensis (Bonaparte, 1975). The isolated partial jaw of Lewisuchus may not belong to the taxon, given that it was found disarticulated in a concretion with other archosaur taxa and seems larger in relation to the holotype skeleton (PULR 01). The maxilla of Marasuchus (PVL 3870) has been consensually attributed to the taxon (Sereno & Arcucci, 1994), but its teeth are not well preserved enough for an accurate inference of its diet. Most of the crowns fit into the plesiomorphic pattern described above, but more caudal elements seem slightly distally expanded at the base, making them somewhat "leaf-shaped" (Bonaparte, 1975). Yet, the lack of further dental modifications (see Barrett, 2000) precludes the assignment of an alternative diet to Marasuchus, which probably fed on a variety of small animals. Lately, however, putative basal dinosauromorphs with herbivorous adaptations have been discovered (Dzik, 2003; Ferigolo & Langer, 2007; Irmis et al., 2007a). Silesaurus opolensis and Sacisaurus agudoensis bear an edentulous beak in the lower jaw, plus dental features usually associated with a more herbivorous diet in "prosauropods" and ornithischians (Galton, 1984; Crompton & Attridge, 1986; Sereno, 1991b), but lately given as evidence of omnivory (Barrett, 2000; Irmis et al., 2007b). Accordingly, although a full herbivore ancestry of dinosaurs can be dismissed, there is some evidence that a strictly carnivorous origin was also not the case.

Barrett (2000) comprehensively reviewed early dinosaur feeding habits, remaining unsure about the ancestral diet of the group. There is full agreement, however, on the carnivorous habits of theropods and herrerasaurs (Barrett, 2000; Bittencourt, 2008), while basal ornithischians (Irmis et al., 2007b) and typical "prosauropods" (Barrett & Upchurch, 2007) were most probably omnivorous. The condition in some small-sized basal saurichians such as Eoraptor lunensis and Saturnalia tupiniquim is more uncertain. Eoraptor bore "leaf-shaped" rostral teeth, but its diet was most probably still based on small animals. On the other hand, most teeth of Saturnalia are "leaf shaped", and this animal is frequently referred to as bearing herbivorous adaptations (Barrett & Upchurch, 2007). However, the retention of finely serrated tooth keels (Yates, 2003b) suggests that Saturnalia was more carnivorous than any basal sauropodomorph.

The optimization of dental patterns into current hypotheses of early dinosaur phylogeny reveals various alternative scenarios. When forms with less modified dentition such as *Marasuchus* and *Eoraptor* are considered carnivores, the reconstruction of the ancestral dinosaur feeding habit is ambiguous in most cases. Yet, if *Eoraptor* plus herrerasaurs are considered basal theropods (Sereno, 1999), and *Silesaurus opolensis* and *Sacisaurus agudoensis* placed in the sister clade to Dinosauria, then omnivory can be

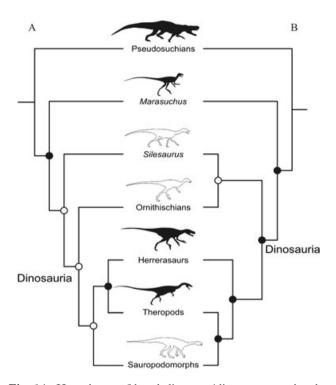


Fig. 14. Hypotheses of basal dinosaur/dinosauromorph relationships in which either omnivory (A) or carnivory (B) is unambiguously reconstructed as ancestral to Dinosauria. White and black silhouettes/circles, respectively, indicate omnivorous and carnivorous taxa/optimizations. Silhouettes adapted from various sources.

unambiguously regarded as plesiomorphic for the group (Fig. 14A). On the contrary, if Silesaurus and Sacisaurus are considered basal ornithischians (Ferigolo & Langer, 2007), and either *Eoraptor* or herrerasaurs basal saurichians (Langer & Benton, 2006), then dinosaurs are plesiomorphically carnivores (Fig. 14B). Yet, it is important to stress that the plesiomorphic dinosaurs tooth morphology does not strictly compare to that of the typically carnivorous herrerasaurs and theropods, or to the omnivorous/herbivorous pattern of ornithischians and "prosauropods". Teeth of basal forms as Marasuchus, Saturnalia, and Eoraptor, are less specialized, and this was most probably also the case for the dinosaur common ancestor, whether it was a strict carnivore or able to include plant material in its diet. In this context, each major dinosaur group seems to have independently acquired its typical dental traits, in some cases along with a significant increase in size. Indeed, the omnivorous/herbivorous dentition of basal ornithischians and sauropodomorphs are sufficiently different to preclude a common origin (Barrett, 2000). On the contrary, the carnivorous teeth of herrerasaurs and theropods are primary homologous (Bittencourt, 2008), and can be used as evidence for the nesting of the former within the latter group. Alternatively, they might have arisen independently, as adaptations to the predatory habits of these animals (Langer & Benton, 2006).

The skin of basal dinosaurs has always been thought as scaly, but this view was recently challenged by the discovery

of Tianyulong confuciusi (Zheng et al., 2009), which provides the second evidence of an ornithischian with integumentary filaments (see also Mayr et al., 2002). Its placement within Heterodontosauridae (Zheng et al., 2009), i.e. the sister clade of all other ornithischians except Pisanosaurus (see Section V.1), shows that at least some very basal ornithischians bore integumentary filaments. Accordingly, if these are actually homologous to the "protofeathers" of theropod dinosaurs, the most recent common ancestor of saurischians and ornithischians would also likely bear this kind of epidermal coverage. Witmer (2009) is cautious about the dermal or epidermal origin of the integumentary structures of Tianyulong, and their homology with those of theropods. Yet, further research demonstrating the epidermal origin of those filaments, a hypothesis currently supported by their hollow structure (Zheng et al., 2009), would suggest that early dinosaurs also bore integumentary filaments. If it was sufficiently abundant, the coverage could play a thermoregulatory function (insulation), probably implying a higher thermal inertia (Regal, 1975, 1985; Unwin, 1998; Wu et al., 2004).

V. OUTCOMES OF A RADIATION

(1) Early ornithischian evolution

Although the concept of Ornithischia was defined only some twenty years later (Seeley, 1888), the first dinosaur classification schemes already congregated most members of the clade we now know within a "natural group", e.g. Orthopoda Cope, 1866. Indeed, ornithischian monophyly remains one of the few uncontroversial issues in dinosaur taxonomy (Nopcsa, 1923, 1928; Huene, 1956; Romer, 1956, 1966; Steel, 1969; Thulborn, 1971, 1972; Galton, 1972; but see Maryańska, 1977), having been fully corroborated by cladistic studies (Sereno, 1999; Butler, 2005; Butler et al., 2007, 2008). Traditional ornithischian diagnostic traits such as the opisthopubic pelvis (Seeley, 1888) and the predentary bone (Marsh, 1894) can not be unambiguously considered apomorphic for the group, because their occurrence in the suggested basalmost ornithischian, Pisanosaurus mertii, is equivocal (Butler et al., 2008). Yet, various other features have been accepted as diagnostic for the clade, most of which correspond to modifications of the teeth and tooth-bearing bones, related to the acquisition of a more herbivorous diet. These include the presence of a buccal emargination on the maxilla, into which cheek musculature may have attached, and several changes in the shape and arrangement of the teeth, as recently reviewed by Irmis et al. (2007b) and Butler et al. (2008).

Five main ornithischian groups are traditionally recognized: Stegosauria, Ankylosauria, Ornithopoda, Pachycephalosauria, and Ceratopsia (Thulborn, 1972), but the relationships among these lineages remained ambiguous until the first cladistic analyses of the group were performed (Sereno, 1984, 1986; Norman, 1984; Maryańska & Osmólska, 1985; Cooper, 1985). Among these, the view advocated by Sereno (1986, 1991b, 1999) was highly influential for nearly two

decades, during which few other phylogenetic studies focusing on the basal radiation of Ornithischia were performed. Sereno (1998, 1999) recognizes two main ornithischian splits: Thyreophora and Neornithischia (Table 1). The former includes Stegosauria and Ankylosauria, whereas Ceratopsia and Pachycephalosauria compose Marginocephalia, the sister clade to Ornithopoda within Neornithischia. This general scheme is accepted by most recent studies (Xu et al., 2006; Butler et al., 2007, 2008), but details of basal forms nesting within each major group remain controversial.

Sereno (1986) combined neornithischians and thyreophorans within Genasauria, which encompasses the bulk of the Ornithischia. The first phylogenetic definition of the name (Table 1) employed the term Cerapoda in a connotation equivalent to Neornithischia sensu Sereno (1999). Indeed, Cerapoda was later defined by Weishampel (2004) as "genasaurs more closely related to Triceratops than to Ankylosaurus". The term was, however, more recently abandoned in favour of Neornithischia (Sereno, 1997, 1998, 1999, 2005), or used in a radically different nodebased concept (Buchholz, 2002; Barrett, Butler & Knoll, 2005a; Butler et al., 2008). Originally, non-Genasauria ornithischians included only Lesothosaurus dignosticus, from the Early Jurassic Upper Elliot Formation, southern Africa (Thulborn, 1970, 1972; Santa Luca, 1984; Knoll & Battail, 2001; Knoll, 2002a, b, c, 2005; Butler, 2005), and Pisanosaurus mertii (see Section III.1). Despite its plesiomorphic postcranial anatomy, the latter taxon has for a long time been regarded as the sole unequivocal Triassic ornithischian, based on traits of its partial skull and teeth (Sereno, 1991b; Butler et al., 2007; Irmis et al., 2007b). Historically, Pisanosaurus was related to "fabrosaurids" (Thulborn, 1971, 1972), heterodontosaurids (Charig & Crompton, 1974; Bonaparte, 1976; Cooper, 1985; Weishampel & Weishampel, 1983; Weishampel, 1984; Crompton & Attridge, 1986), and "hypsilophodontids" (Galton, 1972, 1986; Colbert, 1981), but later accepted as the most basal ornithischian (Novas, 1989; Weishampel & Witmer, 1990; Sereno, 1991b; Butler, 2005; Butler et al., 2007, 2008; but see Norman et al., 2004a). More recently, a non-Genasauria position was also inferred for the only other two ornithischian taxa with a Triassic record (Fig. 15A), Heterodontosauridae (Butler et al., 2008) and Eocursor parvus (Butler et al., 2007). This is partially based on the retention of several features otherwise atypical for the group such as a long hand with extensor pits on the metacarpals and phalanges, longer penultimate phalanges, and strongly recurved unguals with prominent flexor tubercles (Butler et al., 2007). Heterodontosaurids are more extensively known from Early Jurassic strata (Fig. 15B), and were traditionally placed as the basalmost clade of Ornithopoda (Sereno, 1984, 1986; Norman, Witmer & Weishampel, 2004b), although unorthodox alternative placements were also proposed in the cladistic paradigm (Norman, 1984; Cooper, 1985; Maryańska & Osmólska, 1985; Buchholz, 2002; You, Xu & Wang, 2003; Xu et al., 2006). The group is minimally composed of *Heterodontosaurus tucki*, from the Early Jurassic Upper Elliot (Santa Luca, 1980) and Clarens (Crompton &

Charig, 1962) formations of South Africa, and *Abrictosaurus consors*, from the former unit (Thulborn, 1974). Other post-Triassic heterodontosaurids may include *Lycorhinus angustidens* (Gow, 1975), also from the Upper Elliot Formation, unnamed forms from the Kayenta and Clarens formations (Irmis & Knoll, 2008), as well as younger records (Norman & Barrett, 2002; Galton, 2005b; Zheng *et al.*, 2009).

From the 1980s onwards, several putative ornithischians (e.g. Galtonia gibbidens, Technosaurus smalli, Revueltosaurus callenderi, R. hunti, Lucianosaurus wildi, Pekinosaurus olseni, Tecovasaurus murryi, Protecovasaurus lucasi, Crosbysaurus harrisae) were reported from Late Triassic assemblages of North America (Hunt, 1989; Hunt & Lucas, 1994; Hunt et al., 1998; Heckert, 2002, 2004) and Europe (Godefroit & Cuny, 1997; Cuny et al., 2000; Galton, 2005b) mostly based on isolated teeth. Yet, recent studies demonstrated that the trustworthy Triassic record of the group is much more restricted. Parker et al. (2005) reported the first nondental material of R. callenderi, showing that it represents a pseudosuchian rather than an ornithischian. Those authors also recognized notable convergences in the dental anatomy of ornithischians and some non-dinosaur archosaurs, e.g. low triangular tooth crowns with expanded base and carinae composed of large denticles. Indeed, in a comprehensive review of the Triassic ornithischian record, Irmis et al. (2007b) reinterpreted most of those isolated teeth as indeterminate archosauriforms. More recently, Ferigolo & Langer (2007) proposed the ornithischian affinity of the purported basal dinosauromorphs Silesaurus opolensis and Sacisaurus agudoensis (Fig. 15A). This was partially based on the suggested homology of the synapomorphic ornithischian predentary bone to the edentulous tip of the lower jaw seen in both taxa, which is formed by independent ossifications in the latter form. Yet, that proposition was not originally backed up by a numerical cladistic study, and further analyses failed to recover that hypothesis of relationships (Langer & Benton, 2006; Ezcurra, 2006; Irmis et al., 2007a; Brusatte et al., 2008a).

Until the early eighties, most authors accepted the "fabrosaurids" as a natural group of basal ornithischians, frequently depicted at the stem of either Ornithopoda or a more inclusive group of non-thyreophoran taxa (Galton, 1978; Norman, 1984). Yet, it became increasingly evident that "fabrosaurids" congregated a paraphyletic array of early, smallbodied forms (Weishampel & Witmer, 1990; Sereno, 1991b). In his phylogenetic studies, Sereno (1984, 1986, 1991b, see also Buchholz, 2002; Xu et al., 2006) considered the archetypal "fabrosaurid" Lesothosaurus dignosticus as the sister taxon to Genasauria. More recently, however, this view was challenged by studies that placed that form within Genasauria (Butler et al., 2007), either as a neornithischian (Butler, 2005) or a thyreophoran (Butler et al., 2008). In the latter case, Lesothosaurus would represent the only thyreophoran to lack the typical cortical remodeling of cranial elements and osteoderms covering the dorsum of the body (Butler et al., 2008). That genus was also reported from the Early

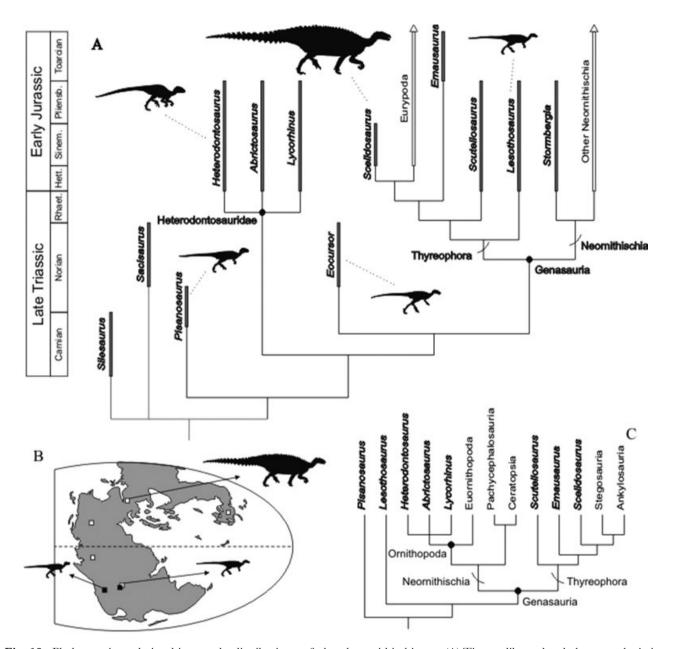


Fig. 15. Phylogenetic relationships and distribution of basal ornithischians. (A) Time-calibrated phylogeny depicting heterodontosaurids as the most basal clade of Ornithischia, based on Butler et al. (2007, 2008); dotted lines indicate uncertain position of Silesaurus and Sacisaurus according to Ferigolo & Langer (2007). (B) Geographic occurrences of Late Triassic (black squares) and Early Jurassic (white squares) taxa on a Late Triassic map redrawn from Blakey (2006). (C) More conventional phylogeny depicting heterodontosaurids as ornithopods, based on Sereno (1999); composition of Heterodontosauridae according to Butler et al. (2008). Black silhouettes (roughly at the same scale) adapted from various sources, names applied as in Table 1. In the cladograms, node-and stem -based taxa are respectively indicated by black circles and curved lines.

Jurassic La Quinta Formation, in western Venezuela (Russell et al., 1992), but the specimens can only be referred to indeterminate non-cerapodan ornithischians (Barrett et al., 2008). Other taxa previously regarded as "fabrosaurids" (Galton, 1978; Peng, 1997) have been considered of indeterminate affinity or placed within genasaurian subgroups (Sereno, 1991b; Norman et al., 2004b, c; Butler, 2005).

Early Jurassic ornithischians other than *Lesothosaurus dig-nosticus* have a less debated phylogenetic position (Fig. 15).

Scutellosaurus lawleri, from the Kayenta Formation of western USA (Colbert, 1981; Rosenbaum & Padian, 2000), Emausaurus ernsti, from Mecklemberg, Germany (Haubold, 1991), and the genus Scelidosaurus, known from the Lower Lias of Dorset, England (Owen, 1861, 1863; Martill, Batten & Loydell, 2000; Norman, 2001) and possibly also from the Kayenta Formation (Padian, 1989), are consensually considered the basalmost thyreophorans (Sereno, 1999; Butler et al., 2008). Early Jurassic thyreophorans are otherwise only

known from the Lufeng Formation of China (Irmis & Knoll, 2008). This includes the type specimens of *Bienosaurus lufengensis* (Dong, 2001) and *Tatisaurus oehleri* (Norman, Butler & Maidment, 2007), both of which lack autapomorphic features and may represent *nomina dubia* (Irmis & Knoll, 2008). Except for *Lesothosaurus*, heterodontosaurids, and thyreophorans, *Stormbergia dangershoeki*, from the Upper Elliot Formation (Butler, 2005; but see Knoll *et al.*, 2009), is the sole well known Early Jurassic ornithischian. Indeed, although much richer than during Triassic times, Early Jurassic ornithischian faunas are still poorly diverse. *Stormbergia dangershoeki* seems to represent the most basal Neornithischia, lacking typical features otherwise common to the group such as an elongated prepubic process (Butler, 2005; Butler *et al.*, 2007, 2008).

The divergence time of Ornithischia has been traditionally considered as Late Triassic, given the presence of Pisanosaurus mertii and various saurischian dinosaurs in South American deposits of that age. The phylogenetic hypothesis of Butler et al. (2007) better fits the stratigraphic data, restricting the Triassic record of ornithischians to non-Genasauria taxa. Instead, both traditional (Sereno, 1999) and more unusual (Buchholz, 2002; Xu et al., 2006) arrangements require the existence of long ghost-lineages for Ornithopoda, Marginocephalia, and Thyreophora. The possible position of two South African forms at the base of both Thyreophora and Neornithischia (Butler et al., 2008) suggests that the origin and early diversification of ornithischians is to be found in southwestern Gondwana (Rauhut & Lopez-Arbarello, 2008), where the Late Triassic record of the group is concealed (Fig. 15C). On the contrary, the bulk of Early Jurassic thyreophorans occur in North Pangea, particularly considering the uncertain affinity of the ankylosaur reported from the Kota Formation of India (Nath, Yadagiri & Moitra, 2002; Rauhut & Lopez-Arbarello, 2008).

The slightly more conspicuous Middle Jurassic record of ornithischians includes the first stegosaurs and ankylosaurs within Thyreophora and an array of basal neornithischians. The Lower Shaximiao Formation of China (Peng et al., 2005) has yielded stegosaurs (Maidment & Wei, 2006) and neornithischians (Barrett et al., 2005a), while the former group was recorded along with a possible pachycephalosaur from the Balabansai Formation of Kirghizia (Averianov, Martin & Bakirov, 2005; Averianov, Bakirov & Martin, 2007). In Europe, Middle Jurassic ornithischians are represented by basal ornithopods (Galton, 1980; Evans & Milner, 1994, Kriwet, Rauhut & Gloy, 1997; Ruiz-Omeñaca, Suberbiola & Galton, 2005), stegosaurs (Galton & Powell, 1983, Galton, 1990), and ankylosaurs (Galton, 1983a). Indeed, it was not until the Late Jurassic and Early Cretaceous that ornithischian faunas became abundant, with diverse thyreophorans, ornithopods, ceratopsians, and pachycephalosaurs, especially in Laurasian assemblages.

(2) Early sauropodomorph evolution

The sauropodomorph lineage includes dinosaurs with a small skull, a distally broad humerus, a relatively short hind limb, plus a series of other skeletal modifications that support their monophyly in the cladistic paradigm (Sereno, 1999; Yates, 2003b; 2007a; Yates & Kitching, 2003; Langer & Benton, 2006; Upchurch et al., 2007). On the contrary, as comprehensively reviewed by Sereno (2007a; see also Upchurch, 1997a; Galton & Upchurch, 2004), classical studies (Huene, 1929, 1956; Romer, 1956; Colbert, 1964) frequently allocated the basal sauropodomorphs known as "prosauropods" within a grade of saurischians from which both theropods and sauropods arose. The name Prosauropoda Huene, 1920, was coined in that context, in reference to a group lying at the base of the "herbivorous-omnivorous" branch of Pachypodosauria that, as the name implies, gave rise to sauropods. This included Thecodontosaurus, Plateosaurus, Sellosaurus, and Anchisaurus, but also Poekilopleuron "as a blind side stem" (Huene, 1920). On the contrary, forms at some point regarded as members of the sauropodomorph lineage such as Paleosaurus (Benton et al., 2000) and Gresslyosaurus (Yates, 2007a) were allocated to the theropod-related branch (Huene, 1920). As often mentioned (Benton, 1986b), this was in part due to the mistaken association of carnivorous teeth with other "prosauropod" skeletal remains (Huene, 1932; Young, 1951). Charig et al. (1965; see also Galton, 1971, 1973) may be said to have settled the current concept of "Prosauropoda", congregating various early saurischians of the sauropodomorph lineage. As properly put by Sereno (2007a), "prosauropods" represented the first grand radiation of dinosaurs sharing minimal morphological coherence. Basal sauropodomorphs radiated relatively fast during Late Triassic times, becoming the dominant terrestrial herbivores/omnivores from Norian to Early Jurassic landscapes (Upchurch, 1997a).

Sereno (2007a) selected from the universe of basal sauropodomorphs a subset of five taxa termed "coreprosauropods", which should carry the name Prosauropoda, if found to represent a monophylum exclusive of sauropods. A comparable application is seen in Yates & Kitching (2003) and Upchurch et al. (2007). However, the first phylogenetic definition of the name was proposed under the orthodoxy of a monophyletic "Prosauropoda" as to include "Thecodontosauridae, Plateosauridae (Anchisauridae), Melanosauridae [sic], and all Sauropodomorpha closer to them than to Sauropoda" (Upchurch, 1997a; Sereno, 2005). Based on the type-genera of those family rank names, this definition is not applicable to the current framework of sauropodomorph evolution, since a clade that includes *Thecodontosaurus*, *Plateosaurus*, Anchisaurus, and Melanorosaurus also includes sauropods. Considering the criteria adopted here (Section II.2), that definition has precedence over following ones that arbitrarily select either a single (Sereno, 1998; Galton & Upchurch, 2004) or various "prosauropods" (Sereno, 2007a) as internal specifiers. Indeed, the definition of Upchurch (1997a) is to be kept and applied under an eventually revitalized framework of "prosauropod monophyly", while newly proposed names should be used to designate major subgroups of Sauropodomorpha, as seen in Yates (2007a) and Smith & Pol (2007).

Early evolutionary studies of basal sauropodomorphs (Charig et al., 1965; Galton, 1971, 1976) broadly discriminate three main "prosauropod" groups: one including more gracile forms, the so-called "narrow-footed prosauropods", termed either Thecodontosauridae Anchisauridae; a group of more "typical", Plateosaurus-related forms; and a group of bulky quadrupeds, frequently termed Melanorosauridae. The sauropod affinity of the latter group was often advocated (Colbert, 1964; Cooper, 1981; Bonaparte, 1986), hinting at "prosauropod" paraphyly. Indeed, the first cladistic approach to sauropodomorph evolution reproduced that scheme (Gauthier, 1986), allocating Thecodontosaurus antiquus and Efraasia minor at the base of the clade, and the "broad-footed" forms, especially Riojasaurus *incertus*, closer to Sauropoda. The succeeding cladistic studies (Sereno, 1989, 1999; Galton, 1989; Benton et al., 2000; Galton & Upchurch, 2004), however, failed to recover a similar paraphyletic array of "prosauropods". Instead, they pointed towards a different picture, in which most, if not all "prosauropods" represented the monophyletic sister taxon to Sauropoda. This scheme is reminiscent of pre-cladistic approaches (Charig et al., 1965; Cruickshank, 1975; Van Heerden, 1978) that partially relied on the supposed irreversibility of some features of the "prosauropod" foot, and on the uniqueness of their hand, in order to discard their bearing on the origin of sauropods (but see Yates, 2003b; Sereno, 2007a). More recently, "prosauropod" monophyly was deemed an analytical artifact derived from poor taxon sampling, that overlooked basal and nearsauropod sauropodomorphs (Yates, 2003b; see also Sereno, 2007a). Indeed, most recent studies (Yates & Kitching, 2003; Pol, 2004; Smith & Pol, 2007; Yates, 2007a, b), including those performed by previous proposers of "prosauropod monophyly" (Upchurch et al., 2007; Sereno, 2007a) tend to agree that at least some forms previously assigned to "Prosauropoda" are basal to the bulk of sauropodomorphs, and that others are closely related to the sauropod radiation (Fig. 16A). Evidently, these hypotheses are not fully congruent with one another, but important common points are seen, as outlined below.

The most recently proposed basal sauropodomorph phylogenies (Pol, 2004; Yates, 2007a, b; Upchurch et al., 2007) agree that the Late Triassic Saturnalia tupiniquim, Pantydraco caducus, Thecodontosaurus antiquus, and Efraasia minor are amongst the most basal members of the lineage, whereas Panphagia protos may be the basal-most member (Martinez & Alcober, 2009). Upchurch et al. (2007) also included Mussaurus patagonicus in that basal grade, but the taxon was given a more derived position by Pol (2004), Pol & Powell (2005, 2007b), and Sereno (2007a) based on first-hand examination of a more complete set of specimens. Such a basal position was also inferred, in an admittedly tentative fashion, to the newly described *Pradhania gracilis* from the Early Jurassic Upper Dharmaram Formation, India (Kutty et al., 2007). The relative positions of the other forms are nearly consensual, with Saturnalia basal to Thecodontosaurus and Pantydraco (but see Galton & Upchurch, 2004), and

Efrassia closer to other sauropodomorphs (Fig. 16A). These taxa represent the first radiation of the sauropodomorph lineage, retaining various morphological traits of their basal saurischian/basal dinosauriform precursors (Barrett & Upchurch, 2007) such as the smaller size (adults are less than 4 m in length) and, at least facultative, bipedality. Other simplesiomorphies include a relatively long hand, a partially closed acetabulum, a distal femur lacking a well-developed extensor depression, metatarsals I and II closely appressed, plus several other skeletal features (Yates, 2003b; Yates & Kitching, 2003; Smith & Pol, 2007; Upchurch et al., 2007). In addition, some of these forms possess novel herbivorous adaptations such as a higher number of coarsely denticulated teeth, although they might have retained an omnivorous diet (Barrett, 2000). The geographic distribution of these basal sauropodomorphs, along with that of slightly more derived forms (Pol, 2004; Yates, 2007a), suggests an initial radiation of the clade restricted to western Pangea (Fig. 16C). Considering the node-based definition of Sauropodomorpha and the (by typification) inclusion of Thecodontosaurus as an internal specifier of Prosauropoda, Langer (2002) proposed that Saturnalia should be excluded from Sauropodomorpha, and considered instead as a taxon on its stem lineage.

The relationships of sauropodomorphs more derived than Efraasia minor are far from consensual. In fact, several possible arrangements recently have been proposed (see various articles in Barrett & Batten, 2007; especially Sereno, 2007a). In most of them, however, a relatively stable set of taxa is placed closely related to traditional sauropods (Fig. 16A), minimally including Norian-Rhaetian forms such as Camelotia borealis, Melanorosaurus readi, Blikanasaurus cromptoni, and Lessemsaurus sauropoides, as well as Antetonitrus ingenipes, which was already first described as a sauropod. This roughly corresponds to the classical radiation of "melanorosaurids". composed of usually larger (6.5-10 m), more herbivorous "prosauropods" (Barrett, 2000). Most of these may have adopted a fully quadrupedal gait (Yates & Kitching, 2003), although facultative bipedality is still suggested for several forms (Barrett & Upchurch, 2007). These taxa share a range of traits with eusauropods, including short and high dorsal centra, an increased number of sacral vertebrae, a longer manual digit I with a straighter ungual, broader nonterminal manual phalanges, and a straighter femur, elliptical in cross section and bearing distally displaced lesser and fourth trochanters (Yates & Kitching, 2003; Yates, 2007a, Upchurch et al., 2007; Pol & Powell, 2007a). Some authors (Yates & Kitching, 2003; Smith & Pol, 2007; Yates, 2007a, b) include all or some of these forms within Sauropoda, given the stem-based definition of the taxon as to include forms closer to Saltasaurus loricatus than to the archetypal "prosauropod" Plateosaurus engelhardti (Wilson & Sereno, 1998, Sereno, 1999; Upchurch et al., 2007), or alternative arbitrary attempts to mimic more traditional/current placement of forms either within or outside the group (Yates, 2007a; Sereno, 2007a). However, Sauropoda was first phylogenetically defined by Salgado et al. (1997) in a node-based fashion (Table 1) that may exclude forms regularly assigned to the

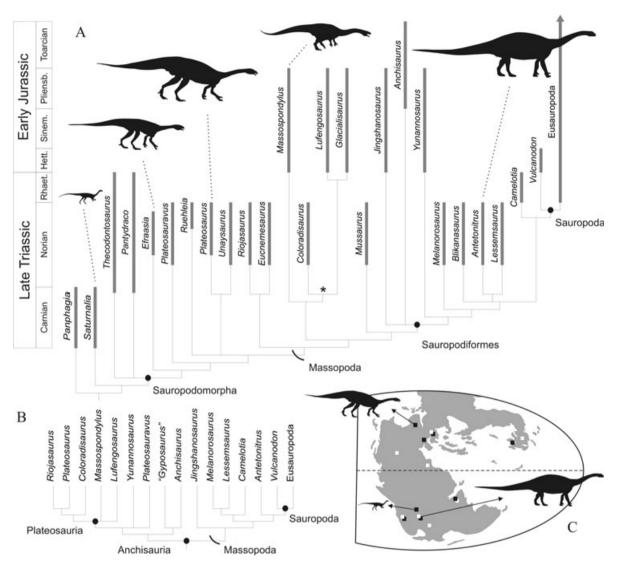


Fig. 16. Phylogenetic relationships and distribution of basal members of the sauropodomorph lineage. (A) Time-calibrated phylogeny depicting "core prosauropods" as a paraphyletic group, based on Yates (2007a, b), Smith & Pol (2007), and Martinez & Alcober (2009); asterisk indicates alternative placement of *Yunannosaurus* according to Pol (2004). (B) Alternative phylogeny depicting "core prosauropod" monophyly, based on part of the topology proposed by Upchurch *et al.* (2007). (C) Geographic occurrences of Late Triassic (black squares) and Early Jurassic (white squares) taxa on a Late Triassic map redrawn from Blakey (2006). Names applied as in Table 1; black silhouettes (roughly at the same scale) adapted from various sources. In the cladograms, node- and stem -based taxa are respectively indicated by black circles and curved lines.

clade such as Isanosaurus attavipachi, Gongxianosaurus shibeiensis, Chinshakiangosaurus chuhghoensis, and Kotasaurus yamanpalliensis (see table 2 in Upchurch et al., 2007). The latter three taxa belong into the Early Jurassic (He, Li & Cai, 1988; Yadagiri, 2001; Upchurch et al., 2007) radiation of sauropodomorphs that also includes some European (Wild, 1978) and North African (Allain et al., 2004) forms. These are derived from an already widespread set of related Triassic taxa, leading to the well-established diversity of Mid-Late Jurassic sauropods (Rauhut & Lopez-Arbarello, 2008).

Given such a more restrictive definition of Sauropoda, Yates (2007a) proposed the name Massopoda (= Sauropoda sensu Wilson & Sereno, 1998) also to encompass the "prosauropod" stem leading to that group, exclusive of *Plateosaurus engelhardti*. In parallel, Sereno (2005) named a clade composed of sauropods plus some related "prosauropods" as Sauropodiformes (Table 1). Apart from the taxa discussed above, both Massopoda and Sauropodiformes probably also include *Mussaurus patagonicus* (Bonaparte & Vince, 1979; Pol & Powell, 2007b) and *Jingshanosaurus ximvaensis*, from the Early Jurassic Lufeng Formation of Yunnan, China (Zhang & Yang, 1994), a form accepted by most authors as sharing sauropod affinities (Pol, 2004; Upchurch *et al.*, 2007; Yates, 2007a). Additionally, newly discovered Early Jurassic forms as *Lamplughsaura dharmaramensis* from the Upper Dharmaram

Formation (Kutty et al., 2007), and an undescribed Argentinean taxon (Pol & Garrido, 2007) may also belong to the sauropod stem. Other Early Jurassic forms such as Yunannosaurus huangi, also from the Lufeng Formation (Young, 1942), and the "prosauropod" from the Portland Formation of eastern North America (Anchisaurus polyzelus sensu Yates, 2004; Ammosaurus major sensu Sereno, 2007a), have highly controversial affinities, and two antipodal scenarios have been presented (but see Pol, 2004). They may line up with other sauropod-related forms (Yates, 2007a, b) or belong to a clade of typical "prosauropods" (Upchurch et al., 2007). There is limited evidence in favour of a monophyletic group of "core prosauropods" (Sereno, 2007a), minimally encompassing Plateosaurus engelhardti, Riojasaurus incertus, Massospondylus carinatus, Lufengosaurus huenei, and Coloradisaurus brevis (Fig. 16B). Potential apomorphic traits of this clade include modifications in the neurovascular foramina of the maxilla, the manus (carpal II does not completely cover the proximal end of metacarpal II, metacarpal V bears an expanded proximal end divided into two articular surfaces, first phalanx of manual digit I twisted by at least 60°), and foot (metatarsal IV with expanded proximal end). On the contrary, Pol (2004) and Yates (2007a, b) split that group into a successive array of three to five lineages on the stem to Sauropodiformes sensu Sereno (2007a), where forms related to Plateosaurus and Riojasaurus are considered more basal (Fig. 16A). Depending on the position of these forms relative to other sauropodomorphs is the application of names such as Plateosauria and Anchisauria, e.g. compare Yates (2007a) and Upchurch et al. (2007).

Either as a clade or grade, "core prosauropods" may represent a biological unit, playing similar roles in the Late Triassic-Early Jurassic ecosystems in which they occurred. Barrett & Upchurch (2007) reviewed the palaeobiology of these forms, highlighting some of their ecological adaptations. These include larger size (2.5-10 m) compared to more basal sauropodomorphs, and greater reliance on an herbivorous diet, although facultative omnivory was not discarded. "Core prosauropods" were also capable of bipedal locomotion (Cooper, 1981; Christian & Preuschoft, 1996; Bonnan & Senter, 2007), although larger forms were probably obligatory quadrupeds. This is the case for *Riojasaurus incertus*, previously connected to the origin of sauropods (Bonaparte, 1972; Gauthier, 1986). As a whole, that clade/grade congregates a relatively high diversity of Late Triassic forms, including Ruehleia bedheimensis and the species of Plateosaurus in Europe/Greenland, Riojasaurus incertus and Unaysaurus tolentinoi in South America, as well as Eucnemesaurus fortis and Plateosauravus cullingworthi in South Africa. Other "coreprosauropods" may fit into Massospondylidae, a clade that includes the Triassic Coloradisaurus brevis (Yates & Kitching, 2003), the Early Jurassic Glacialisaurus hammeri (Smith & Pol, 2007) from the Hanson Formation, Antarctica, and a possible set of Chinese forms (see Pol, 2004), minimally including Lufengosaurus huenei from the Lufeng Formation (Barrett, Upchurch & Xiao-Lin, 2005b). Its type genus Massospondylus (M. carinatus) is known from the Upper Elliot Formation

(Cooper, 1981; Gow, Kitching & Raath, 1990; Sues et al., 2004, Reisz et al., 2005) and other stratigraphic units in southern Africa (Cooper, 1981; Galton & Upchurch, 2004), but not in North America (Attridge, Crompton & Jenkins, 1985; Sues et al., 2004). More recently, its sister taxon, Adeopapposaurus mognai, was described from the Lower Jurassic Cañon del Colorado Formation, Argentina (Martinez, 2009).

(3) Early theropod evolution

The name Theropoda was coined by Marsh (1881) as a new suborder of carnivorous dinosaurs, but its status as a "natural group" was rejected for the first half of the last century. At the time, gracile members of the group, the so-called "coelurosaurs", were considered, along with "prosauropods", the "basal stock" from which both sauropods and derived theropods evolved (Huene, 1914, 1920, 1932; Romer, 1956). Theropod monophyly was hinted at by Matthew & Brown (1922), firmly established by Colbert (1964), in an arrangement widely accepted since (Charig et al., 1965; Romer, 1966; Colbert & Russell, 1969; Ostrom, 1978: Steel, 1970: Bakker & Galton, 1974), and corroborated by pioneering phylogenetic studies (Thulborn, 1984; Gauthier, 1986; Novas, 1992b; Holtz, 1994; Sereno, 1999). Indeed, taxa consensually assigned to the group share a series of typical traits, e.g. promaxillary foramen; well-developed pneumatization in cervical and cranial trunk vertebrae; manus with reduced metacarpal I, slender metacarpal III, and reduced/absent digits IV and V; ilium with prominent supracetabular crest and preacetabular ala; tibia with marked cnemial and fibular crests; transversely compressed calcaneum; foot with reduced outer digits (Rauhut, 2003; Ezcurra & Cuny, 2007; Ezcurra & Novas, 2007a).

As discussed in Section III.2, the most contentious aspect of early theropod evolution is the possible nesting of various Triassic forms within the group (Fig. 9). This is particularly the case fot *Eoraptor lunensis* (Sereno et al., 1993) and herrerasaurs (Sereno & Novas, 1992), but also for other taxa such as Guaibasaurus candelariensis (Langer et al., 2007a), Agnosphitys cromhallensis, and Chindesaurus bryansmalli (Yates, 2007a). Indeed, these forms apart, the Norian coelophysoid "Camposaurus arizonensis" represents the oldest theropod (Hunt et al., 1998; Nesbitt et al., 2007), which would make Theropoda the only major dinosaur lineage lacking a well-defined Ischigualastian record. Moreover, based on the current knowledge of theropod diversity, and not considering the above-mentioned taxa as members of the group, the stem-based Theropoda would be as inclusive as the nodebased Neotheropoda (Table 1). This name was first used by Bakker (1986) to combine theropods more derived than "podokesaurids", but phylogenetically defined by Sereno (1998) as a more inclusive group. Yet, Neotheropoda remains a useful name under alternative arrangements (Fig. 9) and/or if new forms are found to belong to its stem (see Nesbitt & Chatterjee, 2008; Martinez et al., 2008). Although a less inclusive Neotheropoda (Padian et al., 1999; Wilson et al., 2003) seems more useful in the current orthodoxy, and more properly translates the original meaning of the name (Bakker,

1986), the definition proposed by Sereno (1998) has historical "priority".

Another controversial aspect of early theropod evolution is the possible monophyly of the oldest neotheropods, grouped within Ceratosauria and/or Coelophysoidea. Indeed, the first cladistic analyses of theropod relationships identified two main neotheropod lineages, Ceratosauria and Tetanurae (Gauthier, 1986; Rowe, 1989; Rowe & Gauthier, 1990). In turn, Ceratosauria was divided into two branches, the Late Triassic-Early Jurassic Coelophysoidea (i.e. Coelophysis, Dilophosaurus, and their kin) and the Jurassic-Cretaceous Neoceratosauria, including *Ceratosaurus* and abelisauroids (Novas, 1992a; Sereno, 1997, 1999; Holtz, 2000; Coria & Salgado, 2000). This arrangement was accepted during most of the 1990s, but the vast majority of more recent studies consider neoceratosaurs more closely related to tetanurans than to coelophysoids, challenging the monophyly of the traditional Ceratosauria (Carrano, Sampson & Forster, 2002; Carrano, Hutchinson & Sampson, 2005; Rauhut, 2003; Sereno, Wilson & Conrad, 2004; Yates, 2005; Ezcurra, 2006; Ezcurra & Novas, 2007a; Ezcurra & Cuny, 2007; Smith et al., 2007; Carrano & Sampson, 2008; but see Tykoski & Rowe, 2004; Tykoski, 2005; Allain et al., 2007). In fact, Ceratosauria was node-based defined by Rowe & Gauthier (1990) as "including Ceratosaurus nasicornis, Dilophosaurus wetherilli, Liliensternus liliensterni, Coelophysis bauri, Syntarsus rhodesiensis, Syntarsus kayentakatae, Segisaurus halli, Sarcosaurus woodi, and all other taxa stemming from their most recent common ancestor", based on a phylogenetic framework in which these forms compose a monophylum exclusive of tetanurans. On the contrary, in the current orthodoxy (Fig. 17), Ceratosauria would point to the same node as Neotheropoda, circumscribing a much more inclusive group, and is not employed here. Instead, the term Averostra Paul, 2002, as phylogenetically defined by Ezcurra & Cuny (2007), designates the clade composed of Tetanurae plus Neoceratosauria (Table 1).

Early phylogenetic studies grouped all Triassic and Early Jurassic neotheropods within the Coelophysoidea clade. This included Dilophosaurus wetherilli, as the sister taxon to Liliensternus liliensterni plus Coelophysidae (Rowe & Gauthier, 1990; Holtz, 1994). The latter group is minimally composed of Late Triassic (Colbert, 1989; Rauhut & Hungerbühler, 2000) and Early Jurassic (Raath, 1969; Rowe, 1989) Coelophysis-"Syntarsus"-related forms (Paul, 1988; Bristowe & Raath, 2004), but may also include Segisaurus halli and Procompsognathus triassicus (Sereno, 1997, 1999; Tykoski & Rowe, 2004; Knoll, 2008). With the addition of newly described forms, such as *Zupaysaurus rougieri* and Lophostropheus airelensis, various cladisitic analyses (Tykoski & Rowe, 2004; Carrano et al., 2005; Tykoski, 2005; Ezcurra, 2006; Ezcurra & Novas, 2007a; Ezcurra & Cuny, 2007) also recovered a monophyletic Coelophysoidea sensu lato (Fig. 17B). As such, the group can be diagnosed by several craniomandibular features such as a flexible articulation between premaxilla and maxilla marked by a prominent subnarial diastema, an expanded rostral end of the dentary,

reduced serrations on premaxillary teeth, and enlarged (fanglike) teeth in the rostral portion of the dentary, as well as by a peculiar pattern of femoral dimorphism (Tykoski & Rowe, 2004; Ezcurra & Novas, 2007a, Ezcurra & Cuny, 2007). However, the monophyletic status of that group was questioned by Rauhut (2003), who found Dilophosaurus more closely related to tetanurans and neoceratosaurs than to coelophysids. Along with other forms, those taxa share cranial details such as a lacrimal fenestra, a dorsoventrally elongated orbit, and a reduced tooth count occupying a shorted portion of the maxilla, modifications in the retroarticular process of the lower jaw, and a higher astragalar ascending process (Smith et al., 2007). A similar hypothesis of relationship was advocated by Yates (2005), which considered Dracovenator regenti as closely related to Dilophosaurus wetherilli. Smith et al. (2007) also found other Early Jurassic taxa such as Cryolophosaurus ellioti and "Dilophosaurus" sinensis as members of such a "Dilophosaurus clade" (Fig. 17A), partially characterized by the presence and/or differential configuration of the dorsal crests of the skull. Yates (2005) also assigned Zupaysaurus to that clade, but the phylogenetic position of that taxon is highly controversial within nonaverostran neotheropods (Carrano et al., 2005; Smith et al., 2007; Ezcurra & Novas, 2007a). Clearly, as stem-baseddefined by Sereno (1998), the inclusivity of Coelophysoidea is dependent on the adopted evolutionary framework. It may include only small to medium-sized forms similar to Coelophysis-"Syntarsus" (Fig. 17A), or also congregate an Early Jurassic radiation of large-bodied Dilophosaurus-like taxa (Fig. 17B).

Neotheropods experienced a rapid diversification during the Norian-Rhaetian and Early Jurassic, achieving a broad distribution over west Pangea (Fig. 17C). This early radiation was mostly represented by sensu lato "coelophysoids", i.e. non-averostran neotheropods. Their Norian representatives include small to medium-sized forms reported from western USA (Colbert, 1989; Carpenter, 1997; Nesbitt et al., 2007) and Europe (Sereno & Wild, 1992; Rauhut & Hungerbühler, 2000; Allen, 2004), most of which are also sensu sticto Coelophysoidea (Fig. 17B), and perhaps also larger forms such as Zupaysaurus rougieri (Arcucci & Coria, 2003). Close to the Triassic-Jurassic boundary, theropod remains become scarce and basically only Lophostropheus airelensis is known (Ezcurra & Cuny, 2007; but see Dzik et al., 2008). Tetanurans previously have been reported from Late Triassic outcrops, but these records are not conclusive. The supposed bird *Protoavis texensis* (Chatterjee, 1991) has been recently reinterpreted as a chimaera (Nesbitt et al., 2007), with some elements of "coelophysoid" affinities, but not of tetanuran nature. Otherwise, "Zanclodon" cambrensis was assigned to Tetanurae (Holtz, Molnar & Currie, 2004), but the available material does not differ from those of non-averostran theropods.

During the Early Jurassic (Fig. 17C), sensu sticto coelophysoids continue to be well represented in western USA, including Segisaurus halli from the Navajo Sandstone (Camp, 1936; Carrano et al., 2005) and "Syntarsus" kayentakatae from

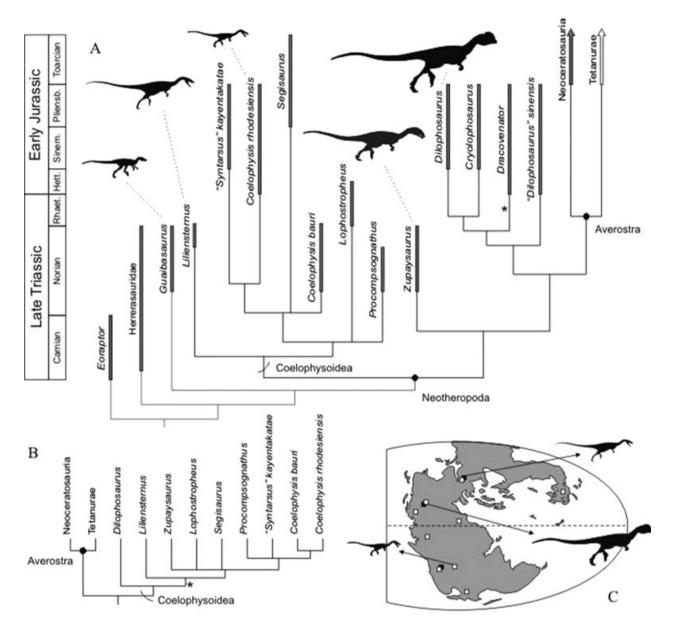


Fig. 17. Phylogenetic relationships and distribution of basal theropods. (A) Time calibrated phylogeny depicting "coelophysoids" as a paraphyletic group, based on Smith et al. (2007); position of Lophostropheus according to Ezcurra & Cuny (2007); position of Procompsognathus and relations within Coelophysidae according to Tykoski & Rowe (2004); asterisk indicates alternative placement of Zupaysaurus as sister taxon to Dracovenator, according to Yates (2005); dotted lines indicate uncertain position of herrerasaurids and Eoraptor according to Sereno (1999) and Guaibasaurus according to Langer & Benton (2006). (B) Alternative phylogeny depicting "coelophysoid" monophyly, based on Ezcurra & Cuny (2007) and Ezcurra & Novas (2007a); asterisk indicates alternative placement of Zupaysaurus according to Carrano et al. (2005). (C) Geographic occurrences of Late Triassic (black squares) and Early Jurassic (white squares) taxa on a Late Triassic map redrawn from Blakey (2006). Names applied as in Table 1; black silhouettes (roughly at the same scale) adapted from various sources. In the cladograms, node- and stem -based taxa are respectively indicated by black circles and curved lines.

the Kayenta Formation (Rowe, 1989), both in Arizona. In addition, "Coelophysis" rhodesiensis is known from the Upper Elliot Formation of South Africa (Raath, 1980) and especially from the Forest Sandstone of Zimbabwe (Raath, 1969). Further Jurassic records of "coelophysoids" are known from China (Irmis, 2004), Mexico (Munter & Clark, 2006), and possibly Europe (Andrews, 1921; Carrano & Sampson, 2004).

Larger forms attributed or not to the *Dilophosaurus*-clade also retain a broad distribution. These include *Dilophosaurus* wetherilli from the Kayenta Formation (Welles, 1984), *Dracovenator regenti* from the Upper Elliot Formation (Yates, 2005), *Cryolophosaurus ellioti* from the Hanson Formation of the Transantarctic Mountains (Hammer & Hickerson, 1994; Smith et al., 2007), and "*Dilophosaurus*" sinensis from

the Lufeng Formation of China (Hu, 1993). In addition, the oldest averostrans are known from Early Jurassic assemblages. This includes *Berberosaurus liassicus*, a neoceratosaur from Morocco (Allain *et al.* 2007; but see Xu *et al.*, 2009), and the very dubious record of a therizinosauroid jaw in the Lufeng Formation (Zhao & Xu, 1998; Xu, Zhao & Clark, 2001; Rauhut, 2003). In any case, as sister taxon to Neoceratosauria, a tetanuran ghost lineage might be inferred for the latest Early Jurassic (Fig. 17A). Further Early Jurassic theropods were recorded from the La Quinta Formation of Venezuela (Moody, 1997) based on teeth that can not be allocated in a less inclusive clade.

Middle Jurassic dinosaur-bearing assemblages are rare (Rauhut & Lopez-Arbarello, 2008), but the available data show that the composition of theropod faunas changed drastically relative to those of Late Triassic and Early Jurassic age. "Coelophysoids" disappear completely from the fossil record, and tetanurans became the dominant forms. Apart from indeterminate theropod remains from North Africa (Monbaron, Russell & Taquet, 1999) and Madagascar (Flynn et al., 2006), Middle Jurassic forms include a probable basal neoceratosaur from Australia (Long & Molnar, 1998; Rauhut, 2005a), and basal tetanurans form Argentina (Rauhut, 2005a), Europe, and China (Holtz et al., 2004; Smith et al., 2007). On the other hand, neoceratosaurs are better known from Late Jurassic and especially Cretaceous deposits (Carrano & Sampson, 2008; Xu et al., 2009).

VI. CONCLUSIONS

- (1) The oldest unequivocal records of Dinosauria are of Late Triassic age (approximately 230 Mya). These were unearthed from rocks accumulated over extensional rift basins in Argentina, Brazil, Zimbabwe, and India. The better known early dinosaurs are Herrerasaurus ischigualastensis, Pisanosaurus mertii, Eoraptor lunensis, and Panphagia protos from the Ischigualasto Formation, northwestern Argentina, and Staurikosaurus pricei and Saturnalia tupiniquim from the Santa Maria Formation, south Brazil. Other dinosaur records of equivalent age are either more fragmentary or of dubious affinities, hinting at a south Pangea origin of the group. No uncontroversial dinosaur body fossils are known from older strata, but a possible Middle Triassic origin of the lineage may be inferred from both the footprint record and its sister group relation to Ladinian basal dinosauromorphs.
- (2) Dinosauria is by definition a monophyletic group that, in the present orthodoxy, combines saurischians and ornithischians to the exclusion of other major archosaur groups such as pterosaurs, phytosaurs, and crocodylomorphs. The first phylogenetic definition to fit the current understanding of Dinosauria as a node-based taxon solely composed of mutually exclusive Saurischia and Ornithischia was given as "all descendants of the most recent common ancestor of birds and *Triceratops*". This definition should be followed until more specific provisions are given by the *PhyloCode*.

- (3) Dinosaurs are nested within the bird-line of archosaurs along with pterosaurs (possibly), Scleromochlus taylori, and basal Dinosauromorpha, the phylogeny of which is in state of flux. It includes the archetypal Marasuchus lilloensis, a diversity of more basal forms such as Lagerpeton and Dromomeron, as well as silesaurids: a possibly monophyletic group that combines Mid-Late Triassic basal dinosauromorphs that may represent sister taxa to Dinosauria. Recent cladistic analyses of basal dinosaur relationships agree in various key points: (1) Pisanosaurus mertii is a basal ornithischian; (2) Herrerasaurus ischigualastensis and Staurikosaurus pricei belong in a monophyletic Herrerasauridae; (3) Guaibasaurus candelariensis, Eoraptor lunensis, and herrerasaurids are saurischians; (4) Saurischia includes two main groups, Sauropodomorpha and Theropoda; and (5) Saturnalia tupiniquim is a basal member of the sauropodomorph lineage, a position also inferred for the recently described *Panphagia protos*. On the contrary, several aspects of basal dinosaur phylogeny remain controversial, including the position of silesaurids as basal ornithischians or non-dinosaur dinosauromorphs; the position of herrerasaurids, Eoraptor, and Guaibasaurus as basal theropods or basal saurischians; and the affinity and/or validity of various fragmentary taxa such as Agnosphitys cromhallensis, Alwalkeria maleriensis, Chindesaurus bryansmalli, Saltopus elginensis, Spondylosoma absconditum, and Teyuwasu barberenai.
- (4) The identification of dinosaur apomorphies is hampered by the incompleteness of the skeletal remains attributed to most basal dinosauromorphs, the skull and fore limb of which are particularly poorly known. Nonetheless, to the exclusion of silesaurids, Dinosauria can be diagnosed by a suite of derived traits, namely: foramen-sized posttemporal fenestra; epipophyses on cranial cervical vertebra; long deltopectoral crest; open acetabulum; arched dorsal iliac margin; femoral head inturned and distinctly offset from the shaft; asymmetrical fourth trochanter; astragalus with acute anteromedial corner, broad ascending process, and reduced fibular articulation; and proximally flat lateral distal tarsal. On the contrary, long-standing dinosaur apomorphies such as the absence of a postfrontal, the presence of more than two sacral vertebrae, reduced manual digits IV and V, modified "lesser trochanter", and metatarsals II and IV subequal in length do not unambiguously diagnose the group. The prevalence of dinosaur diagnostic traits related to the pelvic girdle and limb may reflect the better preservation of these structures in their sister taxa, but may also suggest that these anatomical parts suffered most of the changes seen in the early dinosaur skeleton. Some of these traits can be related to the acquisition of an erect bipedal gait, which has traditionally been suggested to represent a key adaptation that allowed, or even promoted, dinosaur radiation in the Late Triassic.
- (5) Contrary to the classical "competitive" model, dinosaurs did not gradually replace other terrestrial tetrapods over the Late Triassic. Yet, opportunistic and competitive scenarios are not mutually exclusive, and species interaction may have played a partial role in the rise of dinosaurs, which can be said to have consisted of three landmark

moments, separated by controversial (Carnian-Norian, Triassic-Jurassic) extinction events. The Carnian early diversification did not occur in an empty ecospace but despite the abundance and diversity of contemporary tetrapods. The Norian increase in dominance might be connected to climatic/floristic changes and to the extinction of herbivorous forms such as rhynchosaurs, but the timing of these events needs further investigation. The subtle Jurassic diversification seems to have occurred in the aftermath of an extinction event, and might be an example of opportunistic radiation into released ecospace, with the origin of neornithischians and thyreophorans, the heterodontosaurid diversity peak, the rise of the *Dilophosaurus*-clade, and further acquisition of typical graviportal traits among sauropods.

- (6) It is traditionally believed that dinosaurs arose from bipedal and carnivorous forms, but evidence gathered from newly discovered basal dinosauromorphs indicate that quadrupedalism and omnivory/herbivory can not be discarded as possible ancestral traits of the group. At the moment, however, most evidence points towards a fully bipedal origin of dinosaurs. On the contrary, depending on the accepted hypothesis of relationships, the ancestral dinosaur diet can be reconstructed as either carnivorous or omnivorous. In any case, the plesiomorphic tooth morphology of dinosaurs does not strictly compare to the typical carnivorous or omnivorous/herbivorous patterns of more derived members of the group. Indeed, each major dinosaur group seems to have independently acquired its typical set of dental traits.
- (7) The phylogenetic relationships of the basal members of each major dinosaur group have recently been reevaluated in the light of new evidence. Among ornithischians, unorthodox placements inside and outside Genasauria were proposed for *Lesothosaurus diagnosticus* and Heterodontosauridae, respectively. Within saurischians, both "Prosauropoda" and "Ceratosauria" were regarded as paraphyletic in their broader understanding. Yet, "core prosauropods" and coelophysoids may still represent smaller clades at the base of Sauropodomorpha and Theropoda, respectively.
- (8) Whereas the oldest dinosaurs were geographically restricted to south Pangea, including rare ornithischians and more abundant basal members of the saurischian lineage, the group achieved a nearly global distribution by Norian/Rhaetian times, especially with the radiation of saurischian groups such as "prosauropods" and coelophysoids. This suggests an "out of south Pangea" model of dinosaur radiation, but no model is better than the evidence upon which it stands. In this case, the evidence is restricted to a handful of fossils from scattered areas around the world, and more prospection work is needed in order to build a more reliable scenario of dinosaur origins and basal radiation.

VII. ACKNOWLEDGEMENTS

We thank the following for permission to examine specimens mentioned in this paper and help during this work: Angela Milner and Sandra Chapman (BMNH); Rainer Schoch and Rupert Wild (SMNS); Ricardo Martinez and Oscar Alcober (UNSJ); Dave Unwin (MB); Pat Holroyd, Randy Irmis, and Kevin Padian (UCMP); Michael Maisch (GPIT); Jaime Powell and Judith Babot (PVL); Mike Raath (QVM); Jerzy Dzik and Tomasz Sulej (ZPAL); Maria Claudia Malabarba (MCP); Jorge Ferigolo and Ana Maria Ribeiro (FZB/RS); and Emilio Vaccari (PULR). Aspects of this work were funded by grants from the Brazilian agencies CNPq, CAPES, and FAPESP (to M.C.L. and J.S.B.), Samuel Welles Fund—UC Berkeley (to M.D.E.), Agencia Nacional de Promoción Científica y Técnica (to F.E.N.), and Santander Bank (to J.S.B.). Comments by Mike Benton and an anonymous reviewer were much appreciated. This is contribution No. 15 of Laboratório de Paleontologia, FFCLRP-USP.

VIII. APPENDIX 1. INSTITUTIONAL ABBREVIATIONS

BMNH, Natural History Museum, London, UK; GPIT, Institut für Geologie und Paläontologie, Tübingen, Germany; MB, Humboldt Museum für Naturkunde, Berlin, Germany; MCP, Museu de Ciências e Tecnologia, PUCRS, Porto Alegre, Brazil; PULR, Museo de Ciencias Naturales, Universidad Nacional de La Rioja, La Rioja, Argentina; PVL, Fundación "Miguel Lillo", San Miguel de Tucumán, Argentina; PVSJ, Museo de Ciencias Naturales, Universidad Nacional de San Juan, San Juan Argentina; QVM, National Museum of Natural History, Harare, Zimbabwe; SMNS, Staatliches Museum für Naturkunde, Stuttgart, Germany; UCMP, University of California Museum of Paleontology, Berkeley, California, USA; ZPAL, Institute of Paleobiology of the Polish Academy of Science, Warsaw, Poland.

IX. REFERENCES

- ABDALA, F. & GIANNINI, N. P. (2002). Chiniquodontid cynodonts: systematic and morphometric considerations. *Palaeontology* 45, 1151–1170.
- ABDALA, F. & RIBEIRO, A. M. (2003). A new traversodontid cynodont from the Santa Maria Formation, Ladinian-Carnian, of southern Brazil, with a phylogenetic analysis of Gondwanan traversodontids. *Zoological Journal of the Linnean Society* 139, 529–545.
- ABDALA, F. & SMITH, R.M.H. (2009). A Middle Triassic cynodont fauna from Namibia and its implications for the biogeography of Gondwana. *Journal of Vertebrate Paleontology*, in press.
- ALCOBER, O. (2000). Redescription of the skull of Saurosuchus galilei (Archosauria: Rauisuchidae). Journal of Vertebrate Paleontology 20, 302–316.
- ALCOBER, O. & PARRISH, J. M. (1997). A new poposaurid from the Upper Triassic of Argentina. *Journal of Vertebrate Paleontology* 17, 548–556.
- Allain, R., Aquesbi, N., De Jax, J., Meyer, C., Monbaron, M., Montenat, C., Richir, P., Rochdy, M., Russell D. & Taquet, P. (2004). A basal sauropod dinosaur from the Early Jurassic of Morocco. *Comptes Rendus Palevol* 3, 199–208.

- ALLAIN, R., TYKOSKI R. S., AQUESBI, N., JALIL, N.-E., MON-BARON, M., RUSSELL, D. & TAQUET, P. (2007). An abelisauroid (Dinosauria: Teropoda) from the Early Jurassic of High Atlas Mountains, Morocco, and the radiation of ceratosaurs. *Journal of Vertebrate Paleontology* 27, 610–624.
- ALLEN, D. (2004). The phylogenetic status of Procompsognathus revisited. Journal of Vertebrate Paleontology 24(3, suppl.), 34A.
- ANDERSON, J. M. & ANDERSON, H. M. (1993). Terrestrial flora and fauna of the Gondwana Triassic: Part 1-occurrences. In *The Nonmarine Triassic* (eds. S. G. Lucas & M. Morales). *New Mexico Museum of Natural History & Sciences Bulletin* 3 3–12.
- ANDERSON, J. M., ANDERSON, H. M. & CRUICKSHANK, A.R.I. (1998). Late Triassic ecosystems of the Molteno/Lower Elliot biome of southern Africa. *Palaeontology* 41, 387–421.
- Andrews, C. W. (1921). On some remains of a theropodous dinosaur from the Lower Lias of Barrow—on—Soar. Annals and Magazine of Natural History 8, 570–576.
- ARCUCCI, A. B. (1987). Un nuevo Lagosuchidae (Thecodontia-Pseudosuchia) de la Fauna de los Chañares (Edad Reptil Chañarense, Triásico medio), La Rioja, Argentina. Ameghiniana 24, 89-94.
- ARCUCCI, A. B. (1997). Dinosauromorpha. In Encyclopedia of Dinosaurs (eds. P. J. Currie and K. Padian), pp. 179–184. Academic Press, San Diego.
- ARCUCCI, A. B. (1998). New information about dinosaur precursors from the Triassic Los Chañares Fauna, La Rioja, Argentina. *Journal of African Earth Sciences* 27, 9–10.
- ARCUCCI, A. B. (2005). Una reevalución de los dinosauriomorfos basales y el origen de Dinosauria. In Boletim de Resumos do II Congresso Latino-americano de Paleontologia de Vertebrados (eds. A. W. A. Kellner, D. D. R. Henriques & T. Rodrigues), p. 33. Museu Nacional, Rio de Janeiro, Série Livros 12.
- Arcucci, A. B. & Coria, R. A. (2003). A new Triassic carnivorous dinosaur from Argentina. *Ameghiana* **40**, 217–228.
- Attridge, J., Crompton, A. W. & Jenkins Jr., F. A. (1985). The southern African Liassic prosauropod *Massospondylus* discovered in North America. *Journal of Vertebrate Paleontology* 5, 128–132.
- AVANZINI, M. (2002). Dinosauromorph tracks from the Middle Triassic (Anisian) of the Southern Alps I (Valle di Non-Italy). *Bollettino della Società Geologica Italiana* **41**, 37–40.
- Averianov, A. O., Bakirov, A. A. & Martin, T. (2007). First definitive stegosaur from the Middle Jurassic of Kyrgyzstan. *Paläontologische Zeitschrift* **81**, 440–446.
- Averianov, A. O., Martin, T. & Bakirov, A. A. (2005). Pterosaur and dinosaur remains from the Middle Jurassic Balabansai Svita in the Northern Fergana Depression, Kyrgyzstan (Central Asia). *Palaeontology* **48**, 135–155.
- AZEVEDO, S. A. K., SCHULTZ, C. L. & BARBERENA, M. C. (1990).
 Novas evidências biostratigráficas e paleoecológicas na análise de evolução explosiva dos rincossauros do Triássico. *Paula-Coutiana*4 93–33
- BAEZ, A. M. & MARSICANO, C. A. (2001). A heterodontosaur ornithischian dinosaur from the Upper Triassic of Patagonia. *Ameghiana* 38, 271–279.
- Bakker, R. T. (1971). Dinosaur physiology and the origin of mammals. *Evolution* **25**, 636–658.
- BAKKER, R. T. (1986). The dinosaur heresies. Bath Press, Avon.
- Bakker, R. T. & Galton, P. M. (1974). Dinosaur monophyly and a new class of vertebrates. *Nature* **248**, 168–172.

- BAMBACH, R. K., KNOLL, A. H. & WANG, S. (2004). Origination, extinction, and mass depletions of marine diversity. *Paleobiology* 30, 522–542.
- BARRETT, P. M. (2000). Prosauropod dinosaurs and iguanas: speculations on the diets of extinct reptiles. In *Evolution of herbivory in terrestrial vertebrates*. (ed. H.-D. Sues), pp. 42–78. Cambridge University Press, Cambridge.
- BARRETT, P. M. & BATTEN, D. J. (eds.) (2007). Evolution and Palaeobiology of Early Sauropodomorph Dinosaurs. Special Papers in Palaeontology 77.
- BARRETT, P. M., BUTLER, R. J. & KNOLL, F. (2005a). Small-bodied ornithischian dinosaurs from the Middle Jurassic of Sichuan, China. *Journal of Vertebrate Paleontology* 24, 823–834.
- BARRETT, P. M., BUTLER, R. J., NOVAS, F. E., MOORE-FAY, S. C., MOODY, J. M., CLARK, J. M. & SÁNCHEZ-VILLAGRA, M. R. (2008). Dinosaur remains from the La Quinta Formation (Lower or Middle Jurassic) of the Venezuelan Andes. *Paläontologische Zeitschrift* 82, 163–177.
- BARRETT, P. M. & UPCHURCH, P. (2007). The evolution of herbivory in sauropodomorph dinosaurs. In *Evolution and Palaeobiology of Early Sauropodomorph Dinosaurs* (eds. P. M. Barrett and D. J. Batten). *Special Papers in Palaeontology* 77 91–112.
- Barrett, P. M, Upchurch, P. & Xiao-lin W. (2005b). Cranial osteology of *Lufengosaurus huenei* Young (Dinosauria: Prosauropoda) from the Lower Jurassic of Yunnan, People's Republic of China. *Journal of Vertebrate Paleontology* 25, 806–822.
- BEGON, M., HARPER, J. L. & TOWNSEND, C. R. (1996). Ecology. Third Edition. Blackwell Science.
- Benedetto, J. L. (1973). Herrerasauridae, nueva familia de Saurísquios Triásicos. *Ameghiniana* 10, 89–102.
- Bennett, S. C. (1996). The phylogenetic position of the Pterosauria within Archosauromorpha. *Zoological Journal of the Linnean Society* **118**, 261–308.
- BENTON, M. J. (1983a). Dinosaur success in the Triassic: a noncompetitive ecological model. The Quarterly Review of Biology 58, 29–55.
- Benton, M. J. (1983b). The age of the rhynchosaurs. *New Scientist* **98**, 9–13.
- Benton, M. J. (1984). Dinosaurs' lucky break. *Natural History* 93, 54–59.
- BENTON, M. J. (1985). Classification and phylogeny of diapsid reptiles. Zoological Journal of the Linnean Society 84, 97–164.
- Benton, M. J. (1986a). More than one event in the late Triassic mass extinction. *Nature* **321**, 857–861.
- Benton, M. J. (1986b). The late Triassic reptile *Teratosaurus* a rauisuchian, not a dinosaur. *Palaeontology* **29**, 293–301.
- Benton, M. J. (1989). End-Triassic. In *Palaeobiology, a synthesis* (eds.
 D. E. G. Briggs and P. R. Crowther), pp. 194–198. Blackwell Science, Oxford.
- BENTON, M. J. (1990). Origin and interrelationships of dinosaurs. In *The Dinosauria* (eds. D. B. Weishampel, P. Dodson and H. Osmólska), pp. 11–30. University of California Press, Berkley.
- Benton, M. J. (1991). What really happened in the Late Triassic? *Historical Biology* 5, 263–278.
- Benton, M. J. (ed.) (1993). *The fossil record 2*. Chapman and Hall, London.
- BENTON, M. J. (1994a). Late Triassic terrestrial vertebrate extinctions: stratigraphic aspects and the record of the Germanic Basin. Paleontologia Lombarda 2, 19–38.

- BENTON, M. J. (1994b). Late Triassic to Middle Jurassic extinctions among continental tetrapods: testing the pattern. In *In the shadow* of the dinosaurs, early Mesozoic tetrapods (eds. N. C. Fraser and H.-D. Sues), pp. 366–397 Cambridge University Press, Cambridge.
- BENTON, M. J. (1997). II. Extinction, Triassic. In *Encyclopedia of Dinosaurs* (eds. P. J. Currie and K. Padian), pp. 230–236 Academic Press, San Diego.
- BENTON, M. J. (1999). Scleromochlus taylori and the origin of dinosaurs and pterosaurs. Philosophical Transactions of the Royal Society of London B 354, 1423–1446.
- Benton, M. J. (2000). Stems, nodes, crown clades, and rank-free lists: is Linnaeus dead? *Biological Reviews* **75**, 633–648.
- Benton, M. J. (2003). When life nearly died: the greatest mass extinction of all time. Thames & Hudson, London.
- BENTON, M. J. (2004). Origin and relationships of Dinosauria. In The Dinosauria, second edition (eds. D. B. Weishampel, P. Dodson and H. Osmólska), pp. 7–19. University of California Press, Berkley.
- BENTON, M. J. & CLARK, J. M. (1988). Archosaur phylogeny and the relationships of the Crocodylia. In *The Phylogeny and Classification of the Tetrapods. Vol. 1: Amphibians and Reptiles* (ed. M. J. Benton), pp. 295–338 Clarendon Press, Oxford.
- Benton, M. J., Juul, L., Storrs, G. W. & Galton, P. M. (2000). Anatomy and systematics of the prosauropod dinosaur *Thecodontosaurus antiquus* from the Upper Triassic of southern England. *Journal of Vertebrate Paleontology* **20**, 77–108.
- Benton, M. J. & Spencer, P. S. (1995). Fossil Reptiles of Great Britain. Chapman and Hall, London.
- Benton, M. J. & Walker, A. D. (1985). Palaeoecology, taphonomy and dating of Permo-Triassic reptiles from Elgin, north-east Scotland. *Palaeontology* **28**, 207–234.
- BITTENCOURT, J. S. (2008). Triassic dinosaurs from Brazil: species and clades of a diversified saurischian fauna. In *Libro de Resúmenes*, *III Congreso Latinoamericano de Paleontologia de Vertebrados* (eds. J. O. Calvo, R. J. Valieri, J. D. Porfiri and D. dos Santos), p. 24. Universidade Nacional del Comahue, Neuquen, Argentina.
- BITTENCOURT, J. S. & KELLNER, A. W. A. (2009). The anatomy and phylogenetic position of the Triassic dinosaur *Staurikosaurus* pricei Colbert, 1970. *Zootaxa* **2079**, 1–56.
- BLAKEY, R. (2006). Mollewide plate tectonic maps. http://jan.ucc.nau.edu/~rcb7/mollglobe.html.
- BONAPARTE, J. F. (1962). Descripción del cráneo y mandíbula de *Exaeretodon frenguellii* Cabrera, y su comparación con Diademodontidae, Tritylodontidae y los cinodontes sudamericanos. *Publicaciones del Museo Municipal de Ciencias Naturales y Tradicional de La Plata* 1, 135–202.
- Bonaparte, J. F. (1966). Cronología de algunas formaciones triásicas argentinas. Basada en restos de tetrápodos. *Revista de la Asociación Geológica Argentina* **21**, 20–38.
- Bonaparte, J. F. (1972). Los tetrápodos del sector superior de la Formación Los Colorados, La Rioja, Argentina (Triásico Superior). I Parte. *Opera Lilloana* 22, 1–183.
- Bonaparte, J. F. (1975). Nuevos materiales de *Lagosuchus talam-payensis* Romer (Thecodontia Pseudosuchia) y su significado en el origen de los Saurischia. Chañarense inferior, Triasico Medio de Argentina. *Acta Geologica Lilloana* 13, 5–90.
- BONAPARTE, J. F. (1976). *Pisanosaurus mertii* Casamiquela and the origin of the Ornithischia. *Journal of Paleontology* **50**, 808–820.
- Bonaparte, J. F. (1978). *Coloradia brevis* n. g. et n. sp. (Saurischia, Prosauropoda), dinosaurio Plateosauridae de la Formación los

- Colorados, Triasico Superior de La Rioja, Argentina. *Ameghiniana* 15, 327–332.
- BONAPARTE J. F. (1982). Faunal replacement in the Triassic of South America. *Journal of Vertebrate Paleontology* 2, 362–371.
- BONAPARTE, J. F. (1984). Locomotion in rauisuchid thecodonts. Journal of Vertebrate Paleontology 3, 210–218.
- Bonaparte, J. F. (1986). The early radiation and phylogenetic relationships of the Jurassic sauropod dinosaurs, based on vertebral anatomy. In *The beginning of the age of dinosaurs* (ed. K. Padian), pp. 247–258 Cambridge University Press, Cambridge.
- BONAPARTE, J. F. (1995). Origen de los dinosaurios. Anales de la Academia Nacional de Ciencias Exactas Físicas y Naturales de Buenos Aires 47, 77–88.
- BONAPARTE, J. F. (1997). El Triasico de San Juan La Rioja, Argentina y sus dinosaurios. Museo Argentino de Ciencias Naturales, Buenos Aires.
- Bonaparte J. F. & Barberena, M. C. (2001). On two advanced carnivorous cynodonts from the Late Triassic of southern Brazil. Bulletin of the Museum of Comparative Zoology 156, 59–80.
- Bonaparte J. F., Brea G., Schultz C. L. & Martinelli A. G. (2007). A new specimen of *Guaibasaurus candelariensis* (basal Saurischia) from the Late Triassic Caturrita Formation of southern Brazil. *Historical Biology* **19**, 73–82.
- BONAPARTE, J. F., FERIGOLO, J. & RIBEIRO, A. M. (1999). A new Early Late Triassic saurischian dinosaur from Rio Grande do Sul State, Brazil. *National Science Museum Monographs* **15**, 89–109.
- Bonaparte, J. F. & Plumares, J. A. (1995). Notas sobre el primer craneo de *Riojasaurus incertus* (Dinosauria, Prosauropoda, Melanorosauridae) del Triasico Superior de La Rioja, Argentina. *Ameghiniana* 32, 341–349.
- Bonaparte, J. F. & Powell, J. E. (1980). A continental assemblage of tetrapods from the Upper Cretaceous beds of El Brete, northwestern Argentina (Sauropoda—Coelurosauria—Carnosauria—Aves). Mémoires de la Société géologique de France 139, 19–28.
- Bonaparte, J. F. & Vince, M. (1979). El hallazgo del primer nido de dinosaurios triásicos (Saurischia, Prosauropoda) Triásico superior de Patagonia, Argentina. *Ameghiniana* **16**, 173–182.
- Bonnan, M. F., & Senter, P. (2007). Were the basal sauropodomorph dinosaurs *Plateosaurus* and *Massospondylus* habitual quadrupeds? *Special Papers in Palaeontology* 77, 139–155.
- BOTHA, J., ABDALA, F. & SMITH, R. (2007). The oldest cynodont: new clues on the origin and early diversification of the Cynodontia. Zoological Journal of the Linnean Society 149, 477–492.
- Brinkman, D. B. & Sues, H.–D. (1987). A staurikosaurid dinosaur from the Upper Triassic Ischigualasto Formation of Argentina and the relationships of the Staurikosauridae. *Palaeontology* **30**, 493–503.
- BRISTOWE, A. & RAATH, M.A. (2004). A juvenile coelophysoid skull from the early Jurassic of Zimbabwe, and the synonymy of Coelophysis and Syntarsus. Palaeontologia Africana 40, 31–41.
- Brusatte, S. L., Benton, M. J., Ruta, M. & Lloyd, G. T. (2008a). Superiority, competition, and opportunism in the evolutionary radiation of dinosaurs. *Science* **321**, 1485–1488.
- Brusatte, S. L., Benton, M. J., Ruta, M. & Lloyd, G. T. (2008b). The first 50 Myr of dinosaur evolution: macroevolutionary pattern and morphological disparity. *Biology Letters* 4, 733–736.

- BRUSATTE, S. L., BENTON, M. J., DESOJO, J. B. & LANGER, M. C. (2009). The higher-level phylogeny of Archosauria (Tetrapoda: Diapsida). *Journal of Systematic Palaeontology*, in press.
- BUCHHOLZ, P. W. (2002). Phylogeny and biogeography of basal Ornithischia. In *The Mesozoic in Wyoming* (ed. D. E. Brown), pp. 18–34 Tate Geological Museum, Casper.
- BUFFETAUT, E., MARTIN, V., SATTAYARAK, N. & SUTEETHORN, V. (1995). The oldest known dinosaur from Southeast Asia: a prosauropod from the Nam Phong Formation (Late Triassic) of northeastern Thailand. *Geological Magazine* 132, 739–742.
- Buffetaut, E., Suteethorn, V., Cuny, G., Tong, H., Le Loeuff, J., Khansubha, S. & Jongautchariyakul, S. (2000). The earliest known sauropod dinosaur. *Nature* **407**, 72–74.
- BUTLER, R. J. (2005). The 'fabrosaurid' ornithischian dinosaurs of the Upper Elliot Formation (Lower Jurassic) of South Africa and Lesotho. Zoological Journal of the Linnean Society 145, 175–218.
- BUTLER, R. J., PORRO, L. B. & HECKERT, A. B. (2006). A supposed heterodontosaurid tooth from the Rhaetian of Switzerland and a reassessment of the European Late Triassic record of Ornithischia (Dinosauria). Neues Jahrbuch für Geologie und Paläontologie, Monatshefte 10. 613–633.
- BUTLER, R. J., SMITH, R. M. H. & NORMAN, D. B. (2007).
 A primitive ornithischian dinosaur from the Late Triassic of South Africa, and the early evolution and diversification of Ornithischia. *Proceedings of the Royal Society B* 274, 2041–2046.
- Butler, R., Upchurch, P. & Norman, D.B. (2008). The phylogeny of the ornithischian dinosaurs. *Journal of Systematic Palaeontology* **6**, 1–40.
- CAMP, C. L. (1936). A new type of small bipedal dinosaur from the Navajo Sandstone of Arizona. *University of California Publications on Geological Sciences* 24, 39–56.
- CANTINO, P.D. & DE QUEIROZ, K. (2007). *International Code of Phylogenetic Nomenclature*. Version 4. http://www.ohiou.edu/phylocode/.
- CARPENTER, K. (1997). A giant coelophysoid (Ceratosauria) theropod from the Upper Triassic of New Mexico, USA. *Neues Jahrbuch für Geologie und Paläontologie Abhandlungen* **205**, 189–208.
- CARRANO, M. T. (2000). Homoplasy and the evolution of dinosaur locomotion. *Paleobiology* 26, 489–512.
- CARRANO, M.T., HUTCHINSON, J.R. & SAMPSON, S.D. (2005). New information on Segisaurus halli, a small theropod dinosaur from the Early Jurassic of Arizona. Journal of Vertebrate Paleontology 22, 510–534.
- CARRANO, M. T. & SAMPSON, S. D. (2004). A review of coelophysoids (Dinosauria: Theropoda) from the Early Jurassic of Europe, with comments on the late history of the Coelophysoidea. Neues Jahrbuch für Geologie und Palaontologie Monatshefte 2004, 537–558.
- CARRANO, M. T. & SAMPSON, S. D. (2008). The phylogeny of Ceratosauria (Dinosauria: Theropoda). Journal of Systematic Palaeontology 6, 183–236.
- CARRANO, M. T., SAMPSON, S. D. & FORSTER, C. A. (2002). The osteology of *Masiakasaurus knopfleri*, a small abelisauroid (Dinosauria: Theropoda) from the Late Cretaceous of Madagascar. *Journal of Vertebrate Paleontology* 22, 510–534.
- Casamiquela, R. M. (1967). Un nuevo dinosaurio ornitischio Triásico (*Pisanosaurus mertii*; Ornithopoda) de la Formación Ischigualasto, Argentina. *Ameghiniana* **4**, 47–64.
- Caselli, A.T., Marsicano, C.A. & Arcucci, A.B. (2001). Sedimentología y paleontología de la Formación Los Colorados,

- Triásico superior (provincias de La Rioja y San Juan, Argentina). Revista de la Asociación Geológica Argentina **56**, 173–188.
- CHARIG, A. J. (1972). The evolution of the archosaur pelvis and hind-limb: an explanation in functional terms. In *Studies* in *Vertebrate Evolution* (eds. K. A. Joysey and T. S. Kemp), pp. 121–155 Oliver & Boyd, Edinburgh.
- CHARIG, A.J. (1980). Differentiation of lineages among Mesozoic tetrapods. *Memoir de la Société Géologique de France* **139**, 207–210.
- CHARIG, A.J. (1984). Competition between therapsids and archosaurs during the Triassic Period: a review and synthesis of current theories. Symposia of the Zoological Society of London 52, 597–628.
- CHARIG, A. J. & CROMPTON, A. W. (1974). The alleged synonymy of *Lycorhinus* and *Heterodontosaurus*. *Annals of the South African Museum* **64**, 167–189.
- CHARIG, A. J., ATTRIDGE, J. & CROMPTON, A. W. (1965). On the origin of the sauropods and the classification of the Saurischia. *Proceedings of the Linnean Society of London* **176**, 197–221.
- CHATTERJEE, S. (1978). A primitive parasuchid (phytosaur) reptile from the Upper Triassic Maleri Formation of India. *Palaeontology* 21, 83–127.
- Chatterjee, S. (1982). A new cynodont reptile from the Triassic of India. *Journal of Paleontology* **56**, 203–214.
- Chatterjee, S. (1984). A new ornithischian dinosaur from the Triassic of North America. *Naturwissenschaften* **71**, 630–631.
- Chatterjee, S. (1987). A new theropod dinosaur from India with remarks on the Gondwana-Laurasia connection in the Late Triassic. In *Gondwana Six: Stratigraphy Sedimentology and Paleontology* (ed. G. D. Mckenzie). Geophysical Monography 41 183–189.
- Chatterjee, S. (1991). Cranial anatomy and relationships of a new Triassic bird from Texas. *Philosophical Transactions of the Royal Society of London B* **332**, 277–342.
- Christian, A. & Preuschoft, H. (1996). Deducing the body posture of extinct large vertebrates from the shape of the vertebral column. *Palaeontology* **39**, 801–812.
- CLARKE, J. A. (2004). Morphology, phylogenetic taxonomy, and systematics of *Ichthyornis* and *Apatornis* (Avialae: Ornithurae). Bulletin of the American Museum of Natural History 286, 1–179.
- COLBERT, E. H. (1958). Triassic tetrapod extinction at the end of the Triassic Period. *Proceedings of the National Academy of Sciences* 44, 973–977.
- COLBERT, E. H. (1964). Relationships of the saurischian dinosaurs. American Museum Novitates 2181, 1–24.
- COLBERT, E. H. (1970). A saurischian dinosaur from the Triassic of Brazil. American Museum Novitates 2405, 1–39.
- COLBERT, E. (1981). A primitive ornithischian dinosaur from the Kayenta Formation of Arizona. Bulletin of the Museum of Northern Arizona 53, 1–61.
- COLBERT, E. H. (1989). The Triassic dinosaur Coelophysis. Bulletin of the Museum of Northern Arizona 57, 1–160.
- Colbert, E. H., Charig, A. J., Dodson, P., Gillette, D. D., Ostrom, J. H., & Weishampel, D. (1992). *Coelurus bauri* Cope 1887 (currently *Coelophysis bauri*; Reptilia, Saurischia): proposed replacement of the lectotype by a neotype. *Bulletin of Zoological Nomenclature* 49, 276–279.
- COLBERT, E. H. & RUSSELL, D. A. (1969). The small Cretaceous dinosaur Dromaeosaurus. American Musem Novitates 2380, 1–49.
- COLOMBI, C. E. & PARRISH, J. T. (2008). Late Triassic Environmental Evolution in Southwestern Pangea: Plant Taphonomy of the Ischigualasto Formation. *Palaios* 23, 778–795.

- COOMBS, W. P. (1990). Behaviour patterns of dinosaurs. In *The Dinosauria* (eds. D. B. Weishampel, P. Dodson and H. Osmólska), pp. 32–42 University of California Press, Berkley.
- COOPER, M. R. (1981). The prosauropod dinosaur *Massospondylus* carinatus Owen from Zimbabwe: its biology, mode of life and phylogenetic significance. Occasional Papers of the National Museums and Monuments of Rhodesia 6, 689–840.
- COOPER, M. R. (1985). A revision of the ornithischian dinosaur Kangnasaurus coetzeei Haughton, with a classification of the Ornithischia. Annals of the South African Museum 95, 281–317.
- COPE, E. D. (1866). Remarks on dinosaur remains from New Jersey. Proceedings of the Academy of Natural Sciences of Philadelphia 1866, 275–279.
- COPE, E. D. (1889). On a new genus of Triassic Dinosauria. *The American Naturalist* 23, 626.
- CORIA, R. A. & SALGADO, L. (2000). A basal Abelisauria Novas 1992 (Theropoda—Ceratosauria) from the Cretaceous of Patagonia, Argentina. *Gaia* 15, 89–102.
- CORNET, B. & OLSEN, P. E. (1990). Early to Middle Carnian (Triassic) flora and fauna of the Richmond and Taylorsville basins, Virginia and Maryland, U.S.A. Virginia Museum of Natural History, Martinsville.
- Cox, C. B. (1965). New Triassic dicynodonts from South America, their origins and relationships. *Philosophical Transactions of the Royal Society of London B* **248**, 457–516.
- Cox, C. B. (1967). Changes in terrestrial vertebrate faunas during the Mesozoic. In The Fossil Record (ed. W. B. Harland), pp. 71–89 Geological Society, London.
- CROWLEY, T.J. (1994). Pangean climates. In: Pangea: Paleoclimate, Tectonics, and Sedimentation during Accretion, Zenith and Breakup of a Supercontinent (ed. G.D. Klein). Geological Society of America Special Papers 288 25–39.
- CROMPTON, A. W. & ATTRIDGE, J. (1986). Masticatory apparatus of the larger herbivores during Late Triassic and Early Jurassic times. In *The beginning of the age of dinosaurs* (ed. K. Padian), pp. 223–236 Cambridge University Press, Cambridge.
- CROMPTON, A. W. & CHARIG, A. J. (1962). A new ornithischian from the Upper Triassic of South Africa. *Nature* 196, 1074–1077.
- CRUICKSHANK, A. R. I. (1975). The origin of sauropod dinosaurs. South African Journal of Science 71, 89–90.
- CRUICKSHANK, A. R. I. (1979). The ankle joint in some early archosaurs. South African Journal of Science 75, 168–178.
- CUNY, G. (1995). French vertebrate faunas and the Triassic-Jurassic boundary. *Palaeogeography*, *Palaeoclimatology*, *Palaeoecology* 119, 343–358.
- Cuny, G., Hunt, A. P., Mazin, J-M. & Rauscher, R. (2000). Teeth of enigmatic neoselachian sharks and an ornithischian dinosaur from the uppermost Triassic of Lons-le-Saunier (Jura France). *Paläontologische Zeitschrift* **74**, 171–185.
- Currie, B. S., Colombi, C. E., Tabor, N. J., Shipman, T. C. & Montañez, I. P. (2009). Stratigraphy and architecture of the Upper Triassic Ischigualasto Formation, Ischigualasto Provincial Park, San Juan, Argentina. *Journal of South American Earth Sciences* 27, 74–97.
- CURRIE, P. J. (1997). Theropoda. In *Encyclopedia of Dinosaurs* (eds. P. J. Currie and K. Padian), pp. 731–737 Academic Press, San Diego.

- CURRIE, P. J. & PADIAN, K. (1997a). Genasauria. In *Encyclopedia of Dinosaurs* (eds. P. J. Currie and K. Padian), p. 271. Academic Press, San Diego.
- Currie, P. J. & Padian, K. (1997b). The codontia. In *Encyclopedia of Dinosaurs* (eds. P. J. Currie and K. Padian), p. 728. Academic Press, San Diego.
- DA ROSA, A. A. S. LEAL, L. A. BOELTER, R. A. & DAMBROS, C. S. (2006). Um novo Sauropodomorpha para o Triássico Superior do sul do Brasil. *Revista Ciência e Natura* Edição Especial 31.
- DE QUEIROZ, K. & GAUTHIER, J. (1990). Phylogeny as a central principle in taxonomy: phylogenetic definitions of taxon names. *Systematic Zoology* **39**, 307–322.
- DE QUEIROZ, K. & GAUTHIER, J. (1992). Phylogenetic taxonomy. Annual Review of Ecology and Systematics 23, 449–480.
- DE QUEIROZ, K. & GAUTHIER, J. (1994). Toward a phylogenetic system of biological nomenclature. *Trends in Ecology and Evolution* 9, 27–31.
- DEMATHIEU, G. & DEMATHIEU, P. (2004). Chirotheria and other ichnotaxa of the European Triassic. *Ichnos* 11, 79–88.
- DILKES, D. W. (1998). The Early Triassic rhynchosaur *Mesosuchus browni* and the interrelationships of basal archosauromorph reptiles. *Philosophical Transactions of the Royal Society of London B* **353**, 501–541.
- DONG, Z.-M. (2001). Primitive armored dinosaur from the Lufeng Basin, Yunnan. In *Mesozoic Vertebrate Life* (eds. D. H. Tanke & K. Carpenter), pp. 237–242 Indiana University Press, Bloomington.
- Dzik, J. (2003). A beaked herbivorous archosaur with dinosaur affinities from the Early Late Triassic of Poland. *Journal of Vertebrate Paleontology* **23**, 556–574.
- Dzik, J. & Sulej, T. (2007). A review of the early triassic krasiejów biote from Silesia, Poland. *Paleontologia Polonica* **64**, 3–27.
- DZIK, J., SULEJ, T. & NIEDYWIEDZKI, G. (2008). A dicynodonttheropod association in the latest Triassic of Poland. ACTA Paleontologica Polonica 53, 733-7381.
- ELLENBERGER, P. (1974). Contributionà la classification des pistes de vertébrés du Trias: les types du Stormberg d'Afrique du Sud (IIème Partie, le Stormberg supérieur I Le biome de la zone B/1 ou niveau de Moyeni: ses biocénoses). *Palaeovertebrata* (Mémoire Extraordinaire) 104, 1–143.
- EVANS, S.E. & MILNER, A.R. (1994). Middle Jurassic microvertebrate Issemblages from the British Isles. in *In the Shadow of* the Dinosaurs, Early Mesozoic Tetrapods (eds. N. C. Fraser and H.-D. Sues), pp. 303–321 Cambridge University Press, Cambridge.
- EWER, R. F. (1965). The anatomy of the thecodont reptile *Euparkeria* capensis Broom. *Philosophical Transactions of the Royal Society of London* B **248**, 379–435.
- Ezcurra, M. D. (2006). A review of the systematic position of the dinosauriform archosaur *Eucoelophysis baldwini* from the Upper Triassic of New Mexico, USA. *Geodiversitas* 28, 649–684.
- EZCURRA, M. D. (2008). A new early dinosaur from the Carnian Ischigualasto Formation (Nw Argentina) and the origin of dinosaurs. In: *Libro de Resúmenes, III Congreso Latinoamericano de Paleontologia de Vertebrados* (eds. J. O. Calvo, R. J. Valieri, J. D. Porfiri and D. dos Santos), p. 87. Universidade Nacional del Comahue, Neuquen, Argentina.
- Ezcurra, M. D. & Cuny, G. (2007). The coelophysoid *Lophostro-pheus airelensis*, gen. nov.: a review of the systematics of "*Lilienster-nus*" airelensis from the Triassic-Jurassic outcrops of Normandy (France). *Journal of Vertebrate Paleontology* 27, 73–86.

- EZCURRA, M. D, LECUONA, A. & IRMIS, R. B. (2008). A review of the archosaur *Trialestes romeri* (Suchia, Crocodylomorpha) from the Upper Triassic Ischigualasto Formation of Argentina. In: *Libro de Resúmenes, III Congreso Latinoamericano de Paleontologia de Vertebrados* (eds. J. O. Calvo, R. J. Valieri, J. D. Porfiri and D. dos Santos), p. 88. Universidade Nacional del Comahue, Neuquen, Argentina.
- EZCURRA, D. M. & NOVAS, F. E. (2007a). Phylogenetic relationships of the Triassic theropod *Zupaysaurus Rougieri* from NW Argentina. *Historical Biology* 19, 35–72.
- EZCURRA, D. M. & NOVAS, F. E. (2007B). New dinosaur remains (Saurischia: Herrerasauridae) from the Ischigualasto Formation (Carnian) of NW Argentina. *Ameghiniana* 44, 17R.
- EZCURRA, M. & NOVAS, F. E. (2008). A review of the dinosaur diversity of the Ischigualasto Formation (Carnian, NW Argentina): insights on early dinosaur evolution. In *Boletim de Resumos, VI Simpósio Brasileiro de Paleontologia de Vertebrados* (eds. M. C. Langer, J. S. Bittencourt and M. C. Castro). *Paleontologia Em Destaque* Edição Especial 88–89.
- FARIÑA, R. A. (1995). Bone strength and habits in large glyptodonts. Lethaia 28, 189–196.
- FECHNER, R. (2006). Evolution of bipedality in dinosaurs. *Journal of Vertebrate Paleontology* **26**(3, Suppl.), 60A.
- Ferigolo, J. & Langer, M. C. (2007). A late Triassic dinosauriform from south Brazil and the origin of the ornithischian predentary bone. *Historical Biology* **19**, 23–33.
- FLYNN, J. J., FOX, S. R., PARRISH, J. M., RANIVOHARIMANANA, L. & WYSS, A. R. (2006). Assessing diversity and paleoecology of a Middle Jurassic microvertebrate assemblage from Madagascar. New Mexico Museum of Natural History & Science Bulletin 37, 476–489.
- FLYNN, J., NESBITT, S., PARRISH, M., RANIVOHARIMANANA, L. & WYSS, A. (2008). A new species of basal archosauromorph from the Late Triassic of Madagascar. *Journal of Vertebrate Paleontology* **28**(3, Suppl.), 78A.
- FLYNN, J. J., PARRISH, J. M.; RAKOTOSAMIMANANA, B.; SIM-SON, W. F.; WHATLEY, R. L. & WYSS, A. R. (1999). A Triassic fauna from Madagascar, including early dinosaurs. *Science* 286, 763–765.
- Frakes, L. A, Francis, E. & Syktus, J. I. (1992). Climate modes of the Phanerozoic; the history of the Earth's climate over the past 600 million years. Cambridge University Press. Cambridge.
- FRASER, N. C. (1994). Assemblages of small tetrapods from British Late Triassic fissure fillings. In *In the shadow of the dinosaurs, early Mesozoic tetrapods* (eds. N. C. Fraser and H.-D. Sues), PP. 214–226 Cambridge University Press, Cambridge.
- Fraser, N. C. (2006). Dawn of the Dinosaurs: Life in the Triassic. Indiana University Press, Bloomington.
- FRASER, N. C. & SUES, H.-D. (1994). Comments on Benton's "Late Triassic to Middle Jurassic extinctions among continental tetrapods". In *In the shadow of the dinosaurs, early Mesozoic tetrapods* (eds. N. C. Fraser and H.-D. Sues), pp. 398–400 Cambridge University Press, Cambridge.
- FRASER, N. C., PADIAN, K., WALKDEN, G. M. & DAVIS, A. L. M. (2002). Basal dinosauriform remains from Britain and the diagnosis of the Dinosauria. *Palaeontology* 45, 78–95.
- FURIN, S., PRETO, N., RIGO, M., ROGHI, G., GIANOLLA, P., CROWLEY, J. L., & BOWRING, S. A. (2006). High-precision U-Pb zircon age from the Triassic of Italy: implications for the Triassic time scale and the Carnian origin of calcareous nannoplankton and dinosaurs. *Geology* 34, 1009–1012.

- GALLET, Y., KRYSTYN, L., BESSE, J. & MARCOUX, J (2003). Improving the Upper Triassic Numerical time scale from cross-correlation between Tethyan marine sections and the continental Newark basin sequence. *Earth and Planetary Science Letters* 212, 255–261.
- GALTON, P. M. (1971). The prosauropod dinosaur Ammosaurus, the crocodile Protosuchus, and their bearing on the age of the Navajo sandstone of northeastern Arizona. Journal of Paleontology 45, 781–795.
- GALTON, P. M. (1972). Classification and evolution of ornithopod dinosaurs. *Nature* 239, 464–466.
- GALTON, P. M. (1973). On the anatomy and relationships of *Efraasia diagnostica* (Huene) n. gen., a prosauropod dinosaur (Reptilia: Saurischia) from the Upper Triassic of Germany. *Paläontologische Zeitschrift* 47, 229–255.
- GALTON, P. M. (1976). Prosauropod dinosaurs (Reptilia: Saurischia) of North America. Postilla 169, 1–98.
- GALTON, P. M. (1977). On Staurikosaurus pricei, an early saurischian dinosaur from the Triassic of Brazil, with notes on the Herrerasauridae and Poposauridae. Paläontologische Zeitschrift 51, 234–245.
- GALTON, P. M. (1978). Fabrosauridae, the basal family of ornithischian dinosaurs (Reptilia: Ornithischia). *Paläeontologische Zeitschrift* 52(1/2): 138–159.
- Galton, P. M. (1980). European Jurassic ornithopod dinosaurs of the families Hypsilophodontidae and Camptosauridae. *Neues Jahrbuch für Geologie und Paläontologie Abhandlungen* **160**, 73–95.
- GALTON, P. M. (1983a). Armored dinosaurs (Ornithischia: Ankylosauria) from the Middle and Upper Jurassic of England. *Géobios* 13, 825–837.
- Galton, P. M. (1983b). The oldest ornithischian dinosaur in North America from the Late Triassic of Nova Scotia, NC and PA. Geological Society of America, Abstracts with programs 15, 122.
- GALTON, P. M. (1984). Cranial anatomy of the prosauropod dinosaur *Plateosaurus* from the Knollenmergel (Middle Keuper, Upper Triassic) of Germany. I. Two complete skulls from Trossingen/Württ, with comments on the diet. *Geologica et Palaeontologica* 18, 139–171.
- GALTON, P. M. (1985a). Cranial anatomy of the prosauropod dinosaur *Plateosaurus* from the Knollenmergel (Middle Keuper) of Germany. II. All the cranial material and details of soft-part anatomy. *Geologica et Palaeontologica* 19, 119–159.
- Galton, P. M. (1985b). The poposaurid thecodontian *Teratosaurus suevicus* v. Meyer, plus referred specimens mostly based on prosauropod dinosaurs, from the Middle Stubensandstein (Upper Triassic) of Nordwürttemberg. *Stuttgarter Beiträge zur Naturkunde B* **116**, 139–171.
- GALTON, P. M. (1986). Herbivorous adaptations of Late Triassic and Early Jurassic dinosaurs. In *The beginning of the age of dinosaurs* (ed. K. Padian), pp. 203–221 Cambridge University Press, Cambridge.
- GALTON, P. M. (1989). Prosauropoda, the basal Sauropodomorpha. In *The age of dinosaurs* (eds. K. Padian and D. J. Chure), pp. 80–84 The Paleontological Society, Knoxville, Short Courses in Palaeontology 2.
- GALTON, P. M. (1990). Stegosauria. In *The Dinosauria* (eds.
 D. B. Weishampel, P. Dodson and H. Osmólska), pp. 435–455
 University of California Press, Berkley.

- GALTON, P. M. (2000). Are Spondylosoma and Staurikosaurus (Santa Maria Formation, Middle-Upper Triassic, Brazil) the oldest known dinosaurs? Paläontologische Zeitschrift 74, 393–423.
- GALTON, P. M. (2001). Prosauropod dinosaurs from the Upper Triassic of Germany. In Actas de las I Jornadas Internacionales sobre Paleontología de Dinosaurios y su Entorno (ed. Colectivo Arqueológico-Paleontológico de Salas), pp. 25–92 Junta de Castilla y León, Burgos, Spain.
- GALTON, P. M (2005A). Bones of large dinosaurs (Prosauropoda and Stegosauria) from the Rhaetic Bone Bed (Upper Triassic) of Aust Cliff, Southwest England. Revue de Paléobiologie 24, 51–74.
- Galton, P. M. (2005B). Teeth of Ornithischian Dinosaurs (Mostly Ornithopoda) from the Morrison Formation (Upper Jurassic) of the Western United States. In *Horns and Beaks. Ceratopsian and Ornithopod Dinosaurs* (Ed. K. Carpenter), PP. 17–48 Indiana University Press, Bloomington.
- Galton, P. M. (2007). Notes on the remains of archosaurian reptiles, mostly basal sauropodomorph dinosaurs, from the 1834 fissure fill (Rhaetian, Upper Triassic) at Clifton in Bristol, southwest England. *Revue de Paléobiologie* **26**, 505–559.
- GALTON, P. M. & POWELL, H. P. (1983). Stegosaurian dinosaurs from the Bathonian (Middle Jurassic) of England, the earliest record of Stegosauridae. Géobios 16, 219–229.
- GALTON, P. M. & UPCHURCH, P. (2000). Prosauropod dinosaurs: homeotic transformations ("frame shifts") with third sacral as a caudosacral or a dorsosacral. *Journal of Vertebrate Paleontology* 20(3, SUPPL.), 43A.
- Galton, P. M. & Upchurch, P. (2004). Prosauropoda. p. 232–258. In *The Dinosauria, second edition* (eds. D. B. Weishampel, P. Dodson and H. Osmólska), PP. 232–258 University of California Press, Berkley.
- Galton, P. M. & Van Heerden, J. (1998). Anatomy of the prosauropod dinosaur *Blikanasaurus cromptoni* (Upper Triassic, South Africa), with notes on the other tetrapods from the lower Elliot Formation. *Paläontologische Zeitschrift* 72, 163–177.
- Galton, P. M. & Walker, A. (1996). Supposed prosauropod dinosaurs from Middle Triassic of England referred to Parasauchia and Dinosauriformes. *Neues Jarhbuch für Geologie und Paläontologie Monatshefte* **1996**, 727–738.
- Galton, P. M., Yates, A. M. & Kermack, D. (2007). *Pantydraco* n. gen. for *Thecodontosaurus caducus* Yates, 2003, a basal sauropodomorph dinosaur from the Upper Triassic or Lower Jurassic of South Wales, UK. *Neues Jahrbuch für Geologie und Paläontologie Abhandlungen* **243**, 119–125.
- Gatesy, S. M., Middleton, K. M., Jenkins, F. A. & Shubin, N. H. (1999). Three dimensional preservation on foot movements in Triassic theropod dinosaurs. *Nature* **399**, 141–144.
- GAUFFRE, F.-X. (1993). The prosauropod dinosaur Azendohsaurus laaroussi from the Upper Triassic of Morocco. Palaeontology 36, 897–908.
- GAUTHIER, J. (1986). Saurischian monophyly and the origin of birds. In *The origin of Birds and the Evolution of Flight* (ed. K. Padian). Memoir of the California Academy of Science 8 1–55.
- GAUTHIER, J., CANNATELLA, D., DE QUEIROZ, K., KLUGE, A. G. & ROWE, T. (1989). Tetrapod phylogeny. In *The hierarchy of life:* molecules and morphology in phylogenetic analysis (eds. B. Fernholm, K. Bremer & H. Jornvall), PP. 337–353 Elsevier, Amsterdam.
- GAUTHIER, J. & DE QUEIROZ, K. (2001). Feathered dinosaurs, flying dinosaurs, crown dinosaurs, and the name "Aves". In New Perspectives on the Origin and Early Evolution of Birds: Proceedings of the

- International Symposium in Honor of John H. Ostrom (eds. J. Gauthier & L.F. Gall), PP. 7–41 Peabody Museum of Natural History, New Haven.
- Gauthier, J. & Padian, K. (1985). Phylogenetic, functional, and aerodynamic analyses of the origin of birds and their flight. In *The Beginning of Birds* (eds. M. K. Hecht, J. H. Ostrom, G. Viohl and P. Wellnhofer), PP. 185–197 Freunde des Jura Museums, Eichstätt.
- GILLETTE, D. D. (2003). The geographic and phylogenetic position of sauropod dinosaurs from the Kota formation (Early Jurassic) of India. Journal of Asian Earth Sciences 21, 683–689.
- GLEN, A. S. & DICKMAN, C. R. (2008). Niche overlap between marsupial and eutherian carnivores: does competition threaten the endangered spotted-tailed quoll? *Journal of Applied Ecology* 45, 700–707.
- GODEFROIT, P. & CUNY, G. (1997). Archosauriform teeth from the upper Triassic of Saint-Nicolas-de-Port (northeastern France). Palaeovertebrata 26, 1–34.
- Godefroit, P. & Knoll, F. (2003). Late Triassic dinosaur teeth from southern Belgium. *Comptes Rendus Palevol* 2, 3–11.
- GOLONKA, J. (2002). Plate-tectonic Maps of the Phanerozoic. In *Phanerozoic Reef Patterns* (eds. W. Kiessling, E. Flügel and J. Golonka). Society for Sedimentary Geology Special Publication 72 21–75.
- GOLONKA, J. (2007). Late Triassic and Early Jurassic palaeogeography of the world. *Palaeogeography*, *Palaeoclimatology*, *Palaeoecology* 244, 297–307.
- GOLONKA, J. & FORD, D. W. (2000). Pangean (Late Carboniferous-Middle Jurassic) paleoenvironment and lithofacies. *Palaeogeogra*phy, Palaeoclimatology, Palaeoecology 161, 1–34.
- Gow, C. E. (1975). A new heterodontosaurid from the Red Beds of South Africa showing clear evidence of tooth replacement. Zoological Journal of the Linnean Society of London 57, 335–339.
- Gow, C. E., KITCHING, J. W. & RAATH, M. A. (1990). Skulls of the prosauropod dinosaur *Massospondylus carinatus* Owen in the collections of the Bernard Price Institute for Palaeontological Research. *Palaeontologia Africana* 27, 45–58.
- GOWER, D. J. (1999). The cranial and mandibular osteology of a new rauisuchian archosaur from the Middle Triassic of southern Germany. Stuttgarter Beiträge zur Naturkunde B 280, 1–49.
- GOWER, D. J. (2003). Osteology of the early archosaurian reptile Erythrosuchus africanus Broom. Annals of the South Africa Museum 110, 1–88.
- GOWER, D. J. & SENNIKOV A. G. (2000). Early archosaurs from Russia. In *The age of dinosaurs in Russia and Mongolia* (eds. M. J. Benton, M. A. Shishkin, D. M. Unwin and E. N. Kurochkin), pp. 140–159 Cambridge University Press, Cambridge.
- HALLAM, A. (1981). The end-Triassic bivalve extinction event. Palaeogeography, Palaeoclimatology, Palaeoecology 35, 1-44.
- HALLAM, A. (1985). A review of Mesozoic climates. Journal of the Geological Society 142, PP. 433–445.
- HALLAM, A. (1990). The end-Triassic mass extinction event. In Global catastrophes in earth history: an interdisciplinary conference on impacts, volcanism, and mass mortality (eds. V. L. Sharpton and P. D. Ward). Geological Society of America Special Paper 247, 577-583.
- Hammer, W. R., Collinson, J.W. & Ryan, W.J. (1990). A new Triassic vertebrate fauna from Antarctica and its depositional setting. *Antarctic Science* 2, 163–169.

- HAMMER, W. R. & HICKERSON, W. J. (1994). A crested theropod dinosaur from Antarctica. Science 264, 828–830.
- HAUBOLD, H. (1991). Ein neuer Dinosaurier (Ornithischia, Thyreophora) aus dem unteren Jura des nördlichen Mitteleuropa. Revue de Paléobiologie 9, 149–177.
- Haubold, H. & Klein, H. (2002). Chirotherien und Grallatoriden aus der Unteren bis Oberen Trias Mitteleuropas und die Entstehung der Dinosauria. *Hallesches Jahrbuch für Geowissenschaften* **B24**, 1–22.
- HE, X., LI, K. & CAI, K. (1988). [The Middle Jurassic Dinosaurian Fauna from Dashanpu, Zigong, Sichuan: sauropod dinosaurs. Vol. 4, Omeisaurus tanfuensis.] Sichuan Scientific and Technological Publishing House, Chengdu. (in Chinese with English summary).
- HECKERT, A. B. (2002). A revision of the upper Triassic ornithischian dinosaur *Revueltosaurus*, with a description of a new species. *New Mexico Museum of Natural History & Science Bulletin* **21**, 253–267.
- HECKERT, A. B. (2004). Late Triassic microvertebrates from the lower Chinle Group (Otischalkian-Adamanian: Carnian), southwestern USA. *New Mexico Museum of Natural History & Science Bulletin* 27, 1–170.
- HECKERT, A. B. & LUCAS, S. G. (2002). South American occurrences of the adamanian (Late Triassic: latest Carnian) index taxon Stagonolepis (Archosauria: Aetosauria) and their biochronological significance. Journal of Paleontology 76, 852–863.
- HECKERT, A. B., LUCAS, S. G. & SULLIVAN, R. M. (2000). Triassic dinosaurs of New Mexico. New Mexico Museum of Natural History & Science Bulletin 17, 17–26.
- HOLSER, W. T. & MAGARITZ, M. (1987). Events near the Permian-Triassic boundary. *Modern Geology* 11, 155–180.
- HOLTZ, T.R. (1994). The phylogenetic position of Tyrannosauridae: implications for theropod systematics. *Journal of Paleontology* 68, 1110–1117.
- HOLTZ, T. R. (2000). A new phylogeny of the carnivorous dinosaurs. *Gaia* 15, 5–61.
- HOLTZ, T. R. & OSMÓLSKA, H. (2004). Saurischia. In *The Dinosauria, second edition* (eds. D. B. Weishampel, P. Dodson and H. Osmólska), pp. 21–24 University of California Press, Berkley.
- HOLTZ, T. R., MOLNAR, R. E. & CURRIE, P. J. (2004). Basal Tetanurae. In *The Dinosauria, second edition* (eds. D. B. Weishampel, P. Dodson and H. Osmólska), pp. 71–110 University of California Press, Berkley.
- Holz, M. & Scherer, C. (2000). Sedimentological and paleontological evidence of paleoclimatic change during the South Brazilian Triassic: the register of a global trend towards a humid paleoclimate. In *Epicontinental Triassic*, Vol. 3 (eds. G. H. Bachmann and I. Lerche). Zentralblatt für Geologie und Paläontologie (Teil I) 11–12 1589–1609.
- HOPSON, J. A. (1984). Late Triassic traversodont cynodonts from Nova Scotia and southern Africa. *Palaeontologia Africana* 25, 181–201.
- HOPSON, J. A. (1985). Morphology and relationships of Gomphodontosuchus brasiliensis von Huene (Synapsida, Cynodontia, Tritylodontoidea) from the Triassic of Brazil. Neues Jahrbuch für Geologie und Paläontologie Monatshefte 1985, 285–299.
- HORNUNG, T. & BRANDNER, R. (2005). Biochronostratigraphy of the Reingraben Turnover (Hallstatt Facies Belt): Local black shale events controlled by regional tectonics, climaticchange and plate tectonics. *Facies* 51, 460–479.

- HORNUNG, T., BRANDNER, R., KRYSTYN, L., JOACHIMSKI, M. M. & KEIM, L. (2007a). Multistratigraphic constraints on the NW Tethyan "Carnian Crisis". In *The Global Triassic* (eds. S. G. Lucas and J. A. Spielmann). *New Mexico Museum of Natural History & Science Bulletin* **41** 59–67.
- HORNUNG, T., KRYSTYN, L. & BRANDNER, R. (2007b). A Tethyswide mid-Carnian (Upper Triassic) carbonate productivity crisis: Evidence for the Alpine Reingraben Event from Spiti (Indian Himalaya)? Journal of Asian Earth Sciences 30, 285–302.
- Hu, S. (1993). A new Theropoda (*Dilophosaurus sinensis* sp. nov.) from Yunnan, China. Vertebrata PalAsiatica 31, 65–69.
- HUBER, P., LUCAS, S.G. & HUNT, A.P. (1993). Vertebrate biochronology of the Newark Supergroup Triassic, eastern North America. In *The Nonmarine Triassic* (eds. S. G. Lucas and M. Morales). *New Mexico Museum Natural History Science Bulletin* 3 179–186.
- Huene, F. von (1908). Die Dinosaurier der europäischen Triasformation, mit Berücksichtigung der ausser—europäischen Vorkomnisse (part). *Geologie und Paläontologie Abhandlungen* **6**(1, suppl.), 345–419.
- HUENE, F. von (1910). Ein primitiver Dinosaurier aus der mittleren Trias von Elgin. Geologie und Paläontologie Abhandlungen 8, 317–322.
- HUENE, F. von (1914). Beiträge zur Geschichte der Archosaurier. Geologie und Paläontologie Abhandlungen (Neue Folge) 13, 1–53.
- HUENE, F. von (1920). Bemerkungen zur Systematik und Stammesgeschichte einiger Reptilien. Zeitschrift für Induktive Abstammungslehre und Verebungslehre 24, 162–166.
- HUENE, F. von (1926). Vollständige Osteologie eines Plateosauriden aus dem schwäbischen Keuper. Geologie und Paläeontologie Abhandlungen (Neue Folge) 15, 139–179.
- HUENE, F. von (1929). Kurze Übersicht über die Saurischia und ihre natürlichen Zusammenhänge. Paläontologische Zeitschrift 11, 269–273.
- HUENE, F. von (1932). Die fossile Reptil-Ordnung Saurischia, ihre Entwicklung und Geschichte. Monographien zur Geologie und Paläontologie 4, 1–361.
- HUENE, F. von (1942). Die fossilen Reptilien des Südamerikanischen Gondwanalandes. C. H. Becksche Verlag, Munich.
- HUENE, F. von (1956). Paläontologie und Phylogenie der niederen Tetrapoden. Gustav Fischer Verlag, Jena.
- Huene, F. von & Stahlecker, R. (1931). Geologische Beobachtungen in Rio Grande do Sul. *Neues Jahrbuch für Geologie, Mineralogie und Paläontologie Abhandlungen Abteilung B* **65**, 1–82.
- Hungerbühler, A. (1998). Taphonomy of the prosauropod dinosaur *Sellosaurus*, and its implications for carnivore faunas and feeding habits in the Late Triassic. *Palaeogeography*, *Palaeoclimatology*, *Palaeoecology* **143**, 1–29.
- Hungerbühler, A. (2000). Heterodonty in the European phytosaur *Nicrosaurus kapffi* and its implications for the taxonomic utility and functional morphology of phytosaur dentitions. *Journal of Vertebrate Paleontology* **20**, 31–48.
- Hunt, AP. (1989). A new ?ornithischian dinosaur from the Bull Canyon Formation (Upper Triassic) of east central New Mexico.
 In: The Dawn of the Age of Dinosaurs in the American Southwest (eds. S. G. Lucas and A. P. Hunt), pp. 355–358 New Mexico Museum of Natural History, Albuquerque.
- HUNT, A. P. & LUCAS, S. G. (1994). Ornithischian dinosaurs from the Upper Triassic of the United States. In In the shadow of the dinosaurs, early Mesozoic tetrapods (eds. N. C. Fraser

- and H.– D. Sues), pp. 227–241. Cambridge University Press, Cambridge.
- Hunt, A. P., Lucas, S. G., Heckert, A. B., Sullivan, R. M. & Lockley, M. G. (1998). Late Triassic dinosaurs from the western United States. *Géobios* 31, 511–531.
- HUNT, A. P., LUCAS, S. G., HECKERT, A. B. & ZEIGLER, K. (2002). No significant nonmarine Carnian-Nnorian (Late Triassic) extinction event: evidence from Petrified Forest National Park. http://gsa.confex.com/gsa/2002AM/finalprogram/abstract_42936.htm
- HUXLEY, T. H. (1870). On the Classification of the Dinosauria with observations on the Dinosauria of the Trias. *Quarterly Journal of* the Geological Society 26, 32–51.
- ICZN (1996). Opinion 1842: Coelurus bauri Cope, 1887 (currently Coelophysis bauri; Reptilia, Saurischia): lectotype replaced by a neotype. Bulletin of Zoological Nomenclature 53, 142–144.
- ICZN (1999). International Code of Zoological Nomenclature, fourth edition. International Trust for Zoological Nomenclature, London.
- IRMIS, R. B. (2004). First report of Megapnosaurus (Theropoda: Coelophysoidea) from China. PaleoBios 24(3): 11–18.
- IRMIS, R. B. & KNOLL, F. (2008). New ornithischian dinosaur material from the Lower Jurassic Lufeng Formation of China. Neues Jahrbuch für Geologie und Paläontologie Abhandlungen 247, 117–128.
- IRMIS, R. B. & MUNDIL, R. (2008). New age constraints from the Chinle Formation revise global comparisons of Late Triassic vertebrate assemblages. *Journal of Vertebrate Paleontology* 28(3, suppl.), 95A.
- IRMIS, R. B., NESBITT, S. J., PADIAN, K., SMITH, N. D., TURNER A. H., WOODY D. & DOWNS, A. (2007a). A Late Triassic dinosauromorph assemblage from New Mexico and the rise of dinosaurs. *Science* 317, 358–361.
- IRMIS, R. B., PARKER, W. G., NESBITT, S. J. & LIU, J. (2007b).Early ornithischian dinosaurs: the Triassic record. *Historical Biology* 19, 3–22.
- JALIL, N.E. (1996). Les Vertébrés permiens et triasiques de la Formation d'Argana (Haut Atlas occidental): liste faunique préliminaire et implications stratigraphiques. In Le Permien et le Trias du Maroc: état des Connaissances (ed. F. Medina), pp. 227–250. Université Semlalia, Marrakech.
- JALIL, N. E. & KNOLL, F. (2002). Is Azendohsaurus laaroussii (Carnian, Morocco) a dinosaur? Journal of Vertebrate Paleontology 22(3, suppl.), 70A
- JENKINS, F. A., Jr., SHUBIN, N. H., AMARAL, W. W., GATESY, S. M., SCHAFF, C. R., CLEMMENSEN, L. B., DOWNS, L. B., DAVIDSON, A. R., BONDE, N., & OSBRAECK, F. (1994). Late Triassic continental vertebrates and depositional environments of the Fleming Fjord Formation, Jameson Land, east Greenland. Meddelelser om Grønland, Geoscience 32, 1–25.
- Juul, L. (1994). The phylogeny of basal archosaurs. *Paleontologia Africana* 31, 1–38.
- Kent, D.V. & Muttoni, G. (2003). Mobility of Pangea: implications for Late Paleozoic and Early Mesozoic paleoclimate. In *The Great Rift Valleys of Pangea in Eastern North America, Volume 1. Tectonics, Structure, and Volcanism* (eds. P. M. LeTourneau and P. E. Olsen), pp. 11–20 Columbia University Press, New York.
- Kent, D.V., Muttoni, G. & Brack, P. (2006). Reply to 'Discussion of "Magnetostratigraphic confirmation of a much faster tempo for sea-level change for the Middle Triassic Latemar platform carbonates" by D.V. Kent, G. Muttoni, and P. Brack

- [Earth Planet. Sci. Lett. 228 2004 369–377]' by L. Hinnov. Earth and Planetary Science Letters 243, 847–850.
- Kermack, D. (1984). New prosauropod material from South Wales. *Zoological Journal of the Linnean Society* **92**, 67–104.
- King, G. M. (1988). Anomodontia. In Handbuch der Paläoherpetologie, Teil 17 (ed. O. Kuhn), pp. 1–84. Fischer-Verlag, Stuttgart.
- KING, M. J. & BENTON, M. J. (1996). Dinosaurs in the Early and mid Triassic? - The footprint evidence from Britain. *Palaeogeogra*phy, *Palaeoclimatology*, *Palaeoecology* 122, 213–225.
- KITCHING, J. W. & RAATH, M. A. (1984). Fossils from the Elliott and Clarens Formations (Karoo sequence) of the northeastern Cape, Orange Free State and Lesotho and a suggested biozonation based on tetrapods. *Palaeontologia Africana* 25, 111–125.
- KNOLL, F. (2002a). Les Fabrosauridae Galton, 1972 (Dinosauria: Ornithischia): répartition géographique et stratigraphique, systématique et phylogénie. PhD thesis, Muséum National d'Histoire Naturelle, Paris, France, 243 pp.
- KNOLL, F. (2002b). Nearly complete skull of Lesothosaurus (Dinosauria: Ornithischia) from the Upper Elliot Formation (Lower Jurassic: Hettangian) of Lesotho. Journal of Vertebrate Paleontology 22, 238–243.
- KNOLL, F. (2002c). New skull of *Lesothosaurus* (Dinosauria: Ornithischia) from the Upper Elliot Formation (Lower Jurassic) of southern Africa. *Géobios* 35, 595–603.
- KNOLL, F. (2005). The tetrapod fauna of the Upper Elliot and Clarens formations in the main Karoo Basin (South Africa and Lesotho). Bulletin de la Société Géologique de France 176, 81–91.
- KNOLL, F. (2008). On the Procompsognathus postcranium (Late Triassic, Germany). Geobios 41, 779–786.
- KNOLL, F. & BATTAIL, B. (2001). New ornithischian remains from the Upper Elliot Formation (Lower Jurassic) of Lesotho and stratigraphical distribution of southern African fabrosaurids. *Geobios* 34, 415–421.
- KNOLL, F., PADIAN, K. & DE RICQLÉS, A. (2009). Ontogenetic change and adult body size of the early ornithischian dinosaur Lesothosaurus diagnosticus: Implications for basal ornithischian taxonomy. Gondwana Research doi: 10.1016/j.gr.2009.03.010.
- KOZUR, H.W. & WEEMS, R. (2007). Upper Triassic conchostracan biostratigraphy of the continental rift basins of Eastern North America: it's importance for correlating Newark supergroup events with the Germanic basin and the international geologic time scale. In *The Global Triassic* (eds. S. G. Lucas and J. A. Spielmann). *New Mexico Museum of Natural History & Science Bulletin* 41, 137–188.
- KREBS, B. (1974). Die Archosaurier. Naturwissenschaften 61, 17–24.
 KRIWET, J., RAUHUT, O. W. M. & GLOY, U. (1997). Microvertebrate remains (Pisces, Archosauria) from the Middle Jurassic (Bathonian) of southern France. Neues Jahrbuch für Geologie und Paläontologie Abhandlungen 206, 1–28.
- KUTTY, T. S., CHATTERJEE, S., GALTON, P. M. & UPCHURCH, P. (2007). Basal sauropodomorphs (Dinosauria: Saurischia) from the Lower Jurassic of India: their anatomy and relationships. *Journal of Paleontology* 81, 1218–1240.
- KUTTY, T. S. & SENGUPTA, D. P. (1989). The Late Triassic Formations of the Pranhita-Godavary Valley and their vertebrate faunal succession a reappraisal. *Indian Journal of Earth Sciences* 16, 189–206.
- LANGER, M. C. (2002). Is Saturnalia tupiniquim really a sauropodomorph? Resumenes del I Congreso Lationoamericano de Paleontologia de Vertebrados, pp. 38–39 Santiago de Chile, Chile.

- LANGER, M. C. (2003). The sacral and pelvic anatomy of the stem-sauropodomorph Saturnalia tupiniquim (Late Triassic, Brazil). Paleobios 23(2): 1–40.
- LANGER, M. C. (2004). Basal Saurischia. In *The Dinosauria*, second edition (eds. D. B. Weishampel, P. Dodson and H. Osmólska), pp. 25–46 University of California Press, Berkley.
- LANGER, M. C. (2005a). Studies on continental Late Triassic tetrapod biochronology. I. The type locality of Saturnalia tupiniqium and the faunal succession in south Brazil. Journal of South American Earth Sciences 19, 205–218.
- LANGER, M.C. (2005b). Studies on continental Late Triassic tetrapod biochronology. II. The Ischigualastian and a Carnian global correlation. *Journal of South American Earth Sciences* 19, 219–239.
- LANGER, M. C., ABDALA, F., RICHTER, M. & BENTON, M. J. (1999). A sauropodomorph dinosaur from the Upper Triassic (Carnian) of souther Brazil. Comptes Rendus de l'Academie des Sciences IIA 329, 511–517.
- Langer, M. C. & Benton, M. J. (2006). Early dinosaurs: a phylogenetic study. *Journal of Systematic Palaeontology* **4**, 309–358.
- LANGER, M.C., BITTENCOURT, J.S. & SCHULTZ, C.L. (2007a).
 The inclusivity and phylogenetic position of *Guaibasaurus candelariensis*: a basal dinosaur from the Late Triassic of Brazil.
 Journal of Vertebrate Paleontology 27(3, suppl.), 103A–104A.
- LANGER, M. C., FRANÇA, M. A. G., & GABRIEL, S. (2007b). The pectoral girdle and forelimb anatomy of the stem-sauropodomorph Saturnalia tupiniquim (Late Triassic, Brazil). In Evolution and palaeobiology of early sauropodomorph dinosaurs (eds. P. M. Barrett and D. J. Batten). Special Papers in Palaeontology 77, 113–137.
- Langer, M. C., Ribeiro, A. M., Schultz, C. L., and Ferigolo, J. (2007c). The continental tetrapod—bearing Triassic of South Brazil. In *The Global Triassic* (eds. S. G. Lucas and J. A. Spielmann). *New Mexico Museum of Natural History & Science Bulletin* 41 201–218.
- LEAL, L. A., AZEVEDO, S. A. K., KELLNER, A. W. A. & DA ROSA, A. A. S. (2004). A new early dinosaur (Sauropodomorpha) from the Caturrita Formation (Late Triassic), Parana Basin, Brazil. Zootaxa 690, 1–24.
- LeTourneau, P. M. & Olsen, P. E. (eds.) (2003). The Great Rift Valleys of Pangea in Eastern North America, vol. 1-2. Columbia University Press. New York.
- LLOYD, G.T., DAVIS, K.E., PISANI, D., TARVER, J.E., RUTA, R., SAKAMOTO, M., HONE, D.W.E., JENNINGS, R. & BENTON, M.J. (2008). Dinosaurs and the Cretaceous Terrestrial Revolution. *Proceedings of the Royal Society of London B* 275, 2483–2490.
- LOCKLEY, M. & MEYER, C. (2000). Dinosaur tracks and other fossil footprints of Europe. Columbia University Press, New York.
- LOCKLEY, M.G., LUCAS, S.G., HUNT, A.P. & GASTON, R. (2004). Ichnofaunas from the Triassic-Jurassic boundary sequences of the Gateway area, Western Colorado: implications for faunal composition and correlations with other areas. *Ichnos* 11, 89–102.
- LONG, J. & MOLNAR, R. E. (1998). A new Jurassic theropod dinosaur from Western Australia. Records of the Western Australian Museum 19, 121–129.
- LONG, R. A. & MURRY, P. A. (1995). Late Triassic (Carnian and Norian) tetrapods from the Southwestern United States. New Mexico Museum of Natural History & Science Bulletin 4, 1–254.

- LUCAS, S. G. (1998). Global Triassic tetrapod biostratigraphy and biochronology. *Palaeogeography*, *Palaeoclimatolology*, *Palaeoecology* 143, 347–384.
- LUCAS, S. G. (2007). Tetrapod footprint biostratigraphy and biochronology. *Ichnos* 14, 5–38.
- Lucas, S. G. & Hancox, P. J. (2001). Tetrapod-based correlation of the nonmarine Upper Triassic of southern Africa. *Albertiana* 25, 5–9.
- LUCAS, S. G. & LUO, Z. (1993). Adelobasileus from the Upper Triassic of West Texas: the oldest mammal. Journal of Vertebrate Paleontology 13, 309–334.
- Lucas, S. G. & Tanner, L. H. (2005). Late Triassic extinction events. *Albertiana* **31**, 31–40.
- MAIDMENT, S. C. R. & Wei, G. (2006). A review of the Late Jurassic stegosaurs (Dinosauria, Stegosauria) from the People's Republic of China. *Geological Magazine* **143**, 621–634.
- MARSH, O. C. (1878). Principal characters of American Jurassic dinosaurs I. American Journal of Science 16, 411–416.
- MARSH, O. C. (1881). Principal characters of American Jurassic dinosaurs V. American Journal of Science 16, 411–416.
- MARSH, O. C. (1882). Classification of the Dinosauria. American Journal of Sciences 23, 81–86.
- MARSH, O. C. (1894). The typical Ornithopoda of the American Jurassic. American Journal of Sciences 48, 85–90.
- MARSICANO, C. A. (1999). Chigutisaurid amphibians from the upper Triassic of Argentina and their phylogenetic relationships. *Palaeontology* **42**, 1–21.
- MARSICANO, C. A., DOMNANOVICH, N. S. & MANCUSO, A. C. (2007). Dinosaur origins: evidence from the footprint record. *Historical Biology* 19, 83–91.
- MARTILL, D. M., BATTEN, D. J. & LOYDELL, D. K. (2000). A new specimen of the thyreophoran dinosaur cf. *Scelidosaurus* with soft tissue preservation. *Palaeontology* **43**, 549–559.
- MARTÍNEZ, R. N. (2009). Adeopapposaurus mognai, gen. et sp. nov. (Dinosauria: Sauropodomorpha), with comments on adaptations of basal Sauropodomorpha. Journal of Vertebrate Paleontology 29, 142–164.
- Martinez, R. N. & Alcober, O. A. (2007). Um nuevo herrerasaurido (Dinosauria, Saurischia) de la Formación Ischigualasto (Triásico Superior, Carniano). *Ameghiniana* **44**(4, suppl.), 28R–29R.
- Martinez, R. N. & Alcober, O. A. (2009). A basal sauropodomorph (Dinosauria: Saurischia) from the Ischigualasto Formation (Triassic, Carnian) and the early evolution of Sauropodomorpha. *PLoS ONE* **4**, 1–12.
- Martinez, R. N., May, C. L. & Forster, C. (1996). A new carnivorous cynodont from the Ischigualasto Formation (Late Triassic) with comments on eucynodont phylogeny. *Journal of Vertebrate Paleontology* **16**, 271–284.
- Martinez, R. N., Sereno, P. C. & Alcober, O. A. (2008). A new basal theropod from the Ischigualasto Formation of San Juan province, Argentina. In: *Libro de Resúmenes, III Congreso Latinoamericano de Paleontologia de Vertebrados* (eds. J. O. Calvo, R. J. Valieri, J. D. Porfiri and D. dos Santos), p. 153. Universidade Nacional del Comahue, Neuquen, Argentina.
- Maryańska, T. (1977). Ankylosauridae (Dinosauria) from Mongolia. *Palaeontologia Polonica* 37, 85–151.
- Maryańska, T. & Osmólska, H. (1985). On ornithischian phylogeny. *Acta Palaeontologica Polonica* **30**, 137–150.

- MARZOLI, A., RENNE, P. R., PICCIRILLO, E. M., ERNESTO, M., BELLIENI, G. & DE MIN, A. (1999). Extensive 200-million-yearold continental flood basalts of the central Atlantic Magmatic province. Science 284, 616–618.
- MATTHEW, W. D. & BROWN, B. (1922). The family Deinodontidae, with notice of a new genus from the Cretaceous of Alberta. *Bulletin of the American Museum of Natural History* **46**, 367–385.
- MAYR, G., Stefan Peters, D., Plodowski, G. & Vogel, O. (2002). Bristle-like integumentary structures at the tail of the horned dinosaur *Psittacosaurus*. *Naturwissenschaften* **89**, 361–365.
- McElwain, J. C., Beerling, D. J. & Woodward, F. I. (1999).
 Fossil plants and global warming at the Triassic-Jurassic boundary. Science 285, 1386–1390.
- MELCHOR, R. N. & DE VALAIS, S. (2006). A review of Triassic tetrapod track assemblages from Agentina. *Palaeontology* **49**, 355–379.
- MEYER, H. von (1837). Mitteilung an Prof. Bronn (*Plateosaurus engelhardti*). Neues Jarhbuch für Mineralogie, Geognoise, Geologie und Petrefakten-Kunde **1837**, 1–317.
- MILNER, A. R. (1993). Amphibian-grade Tetrapoda. In *The Fossil Record 2* (ed. M. J. Benton), pp. 663–677 Chapman and Hall, London.
- Monbaron, M., Russell, D. A. & Taquet, P. (1999). Atlasaurus imelakei n. g., n. sp., a brachiosaurid-like sauropod from the Middle Jurassic of Morocco. Comptes Rendus de l'Academie des Sciences de Paris IIA 329, 519–526.
- Moody, J. M. (1997). Theropod teeth from the Jurassic of Venezuela. *Boletín de la Sociedad Venezolana de Geólogos* **22**(2): 37–42.
- MORATALLA, J. J. & POWELL, J. E. (1994). Dinosaur nesting patterns. In *Dinosaur eggs and babies* (eds. K. Carpenter, K. F. Hirsch, and J. R. Horner), pp. 37–46 Cambridge University Press, New York.
- MOSER, M. (2003). *Plateosaurus engelhardti* Meyer, 1837 (Dinosauria: Sauropodomorpha) aus dem Feuerletten (Mittelkeuper; Obertrias) von Bavaria. *Zitteliana* **24**, 3–186.
- Munter, R. C. & Clark, J. M. (2006). Theropod dinosaurs from the Early Jurassic of Huizachal Canyon, Mexico. In *Amniote* paleobiology: perspectives on the evolution of mammals, birds, and reptiles (eds. M. T. Carrano, T. J. Gaudin, R. W. Blob and J. R. Wible), pp. 53–75 University of Chicago Press, Chicago.
- MURRY, P.A. & LONG, R.A. (1989). Geology and paleontology of the Chinle Formation, Petrified Forest National Park and vicinity, Arizona and a discussion of vertebrate fossils of the southwestern Upper Triassic. In *Dawn of the Age of Dinosaurs in the American Southwest* (eds. S. G. Lucas and A. P. Hunt), pp. 29–64 New Mexico Museum of Natural History, Albuquerque.
- Muttoni, G., Kent, D. V., Di Stefano, P., Gullo, M., Nicora, A., Tait, J. & Lowrie, W. (2001). Magnetostratigraphy and biostratigraphy of the Carnian/Norian boundary interval from the Pizzo Mondello section (Sicani Mountains, Sicily). *Palaeogeography, Palaeoclimatology, Palaeoecology* **166**, 383–399.
- MUTTONI, G., KENT, D.V., OLSEN, P.E., DI STEFANO, P., LOWRIE, W., BERNASCONI, S.M. & HERNANDEZ, F.M. (2004). Tethyan magnetostratigraphy from Pizzo Mondello (Sicily) and correlation to the Late Triassic Newark astrochronological polarity time scale. Geological Society of America Bulletin 116, 1043–1058.

- NATH, T. T., YADAGIRI, P. & MOITRA, A. K. (2002). First record of armoured dinosaur from the Lower Jurassic Kota Formation, Pranhita-Godavari Valley, Andrah Pradesh. *Journal of the Geological Society of India* **59**, 575–577.
- NESBITT, S. J. (2003). *Arizonasaurus* and its implications for archosaur divergence. *Proceedings of the Royal Society of London B* **270**(suppl.), S234—S237.
- NESBITT, S. J. (2007). The anatomy of Effigia okeeffeae (Archosauria, Suchia), theropod-like convergence, and the distribution of related taxa. Bulletin of the American Museum of Natural History 302, 1–84.
- Nesbitt, S.J., Turner, A.H., Erickson, G.M., & Norell, M.A. (2006). Prey choice and cannibalistic behaviour in the theropod *Coelophysis. Biology Letters* 2, 611–614.
- Nesbitt, S. J. & Chatterjee, S. (2008). Late Triassic dinosauriforms from the Post Quarry and surrounding areas, west Texas, U.S.A. Neues Jahrbuch für Geologie und Paläontologie Abhandlungen 249, 143–156.
- NESBITT, S. J., IRMIS, R. B. & PARKER, W. G. (2007). A critical reevaluation of the Late Triassic dinosaur taxa of North America. *Journal of Systematic Palaeontology* 5, 209–243.
- NESBITT, S. J., IRMIS, R. B., PARKER, W. G., SMITH, N. D., TURNER, A. H. & ROWE, T. (2009). Hindlimb osteology and distribution of basal dinosauromorphs from the Late Triassic of North America. *Journal of Vertebrate Palaeontology* 29, 498–516.
- NOPCSA, F. (1915). Die Dinosaurier der siebenbürgischen Landesteile Ungarns. Mitteilung des Jahrbuches der Königliche Ungarische. Geologische Reichsanstalt 23, 1–26.
- NOPCSA, F. (1923). Die Familien der Reptilien. Fortschritte der Geologie und Paleontologie 2, 1–210.
- Nopcsa, F. (1928). The genera of reptiles. *Palaeobiologica* 1, 163–188.
- NORMAN, D. B. (1984). A systematic reappraisal of the reptile order Ornithischia. In *Third Symposium on Mesozoic Terrestrial Ecosystems, Short Papers* (eds. W.-E. Reif and F. Westphal), pp. 157–162 Attempto Verlag, Tübingen, Germany.
- NORMAN, D. B. (1990). Problematic Theropoda: "Coelurosaurs". In *The Dinosauria* (eds. D. B. Weishampel, P. Dodson and H. Osmólska), pp. 280–305 University of California Press, Berkley.
- NORMAN, D. B. (2001). *Scelidosaurus*, the earliest complete dinosaur. In *The Armored Dinosaurs* (ed. K. Carpenter), pp 3–24. Indiana University Press, Bloomington.
- NORMAN, D. B. & BARRETT, P. M. (2002). Ornithischian dinosaurs from the Lower Cretaceous (Berriasian) of England. In *Life and Environments in Purbeck Times* (eds. A. Milner and D. J. Batten). *Special Papers in Palaeontology* **68**, 161–189.
- NORMAN, D. B., WITMER, L. M. & WEISHAMPEL, D. B. (2004a).
 Basal Ornithischia. *The Dinosauria*, second edition (eds. D. B. Weishampel, P. Dodson and H. Osmólska), pp. 325–334 University of California Press, Berkley.
- NORMAN, D. B., WITMER, L. M. & WEISHAMPEL, D. B. (2004b). Basal Ornithopoda. *The Dinosauria*, second edition (eds. D. B. Weishampel, P. Dodson and H. Osmólska), pp. 393–412 University of California Press, Berkley.
- NORMAN, D. B., WITMER, L. M. & WEISHAMPEL, D. B. (2004c).

 Basal Thyreophora. *The Dinosauria, second edition* (eds. D. B. Weishampel, P. Dodson and H. Osmólska), pp. 335–342

 University of California Press, Berkley.

- NORMAN, D. B., BUTLER, R. J. & MAIDMENT, S. C. R. (2007). Reconsidering the status and affinities of the ornithischian dinosaur *Tatisaurus oehleri* Simmons, 1965. *Zoological Journal of the Linnean Society* **150**, 865–874.
- Novas, F. E. (1986). Un probable terópodo (Saurischia) de la Formación Ischigualasto (Triásico superior), San Juan, Argentina. In *IV Congreso Argentino de Paleontología y Estratigrafía*. 2: 1–6 Mendoza, Argentina.
- Novas, F. E. (1989). The tibia and tarsus in Herrerasauridae (Dinosauria, *incertae sedis*) and the origin and evolution of the dinosaurian tarsus. *Journal of Paleontology* **63**, 677–690.
- Novas, F. E. (1992a). La evolución de los dinosaurios carnívoros. In *Los dinosaurios y su entorno biotico* (eds. J. L. Sanz and A. Buscalioni), pp. 125–163 Actas II Curso dePaleontologíca en Cuenca. Ayuntamiento deCuenca, Spain.
- Novas, F. E. (1992b). Phylogenetic relationships of the basal dinosaurs, the Herrerasauridae. *Palaeontology* 35, 51–62.
- Novas, F. E. (1993). New information on the systematics and postcranial skeleton of *Herrerasaurus ischigualastensis* (Theropoda: Herrerasauridae) from the Ischigualasto Formation (Upper Tri-assic) of Argentina. *Journal of Vertebrate Paleontology* 13, 400–423.
- Novas, F. E. (1996). Dinosaur monophyly. Journal of Vertebrate Paleontology 16, 723–741.
- Novas, F. E. (1997a). Herrerasauridae. In *Encyclopedia of Dinosaurs* (eds. P. J. Currie and K. Padian), pp. 303–311 Academic Press, San Diego.
- Novas, F. E. (1997b). South American Dinosaurs. In *Encyclope-dia of Dinosaurs* (eds. P. J. Currie and K. Padian), pp. 678–689 Academic Press, San Diego.
- Novas, F. E. & Ezcurra, M. D. (2005). The evolutionary radiation of Triassic dinosauriforms. *Ameghiniana* 42, 36–37R.
- Novas, F. E., Chatterjee, S., Haro, J. A. & Kutty, T. S. (2006). New primitive dinosaurs for the Late Triassic of India. *Ameghiniana* 43, 48R.
- Ochev, V.G. & Shishkin, M. A. (1989). On the principles of global correlation of the continental Triassic on the tetrapods. *Acta Palaeontologica Polonica* **34**, 149–173.
- OGG, J. G. (2004). Status of division of the International Geological Time Scale. *Lethaia* 37, 183–199.
- Ogg, J.G., Ogg, G., & Gradstein, F. M. (2008). The Concise Geologic Time scale. Cambridge University Press, Cambridge.
- OLSEN, P. E & GALTON, P. M. (1984). A review of the reptile and amphibian assemblages from the Stormberg Group of southern Africa with special emphasis on the footprints and the age of the Stormberg. *Palaeontologia Africana* 25, 87–110.
- OLSEN, P. E., KENT, D. V., SUES, H.-D., KOEBERL, C., HUBER, H., MONTANARI, A., RAINFORTH, E. C., FOWELL, S. J., SZAJNA, M. J. & HARTLINE, B. W. (2002). Ascent of dinosaurs linked to an iridium anomaly at the Triassic-Jurassic boundary. *Science* 296, 1305–1307.
- OLSEN, P. E., SCHLISCHE, R.W. & GORE, P. J. W. (1989). Field Guide to the Tectonics, stratigraphy, sedimentology, and paleontology of the Newark Supergroup, eastern North America. International Geological Congress, Guidebooks for Field Trips.
- OLSEN, P.E., SHUBIN, N.H. & ANDERS, M.H. (1987). New Early Jurassic tetrapod assemblages constrain Triassic-Jurassic tetrapod extinctionevent. *Science* 237, 1025–1029.
- OLSEN, P.E. & SUES, H.-D. (1986). Correlation of continental Late Triassicand Early Jurassic sediments, and patterns of the Triassic-Jurassic tetrapod transition. In *The beginning of the age of*

- dinosaurs (ed. K. Padian), pp. 321–351 Cambridge University Press, Cambridge.
- Olshevsky, G. (2000). An annotated checklist of dinosaur species by continent. *Mesozoic Meanderings* 3, 1–157.
- Olshevsky, G. (2007). The dinosaur genera list. http://www.polychora.com/dinolist.html
- OSTROM, J. H. (1978). The osteology of *Compsognathus longipes* Wagner. *Zitteliana* **4**, 73–118.
- OWEN, R. (1842). Report on British fossil reptiles. Part II. Reports of the British Association for the Advancement of Science 11, 60–204.
- Owen, R. (1861). A monograph of the fossil Reptilla of the Lias Formations. I *Scelidosaurus harisonii*. *Palaeontographical Society Monographs* 13, 1–14.
- OWEN, R. (1863). A monograph of the fossil Reptilia of the Liassic formations. Part II. Scelidosaurus harrisonii. Palaeontographical Society Monographs 14, 1–26.
- Padian, K. (1986). On the type material of *Coelophysis* Cope (Saurischia: Theropoda) and a new specimen from the Petrified Forest of Arizona (Late Triassic: Chinle Formation). In *The beginning of the age of dinosaurs* (ed. K. Padian), pp. 45–60 Cambridge University Press, Cambridge.
- PADIAN, K. (1989). Presence of the dinosaur Scelidosaurus indicates Jurassic age for the Kayenta Formation (Glen Canyon Group, northern Arizona). Geology 17, 438–441.
- PADIAN, K. (1997a). Dinosauria: Definition. In *Encyclopedia of Dinosaurs* (eds. P. J. Currie and K. Padian), pp. 175–179 Academic Press, San Diego.
- PADIAN, K. (1997b). Pectoral girdle. In *Encyclopedia of Dinosaurs* (eds. P. J. Currie and K. Padian), pp. 530–536 Academic Press, San Diego.
- PADIAN, K. (1997c). Quadrupedality. In *Encyclopedia of Dinosaurs* (eds. P. J. Currie and K. Padian), pp. 619–626 Academic Press, San Diego.
- PADIAN, K. (1997d). Saurischia. In Encyclopedia of Dinosaurs (eds. P. J. Currie and K. Padian), pp. 647–653 Academic Press, San Diego.
- PADIAN, K. & MAY, C. L. (1993). The earliest dinosaurs. New Mexico Museum of Natural History & Science Bulletin 3, 379–381.
- Padian, K., Hutchinson, J. R. & Holtz, T. R. (1999). Phylogenetic definitions and nomenclature of the major taxonomic categories of the carnivorous Dinosauria (Theropoda). *Journal of Vertebrate Paleontology* **19**, 69–80.
- Parker, W. G., Irmis, R. B., Nesbitt, S. J., Martz, J. W. & Browne, L. S. (2005). The Late Triassic pseudosuchian *Revueltosaurus callenderi* and its implications for the diversity of early ornithischian dinosaurs. *Proceedings of the Royal Society of London B* **272**, 963–969.
- Parrish, J. M. (1986). Locomotor adaptations in the hindlimb and pelvis of the Thecodontia. *Hunteria* 1, 1–36.
- PARRISH, J. M. (1997). Archosauria. In Encyclopedia of Dinosaurs (eds. P. J. Currie and K. Padian), pp. 20–24 Academic Press, San Diego.
- PARRISH, J. T. (1993). Climate of the supercontinent Pangea. Journal of Geology 101, 215–233.
- PAUL, G. S. (1984). The segnosaurian dinosaurs: relics of the prosauropod-ornithischian transition? *Journal of Vertebrate Pale-ontology* 4, 507–515.
- PAUL, G. S. (1988). Predatory Dinosaurs of the World: A Complete Illustrated Guide. Simon and Schuster, New York.

- PAUL, G. S. (2002). Dinosaurs of the air. The Johns Hopkins University Press, Baltimore.
- PENG, G. (1997). Fabrosauridae. In Encyclopedia of Dinosaurs (eds. P. J. Currie and K. Padian), pp. 237–240 Academic Press, San Diego.
- Peng, G., Ye, Y., Yuhui, G., Shu, C. & Jiang, S. (2005). [Jurassic dinosaur faunas in Zigong]. Zigong Dinosaur Museum, Zigong. (in Chinese)
- PETERS, D. (2000). A reexamination of four prolacertiforms with implications for pterosaur phylogenesis. Rivista Italiana di Paleontologia e Stratigrafia 106, 293–336.
- PLUMPTRE, A. J. (1996). Modelling the impact of large herbivores on the food supply of mountain gorillas and implications for management. *Biological Conservation* 75, 147–155.
- POL, D. (2004). Phylogenetic relationshps of basal Sauropodomorpha. Ph.D thesis, Columbia University, New York, USA 303 pp.
- Pol, D. & Garrido, A. C. (2007). Um nuevo dinosaurio sauropodomorfo basal de la Formación L\u00e4s Leoneras (Jur\u00e1sico Inferior), Chubut, Argentina. Ameghiniana 44(4, suppl.), 64R.
- POL, D. & POWELL, J. E. (2005). Anatomy and phylogenetic relationships of Mussaurus patagonicus (Dinosauria, Sauropodomorpha) from the Late Triassic of Patagonia. In Boletim de Resumos do II Congresso Latino-americano de Paleontologia de Vertebrados (eds. A. W. A. Kellner, D. D. R. Henriques & T. Rodrigues), pp. 208–209 Museu Nacional, Rio de Janeiro, Série Livros 12.
- Pol, D. & Powell, J. E. (2007a). New information on Lessem-saurus sauropoides (Dinosauria: Sauropodomorpha) from the Upper Triassic of Argentina. In Evolution and palaeobiology of early sauropodomorph dinosaurs (eds. P. M. Barrett and D. J. Batten). Special Papers in Palaeontology 77, 223–243.
- POL, D. & POWELL, J. E. (2007b). Skull anatomy of Mussaurus patagonicus (Dinosauria: Sauropodomorpha) from the Late Triassic of Patagonia. Historical Biology 19, 125–144.
- POPPER, K. (1959). The Logic of Scientific Discovery. Hutchinson, London.
- PRICE, L.I. (1946). Sobre um novo pseudossúquio do Triássico Supeiror do Rio Grande do Sul. Boletim da Divisão de Geologia e Mineralogia 120, 1–38.
- Prochnow, S. J., Nordta, L. C., Atchleya, S. C., Hudecc, M. R. (2006). Multi-proxy paleosol evidence for Middle and Late Triassic climate trends in eastern Utah. *Palaeogeography*, *Palaeoclimatology*, *Palaeoecology* **232**, 53–72.
- Raath, M. (1969). A new coelurosaurian dinosaur from the Forest Sandstone of Rhodesia. *Amoldia* 4, 1–25.
- RAATH, M. (1980). The theropod dinosaur *Syntarsus* (Saurischia: Podokesauridae) discovered in South Africa. *South African Journal of Science* **76**, 375–376.
- RAATH, M. (1996). Earliest evidence of dinosaurs from central Gondwana. *Memoirs of the Queensland Museum* **39**, 703–709.
- RAATH, M. A., KITCHING, J. W., SHONE, R. W. & ROSSOUW, G. J. (1990). Dinosaur tracks in Triassic Molteno sediments: the earliest evidence of dinosaurs in South Africa. *Palaeontologia Africana* 27, 89–95.
- RAINFORTH, E. C. (2002). The pangean ichnites *Otozum* and *Pseudotetrasauropus*: an example of relationships among and between tetrapod ichnotaxa skeletal taxa. *Journal of Vertebrate Paleontology* **26**(3, suppl.), 98A.
- RAINFORTH, E. C. (2003). Revision and re-evaluation of the Early Jurassic dinosaur ichnogenus *Otozoum. Palaeontology* **46**, 803–838.

- RAUHUT, O. W. M. (2003). The interrelationships and evolution of basal theropod dinosaurs. *Special Papers in Palaeontology* **69**, 1–213.
- RAUHUT, O. W. M. (2005a). Osteology and relationships of a new theropod dinosaur from the Middle Jurassic of Patagonia. *Palaeontology* **48**, 87–110.
- RAUHUT, O. (2005b). Saurischian diversity and radiations in the early Mesozoic. In *Boletim de Resumos do II Congresso Latino-americano de Paleontologia de Vertebrados* (eds. A. W. A. Kellner, D. D. R. Henriques & T. Rodrigues), p. 216. Museu Nacional, Rio de Janeiro, Série Livros 12.
- Rauhut, O. W. M. & Hungerbühler, A. (2000). A review of European Triassic theropods. *Gaia* 15, 75–88.
- RAUHUT, O. W. M. & LOPEZ-ARBARELLO, A. (2008). Archosaur evolution during the Jurassic: a southern perspective. *Revista de la Asociación Geológica Argentina* **63**, 557–585.
- RAUP, D. M. & Sepkoski Jr., J.J. (1982). Mass extinction in the marine fossil record. Science 215, 1501–1503.
- RAY, S. & CHINSAMY, A. (2002). A theropod tooth from the Late Triassic of southern Africa. *Journal of Bioscience* **27**, 295–298.
- REGAL, P. (1975). The evolutionary origin of feathers. *Quarterly Review of Biology* 50, 35–66.
- REGAL, P. (1985). Common Sense and reconstructions of the biology of fossils: Archaeopteryx and feathers. In The beginnings of birds (eds. M. K. Hecht, J. H. Ostrom, G. Viohl, & P. Wellnhofer), pp. 67–74 Freunde des Jura-Museums, Eichstätt.
- REIG, O. A. (1961). Acerca de la posición sistemática de la familia Raiusuchidae y del género (Reptilia, Thecodontia). Revista del Museo Municipal de Ciencias Naturales y Tradicional de La Plata 1(3), 73–113.
- Reig, O. A. (1963). La presencia de dinosaurios saurisquios en los "Estratos de Ischigualasto" (Mesotriásico Superior) de las provincias de San Juan y La Rioja (Republica Argentina). Ameghiniana 3, 3–20.
- Reig, O. A. (1970). The Proterosuchia and the early evolution of the archosaurs, an essay about the origin of a major taxon. *Bulletin of the Museum of Comparative Zoology* **139**, 229–292.
- Reisz, R. R., Scott, D., Sues, H-D., Evans, D. C. & Raath, M. A. (2005). Embryos of an Early Jurassic prosauropod dinosaur and their evolutionary significance. *Science* **309**, 761–764.
- REMANE, J., CITA, M. B., DECOURT, J., BOUYSSE, P., REPETTO, F.L. & FAURE-MURET, A. (2000). International stratigraphic chart. In *Palaeobiology II* (eds. D.E.G. Briggs and P. R. Crowther). Blackwell Science, London.
- REMES, K. & RAUHUT, O. (2005). The oldest Indian dinosaur Alwalkeria maleriensis Chaterjee revised: a chimera including remains of a basal saurischian. In Boletim de Resumos do II Congresso Latino-americano de Paleontologia de Vertebrados (eds. A. W. A. Kellner, D. D. R. Henriques & T. Rodrigues), p. 218. Museu Nacional, Rio de Janeiro, Série Livros 12.
- ROGERS, R., ARCUCCI, A.B., ABDALA, F., SERENO, P. C., FORSTER, C. A. & MAY, C. L. (2001). Paleoenvironment and taphonomy of the Chañares Formation tetrapod assemblage (Middle Triassic), northwestern Argentina: spectacular preservation in volcanogenic concretions. *Palaios* 16, 461–481.
- ROGERS, R. R., SWISHER III, C. C., SERENO, P. C., FORSTER, C. A. & MONETTA, A. M. (1993). The Ischigualasto tetrapod assemblage (Late Triassic) and ⁴⁰Ar/³⁹Ar calibration of dinosaur origins. *Science* 260, 794–797.
- ROMER, A. S. (1956). Osteology of the Reptiles. University of Chicago Press, Chicago.

- ROMER, A. S. (1960). Vertebrate-bearing continental Triassic strata in Mendoza region, Argentina. Bulletin of the Geological Society of America 71, 1279–1293.
- ROMER, A. S. (1962). La evolución explosiva de los Rhynchosaurios del Triasico. *Revista del Museo Argentino de Ciencias Naturales, Ciencias Zoologicas* **8**(1), 1–14.
- ROMER, A. S. (1966). Vertebrate Paleontology. University of Chicago Press, Chicago. p. 468.
- ROMER, A.S. (1971). The Chañares (Argentina) Triassic reptile fauna. XI. Two but new incompletely known long-limbed Pseudosuchians. *Breviora* 378, 1–10.
- ROMER, A. S. (1972a). The Chañares (Argentina) Triassic reptile fauna. XIV. *Lewisuchus admixtus* a further thecodont from the Chamares Bed. *Breviora* **390**, 1–13.
- ROMER, A. S. (1972b). The Chañares (Argentina) Triassic reptile fauna. XV. Further remains of the thecodonts *Lagerpeton* and *Lagosuchus. Breviora* 390, 1–7.
- ROSENBAUM, J. N. & PADIAN, K. (2000). New material of the basal thyreophoran *Scutellosaurus lawleri* from the Kayenta Formation (Lower Jurassic) of Arizona. *PaleoBios* **20**(1), 13–23.
- Ross, C.A., BAUD, A. & MANNING, M. (1994). Project Pangea time scale. In Pangea: Paleoclimate, Tectonics, and Sedimentation during Accretion, Zenith, and Breakup of a Supercontinent (ed. G. D. Klein). Geological Society of America Special Papers 288.
- Rowe, T. (1989). A new species of the theropod dinosaur Syntarsus from the Early Jurassic Kayenta Formation of Arizona. Journal of Vertebrate Paleontology 9, 125–136.
- ROWE, T. & GAUTHIER, J. A. (1990). Ceratosauria. *The Dinosauria* (eds. D. B. Weishampel, P. Dodson and H. Osmólska), pp. 151–168 University of California Press, Berkley.
- Ruiz-Omeñaca, J. I., Suberbiola, X. P. & Galton, P.M. (2005). *Callovosaurus leedsi*, the earliest dryosaurid dinosaur (Ornithischia: Euornithopoda) from the Middle Jurassic of England. In *Horns and Beaks: Ceratopsian and ornithopod dinosaurs* (ed. K. Carpenter), pp. 3–16 Indiana University Press, Bloomington.
- RUSSELL, D.E., RIVAS, O. O., BATTAIL, B. & RUSSELL, D.A. (1992). Découverte de vertébrés fossils dans la Formation de La Quinta, Jurassique du Vénézuela Occidental. Comptes Rendus de l'Académie des Sciences IIA 314, 1247–1252.
- Salgado, L., Coria, R. A. & Calvo, J. O. (1997). Evolution of titanosaurid sauropods. I. Phylogenetic analysis based on the postcranial evidence. *Ameghiniana* **34**, 3–32.
- SANTA LUCA, A. P. (1980). The postcranial skeleton of *Heterodon-tosaurus tucki* (Reptilia, Ornithischia) from the Stormberg of South Africa. *Annals of South African Museum* 79, 159–211.
- Santa Luca, A. P. (1984). Postcranial remains of Fabrosauridae (Reptilia: Ornithischia) from the Stormberg of South Africa. *Palaeontologia Africana* **25**, 151–180.
- SCHÄFER, P. & FOIS, E. (1987). Systematics and evolution of Triassic Bryozoa. Geologica et Palaeontologica 21, 173–225.
- SCHOENE, B., CROWLEY, J. L., CONDON, D. J., SCHMITZ, M. D. & BOWRING, S. A. (2006). Reassessing the uranium decay constants for geochronology using ID-TIMS U Pb data. *Geochimica et Cosmochimica Acta* 70, 426–445.
- SCHWARTZ, H. L. & GILLETTE, D. D. (1994). Geology and taphonomy of the *Coelophysis* quarry, Upper Triassic Chinle Formation, Ghost Ranch, New Mexico. *Journal of Paleontology* 68, 1118–1130.
 SCOTESE, C. R. (2002). *Paleomap Project*. http://www.scotese.com.

- SEEBACHER, F. (2001). A new method to calculate allometric lengthmass relationships of dinosaurs. *Journal of Vertebrate Paleontology* 21, 51–60
- SEELEY, H. G. (1888). On the classification of the fossil animals commonly named Dinosauria. Proceedings of the Royal Society of London 43, 165–171.
- Sengupta, D. P. (2003). Triassic temnospondyls of the Pranhita-Godavari Basin, India. *Journal of Asian Earth Sciences* **21**, 655–662.
- SENTER, P. (2005). Phylogenetic taxonomy and the names of the major archosaurian (Rreptilia) clades. *PaleoBios* 25, 1–7.
- SEPKOSKI Jr., J. J. (1982). Mass extinctions in the Phanerozoic oceans: a review. In Geological Implications of Impacts of Large Asteroids and Comets on the Earth (eds. L. T. Silver and P. H. Schultz). The Geological Society of America Special Paper 190, 283–289.
- Sepkoski Jr., J.J. (1990). The taxonomic structure of periodic extinction. In *Global Catastrophes in Earth History* (eds. L. Sharpton and P. D. Ward). The Geological Society of America Special Paper 247 33–44.
- SERENO, P. C. (1984). The phylogeny of the Ornithischia: a reappraisal. In *Third Symposium on Mesozoic Terrestrial Ecosystems, Short Papers* (eds. W.-E. Reif and F. Westphal), pp. 219–226 Attempto Verlag, Tübingen, Germany.
- SERENO, P. C. (1986). Phylogeny of the bird-hipped dinosaurs. National Geographic Research 2, 234–256.
- SERENO, P. C. (1989). Prosauropod monophyly and basal sauropodomorph phylogeny. Journal of Vertebrate Paleontology 9(3, suppl.), 38.
- SERENO, P. C. (1991a). Basal archosaurs: phylogenetic relationships and functional implications. Memoir of the Society of Vertebrate Paleontology 2, 1–53.
- SERENO P. C. (1991b). Lesothosaurus, "fabrosaurids," and the early evolution of Ornithischia. Journal of Vertebrate Paleontology 11, 168–197.
- Sereno, P. C. (1993). The pectoral girdle and forelimb of the basal theropod *Herrerasaurus ischigualastensis*. *Journal of Vertebrate Paleontology* **13**, 425–450.
- SERENO, P. C. (1997). The origin and evolution of dinosaurs. *Annual Review of Earth & Planetary Sciences* **25**, 435–489.
- Sereno, P. C. (1998). A rationale for phylogenetic definitions, with application to the higher-level taxonomy of Dinosauria. *Neues Jahrbuch für Geologie und Paläontologie Abhandlungen* **210**, 41–83.
- SERENO, P. C. (1999). The evolution of dinosaurs. Science 284, 2137–2147.
- Sereno, P. C. (2005). TaxonSearch: Database for Suprageneric Taxa & Phylogenetic Definitions. http://www.taxonsearch.org/
- Sereno, P.C. (2007a). Basal Sauropodormorpha: historical and recent phylogenetic hypothesis, with comments on *Ammosaurus major* (Marsh, 1889). In *Evolution and palaeobiology of early sauropodomorph dinosaurs* (eds. P. M. Barrett and D. J. Batten). *Special Papers in Palaeontology* 77, 261–289.
- SERENO, P.C. (2007b). The phylogenetic relationships of early dinosaurs: a comparative report. *Historical Biology* 19, 145–155.
- SERENO, P. C. & ARCUCCI, A. B. (1993). Dinosaurian precursors from the Middle Triassic of Argentina: *Lagerpeton chanarensis*. *Journal of Vertebrate Paleontology* **13**, 385–399.
- SERENO, P. C. & ARCUCCI, A. B. (1994). Dinosaurian precursors from the Middle Triassic of Argentina: *Marasuchus lilloensis*, gen. nov. *Journal of Vertebrate Paleontology* 14, 53–73.

- SERENO, P. C., FORSTER, C. A., ROGERS, R. R. & MONETTA, A. M. (1993). Primitive dinosaur skeleton from Argentina and the early evolution of the Dinosauria. *Nature* 361, 64–66.
- SERENO, P. C. & NOVAS, F. E. (1992). The complete skull and skeleton of an early dinosaur. Science 258, 1137–1140.
- SERENO, P. C. & NOVAS, F. E. (1993). The skull and neck of the basal theropod *Herrerasaurus ischigualastensis*. *Journal of Vertebrate Paleontology* 13, 451–476.
- SERENO, P. C. & WILD, R. (1992). Procompsognathus: theropod, "the-codont" or both? Journal of Vertebrate Paleontology 12, 435–458.
- SERENO, P. C., WILSON, J. A. & CONRAD, J. L. (2004). New dinosaurs link southern landmasses in the Mid-Cretaceous. Proceedings of the Royal Society of London B 271, 1325–1330.
- SHIPMAN, T.C. (2004). Links between sediment accumulation rates and the development of alluvial architecture: *Triassic Ischigualasto Formation*, *northwestern Argentina*. Unpublished Ph.D. Thesis. University of Arizona, Tucson-AZ. 243 p.
- Shubin, N. H. & Sues, H.-D. (1991). Biogeography of Early Mesozoic continental tetrapods: patterns and implications. *Paleobiology* 17, 214–230.
- SILL, W. D. (1967). Proterochampsa barrionuevoi and the early evolution of the Crocodilia. Bulletin of the Museum of Comparative Zoology 35, 414–456.
- SIMMS, M.J. & RUFFELL, A.H. (1990). Climatic and biotic change in the Late Triassic. Journal of the Geological Society of London 147, 321–327.
- SIMMS, M. J., RUFFEL, A. H. & JOHNSON, A. L. A. (1994). Biotic and climatic changes in the Carnian of Europe and adjacent areas. In *In the shadow of the dinosaurs, early Mesozoic tetrapods* (eds. N. C. Fraser and H.-D. Sues), pp. 352–365 Cambridge University Press, Cambridge.
- SMITH, A. B. (1988). Echinoid evolution from the Triassic to early Liassic. Cahiers de l'Université Catholique de Lyon Séries des Sciences 3, 79–117.
- SMITH, N. D. & POL, D. (2007). Anatomy of a basal sauropodomorph dinosaur from the Early Jurassic Hanson Formation of Antarctica. Acta Palaeontologica Polonica 52, 657–674.
- SMITH, N. D., MAKOVICKY, P. J., HAMMER, W. R. & CURRIE, P. J. (2007). Osteology of *Cryolophosaurus ellioti* (Dinosauria: Theropoda) from the Early Jurassic of Antarctica and implications for early theropod evolution. *Zoological Journal of the Linnean Society* **151**, 377–421.
- Sobral, G. & Langer, M. (2008). A supertree approach to prolacertiform phylogeny. *Journal of Vertebrate Paleontology* **26**(3, suppl.), 145A.
- Spencer, P. S. & Benton, M. J. (2000). Procolophonids from the Permo-Triassic of Russia. In *The age of dinosaurs in Russia and Mongolia* (eds. M. J. Benton, M. A. Shishkin, D. M. Unwin and E. N. Kurochkin), pp. 160–176 Cambridge University Press, Cambridge.
- Spielmann, J. A., Lucas, S. G., Rinehart, L. F., Hunt, A. P., Heckert, A. B. & Sullivan, R. M. (2007). Oldest records of the Late Triassic theropod dinosaur *Coelophysis bauri*. In *The Global Triassic* (eds. S. G. Lucas and J. A. Spielmann). *New Mexico Museum of Natural History & Science Bulletin* 41, 384–401.
- STANLEY, G. D. (2006). Photosymbiosis and the evolution of modern coral reefs. *Science* **312**, 857–858.
- STEEL, R. (1970). Saurischia. In Handbuch der Paläoherpetologie, Teil 14 (ed. O. Kuhn), pp. 1–88 Fischer-Verlag, Stuttgart.

- STIPANICIC, P.N. & MARSICANO, C.A. (2002). Lexico estratigrafico de la Argentina: Triasico, vol. 3. Asociación Geologica Argentina, Buenos Aires.
- STORRS, G. W. (1994). Fossil vertebrate faunas of the British Rhaetian (Latest Triassic). In Vertebrate Palaeobiology (eds. M. J. Benton and D. B. Norman). Zological Journal of the Linnean Society 112, 217–259.
- SUES, H-D. (1990). Staurikosaurus and Herrerasauridae. In The Dinosauria (eds. D. B. Weishampel, P. Dodson and H. Osmólska), pp. 143–147 University of California Press, Berkley.
- SUES, H.-D., REISZ, R. R., HINIC, S. & RAATH, M. A. (2004). On the skull of *Massospondylus carinatus* Owen, 1854 (Dinosauria: Sauropodomorpha) from the Elliot and Clarens formations (Lower Jurassic) of South Africa. *Annals of Carnegie Museum* 73, 239–257.
- Sullivan, R. M. & Lucas, S. G. (1999). Eucoelophysis baldwini, a new theropod dinosaur from the Upper Triassic of New Mexico, and the status of the original types of Coelophysis. Journal of Vertebrate Paleontology 19, 81–90.
- Tanner, L. H., Lucas, S. G. & Chapman, M. G. (2004). Assessing the record and causes of Late Triassic extinctions. *Earth-Science Reviews* **65**, 103–139.
- TAYLOR, M. (2007). Phylogenetic definitions in the pre-PhyloCode era; implications for naming clades under the PhyloCode. *Paleo-Bios* 27, 1–6.
- THULBORN, R. A. (1970). The skull of *Fabrosaurus australis*, a Triassic ornithischian dinosaur. *Palaeontology* **13**, 414–432.
- THULBORN, R. A. (1971). Origins and evolution of ornithischian dinosaurs. *Nature* 234, 75–78.
- THULBORN, R. A. (1972). The post-cranial skeleton of the Triassic ornithischian dinosaur *Fabrosaurus australis*. *Palaeontology* **15**, 29–60.
- THULBORN, R. A. (1974). A new heterodontosaurid dinosaur (Reptilia: Ornithischia) from the Upper Triassic Red Beds of Lesotho. *Zoological Journal of the Linnean Society* 55, 151–175.
- Thulborn, R. A. (1975). Dinosaur polyphyly and the classification of archosaurs and birds. *Australian Journal of Zoology* **23**, 249–270.
- Thulborn, R. A. (1984). The avian relationships of *Archaeopteryx*, and the origin of birds. *Zoological Journal of the Linnean Society* **82**, 119–158.
- THULBORN, R. A. (2000). Australia's earliest theropods: footprint evidence in the Ipswich coal measures (Upper Triassic) of Queensland. *Gaia* **15**, 301–311.
- THULBORN, T. (2006). On the tracks of the earliest dinosaurs: implications for the hypothesis of dinosaurian monophyly. *Alcheringa* **30**, 271–311.
- THULBORN, T. & TURNER, S. (2003). The last dicynodont: an Australian Cretaceous relict. *Proceedings of the Royal Society of London B* **270**, 985–993.
- Torrens, H. (1992). When did the dinosaur get its name? *New Scientist* **4**, 40–44.
- Tucker, M.E. & Benton, M.J. (1982). Triassic environments, climates and reptile evolution. *Palaeogeography*, *Palaeoclimatology*, *Palaeoecology* **40**, 361–379.
- Tykoski R. (2005). Osteology, ontogeny, and relationships of the coelophysoid theropods. PhD thesis, The University of Texas, Austin, USA 553 pp.

- Тукоsкі, R.S. & Rowe, T. (2004). Ceratosauria. In *The Dinosauria*, second edition (eds. D. B. Weishampel, P. Dodson and H. Osmólska), pp. 47–70 University of California Press, Berkley.
- UNWIN, D.M. (1998). Feathers, filaments and theropod dinosaurs.
 Nature 391, 119–120.
- UPCHURCH, P. (1997a). Prosauropoda. In *Encyclopedia of Dinosaurs* (eds. P. J. Currie and K. Padian), pp. 599–607 Academic Press, San Diego.
- UPCHURCH, P. (1997b). Sauropodomorpha. In Encyclopedia of Dinosaurs (eds. P. J. Currie and K. Padian), pp. 658–660 Academic Press, San Diego.
- UPCHURCH, P., BARRETT, P.M. & GALTON, P.M. (2007). A phylogenetic analysis of basal sauropodomorph relationships: implications for the origin of sauropod dinosaurs. In *Evolution and palaeobiology of early sauropodomorph dinosaurs* (eds. P. M. Barrett and D. J. Batten). Special Papers in Palaeontology 77 57–90.
- VAN HEERDEN, J. (1978). Herrerasaurus and the origin of the sauropod dinosaurs. South African Journal of Science 74, 187–189.
- VEEVERS, J. J. (2005). Updated Gondwana (Permian-Cretaceous) earth history of Australia. Gondwana Research 9, 231–260.
- VICKARYOUS, M. K. & RYAN, M. J. (1997). Ornamentation. In Encyclopedia of Dinosaurs (eds. P. J. Currie and K. Padian), pp. 448–493 Academic Press, San Diego.
- VICKERS-RICH, P., RICH, T. H., MCNAMARA, G. C. & MIL-NER, A. (1999). Is Agrosaurus macgillivrayi Australia's oldest dinosaur? Records of the Western Australian Museum 57(suppl.), 191–200.
- WALKER, A. D. (1961). Triassic reptiles from the Elgin area: Stagonolepis, Dasygnathus and their allies. Philosophical Transactions of the Royal Society of London B 244, 103–204.
- Walker, A. D. (1964). Triassic reptiles from the Elgin area: *Ornithosuchus* and the origin of carnosaurs. *Philosophical Transactions of the Royal Society of London B* **248**, 53–134.
- WANG, S. C. & DODSON, P. (2006). Estimating the diversity of dinosaur. Proceedings of the National Academy of Sciences of the United States of America 103, 13601–13605.
- WARD, P. D. (2006). Out of Thin Air: Dinosaurs, Birds, and Earth's Ancient Atmosphere. Joseph Henry Press, Washington, DC.
- WEISHAMPEL, D. B. (1984). Interactions between Mesozoic plants and vertebrates fructifications and seed predation. *Neues Jarhbuch für Geologie und Paläontologie Abhandlung* **167**, 224–240.
- WEISHAMPEL, D. B. (2004). Ornithischia. In *The Dinosauria*, second edition (eds. D. B. Weishampel, P. Dodson and H. Osmólska), pp. 323–324 University of California Press, Berkley.
- WEISHAMPEL, D. B., BARRETT, P. M., CORIA, R. A., LE LOEUFF, J., Xu, X., Zhao, X., Sahni, A., Gomani, E. M. P., Noto, C. R. (2004). Dinosaur distribution. In *The Dinosauria*, second edition (eds. D. B. Weishampel, P. Dodson and H. Osmólska), pp. 517–606 University of California Press, Berkley.
- WEISHAMPEL, D. B. & WEISHAMPEL, J. B. (1983). Annotated localities of ornithopod dinosaurs: Implications to Mesozoic paleobiogeography. *Mosasaur* 1, 43–87.
- WEISHAMPEL, D. B. & WESTPHAL, F. (1986). Die Plateosaurier von Trossingen. Ausstellungs Katalog der Universitat Tübingen 19, 1–27.
- WEISHAMPEL, D. B. & WITMER, L. M. (1990). Lesothosaurus, Pisanosaurus, and Technosaurus. In The Dinosauria (eds. D. B. Weishampel, P. Dodson and H. Osmólska), pp. 416–425 University of California Press, Berkley.

- WELLES, S.P. (1984). Dilophosaurus wetherilli (Dinosauria, Theropoda): osteology and comparisons. Palaeontographica Abteilung A 185, 85–180.
- WHITE, M. E. (1990). The Flowering of Gondwana. Princeton University Press, Princeton.
- WILD, R. (1978). Ein Sauropoden-Rest (Reptilia, Saurischia) aus dem Posidonienschiefer (Lias, Toarcium) von Holzmaden. Stuttgarter Beiträge zur Naturkunde B 41, 1–15.
- WILSON, J. A. (2005). Integrating ichnofossil and body fossil records to estimate locomotor posture and spatiotemporal distribution of early sauropod dinosaurs: a stratocladistic approach. *Paleobiology* 31, 400–423.
- WILSON, J. A. & SERENO, P. C. (1998). Early evolution and higherlevel phylogeny of sauropod dinosaurs. Society of Vertebrate Paleontology, Memoir 5, 1–68.
- WILSON, J. A., SERENO, P. C., SRIVASTAVA, S., BHATT, D. K., KHOSLA, A. & SAHNI, A. (2003). A new abelisaurid (Dinosauria, Theropoda) from the Lameta Formation (Cretaceous, Maastrichtian) of India. Contributions of the Museum of Palaeontology of the University of Michigan 31, 1–42.
- WITMER, L.M. (2009). Dinosaurs: Fuzzy origins for feathers. *Nature* 458, 293–295.
- WU, P., HOU, Plikus, M., HUGHES, M., SCEHNET, J., SUK-SAWEANG, S., WIDELITZ, R.B., JIANG, T.-X. & CHUONG, C.-M. (2004). Evo-Devo of amniote integuments and appendages. *International Journal of Developmental Biology* 48, 249–270.
- Xu, X., Zhao, X. & Clark, J. M. (2001). A new therizinosaur from the Lower Jurassic Lower Lufeng Formation of Yunnan, China. *Journal of Vertebrate Paleontology* 21, 477–483.
- Xu, X., Forster, C. A., Clark, J.M. & Mo, J. (2006). A basal ceratopsian with transitional features from the Late Jurassic of northwestern China. *Proceedings of the Royal Society B* **273**, 2135–2140.
- Xu, X., Clark, J. M., Mo, J., Choiniere, J., Forster, C. A., Erickson, G. M., Hone, D. W. E., Sullivan, C., Eberth, D. A., Nesbitt, S., Zhao, Q., Hernandez, R., Jia, C-k., Han, Fl., & Guo, Y. (2009). A Jurassic ceratosaur from China helps clarify avian digital homologies *Nature* 459, 940–944.
- Yadagiri, P. (2001). The osteology of *Kotasaurus yamanpalliensis*, a sauropod dinosaur from the early Jurassic Kota Formation of India. *Journal of Vertebrate Paleontology* **21**, 242–252.
- YATES, A.M. (2003a). A definite prosauropod dinosaur from the Lower Elliot Formation (Norian: Upper Triassic) of South Africa. *Palaeontologia Africana* 39, 63–68.
- YATES, A. M. (2003b). A new species of the primitive dinosaur, *Thecodontosaurus* (Saurischia: Sauropodomorpha), and its implications for the systematics of early dinosaurs. *Journal of Systematic Palaeontology* 1, 1–42.
- YATES, A. M. (2003c). The species taxonomy of the sauropodomorph dinosaurs from the Löwenstein Formation (Norian, Late Triassic) of Germany. *Palaeontology* 46, 317–337.
- Yates, A. M. (2004). *Anchisaurus polyzelus* (Hitchcock): The smallest known sauropod dinosaur and the evolution of gigantism amongst sauropodomorph dinosaurs. *Postilla* **230**, 1–58.
- YATES, A. M. (2005). A new theropod dinosaur from the Early Jurassic of South Africa and its implication for the early evolution of theropods. *Palaeontologia Africana* 41, 105–122.
- YATES, A. M. (2007a). Solving a dinosaurian puzzle: the identity of Aliwalia rex Galton. Historical Biology 19, 93–123.

- YATES, A. M. (2007b). The first complete skull of the Triassic dinosaur *Melanorosaurus* Haughton (Sauropodomorpha: Anchisauria). Special Papers in Palaeontology 77, 9–55.
- YATES, A. M. (2008). A second specimen of *Blikanasaurus* (Dinosauria: Sauropoda) and the biostratigraphy of the lower Elliot Formation. *Palaeontologia Africana* 43, 39–43.
- Yates, A. M. & Kitching, J. W. (2003). The earliest known sauropod dinosaur and the first steps towards sauropod locomotion. *Proceedings of the Royal Society of London B* **270**, 1753–1758.
- You, H., Xu, X. & Wang, X.-L. (2003). A new genus of Psitta-cosauridae (Dinosauria:Ornithopoda) and the origin and early evolution of marginocephalian dinosaurs. *Acta Geologica Sinica* 77, 15–20.
- Young, C.-C. (1942). *Yunnanosaurus huangi* Young (gen. et sp. nov.), a new Prosauropoda from the Red Beds at Lufeng, Yunnan. *Bulletin of the Geological Society of China* **22**, 63–104.

- Young, C.-C. (1951). The Lufeng saurischian fauna in China. *Palaeontologia Sinica C* **13**, 1–96.
- ZERFASS, H., LAVINA, E.L., SCHULTZ, C.L., GARCIA, A.G.V., FACCINI, U.F. & CHEMALE Jr., F. (2003). Sequence stratigraphy of continental Triassic strata of southernmost Brazil: a contribution to Southwestern Gondwana palaeogeography and palaeoclimate. *Sedimentary Geology* **161**, 85–180.
- ZERFASS, H., CHEMALE Jr., F., SCHULTZ, C.L. & LAVINA, E.L. (2004). Tectonics and sedimentation in Southern South America during Triassic. Sedimentary Geology 166, 265–292.
- ZHANG Y. & YANG Z. (1994). A new complete osteology of Prosauropoda in Lufeng Basin, Yunnan, China: Jingshanosaurus. Yunnan Publishing House of Science and Technology, Kunming.
- Zhao X.-J. & Xu X. (1998). The oldest coelurosaurian. *Nature* **394**, 234–235.
- ZHENG, X.-T., YOU, H.-L., XU, X. & DONG, Z.-M. (2009). An Early Cretaceous heterodontosaurid dinosaur with filamentous integumentary structures. *Nature* **458**, 333–336.